

SCHOOL PERFORMANCE FACT SHEET

CALENDAR YEARS 2020 & 2021
Dental Assisting - Certificate - (36 Weeks)

On-time Completion Rates (Graduation Rates)

Calendar Year	Number of Students Who Began the Program	Students Available for Graduation	Number of On- Time Graduates	On-Time Completion Rate
2020	59	59	8	14%
2021	79	79	41	52%

Student's Initials: _	Date:			
Initial only after vou	u have had sufficient	time to read and	understand	the information.

Students Completing Within 150% of Published Program Length

Calendar Year	Number of Students Who Began the Program	Students Available for Graduation	150% Graduates	150% Completion Rate
2020	59	59	33	56%
2021	79	79	49	62%

Student's Initials	s: Date:		
Initial only after	you have had sufficient ti	ime to read and understand the infor	mation.



Job Placement Rates

Calendar Year	Number of Students Who Began the Program	Number of Graduates	Graduates Available for Employment	Graduates Employed in the Field	Placement Rate % Employed in the Field
2020	59	39	37	25	68%
2021	79	51	50	39	78%

You may obtain from the institution a list of the employment positions determined to be in the field for which a student received education and training. Please refer to college catalog or program brochure. The number of 2021 Graduate(s) Employed in Field in includes 1 Graduate(s) that began their employment with that employer more than six months prior to their graduation date. In each case the graduate attested a material benefit as a result of the completion of the program.

Gainfully Employed Categories

Part-time vs. Full-Time Employment

Calendar Year	Graduate Employed in the Field 20-29 Hours Per Week	Graduates Employed in the Field at Least 30 Hours Per Week	Total Graduates Employed in the Field
2020	3	22	25
2021	3	36	39

Single Position vs. Concurrent Aggregated Position

Calendar Year	Graduate Employed in the Field in a Single Position	Graduates Employed in the Field in Concurrent Aggregated Positions	Total Graduates Employed in the Field
2020	25	0	25
2021	37	2	39



Self-Employed/Freelance Positions

Calendar Year	Graduates Employed who are Self-Employed or Working Freelance	Total Graduates Employed in the Field
2020	0	25
2021	0	39

Institutional Employment

Calendar Year	Graduates Employed in the Field who are Employed by the Institution, an Employer Owned by the Institution, or an Employer who Shares Ownership with the Institution	Total Graduates Employed in the Field
2020	0	25
2021	0	39

Student's Initials	: Date:			
Initial only after y	ou have had sufficien	t time to read and	d understand	the information.

License Examination Passage Rates

Calendar Year	Number of Graduates Taking Exam	Number Who Passed First Available Exam	Number who Failed First Available Exam	Passage Rate
2020	N/A	N/A	N/A	N/A
2021	N/A	N/A	N/A	N/A

Licensure examination passage data is not available from the state agency administering the examination. We are unable to collect data from 51 graduates.

Student's	Initials	: Date:	
Initial only	after y	ou have had suf	ficient time to read and understand the information.

Salary and Wage Information

Annual Salary and Wages Reported for graduates employed in the field

Calendar Year	2020	2021
Graduates Available for Employment	37	50
Graduates Employed in Field	25	39
\$10,001 - \$15,000	0	0
\$15,001 - \$20,000	0	0
\$20,001 - \$25,000	0	0
\$25,001 - \$30,000	1	0
\$30,001 - \$35,000	3	0
\$35,001 - \$40,000	1	1
\$40,001 - \$45,000	1	1
\$45,001 - \$50,000	0	0
\$50,001 - \$55,000	0	0
\$55,001 - \$60,000	0	0
\$60,001 - \$65,000	0	0
\$65,001 - \$70,000	0	0
\$70,001 - \$75,000	0	0
\$75,001 or More	0	0
Salary Not Reported	19	37

A list of sources used to substantiate salary disclosures is available from the school. To obtain this list, please ask an institutional representative.

Student's	Initials	:: Date:	
Initial only	after y	ou have had suff	ficient time to read and understand the information.



Cost of Educational Program

Total Charges for the program for students completing on time in 2020: \$20,402 Total charges may be higher for students that do not complete on time. Total Charges for the program for students completing on time in 2021: \$20,831 Total charges may be higher for students that do not complete on time.

Student's Initials	: Date:	
Initial only after y	ou have had suf	ficient time to read and understand the information.



Student's Initials: _____ Date: ____

Website: www.sjvc.edu

Federal Student Loan Debt

Calendar Year	Most recent three year cohort default rate, as reported by the United States Department of Education. 1	The percentage of enrolled students in 2021 and 2020 receiving federal student loans to pay for this program.		The average amount of federal student loan debt of 2021 and 2020 graduates who took out federal student loans at this institution.
2020	12.9%	67%	82%	\$16,931
2021	3.3%	48%	82%	\$15,827

⁽CDR). It shows the percentage of this school's students who were more than 270 days (9 months) behind on their federal student loans within three years of when the first payment was due. This is the most recent CDR reported by the U.S. Department of Education.

Initial only after you have had s	ufficient time to read and u	inderstand the information.
This fact sheet is filed with the Bu information you may have relating passage rates, this fact sheet con	g to completion rates, placem	ent rates, starting salaries, or license exam
the institution may be directed to	the Bureau for Private Postse	nat have not been satisfactorily answered by econdary Education at 1747 N. Market Blvd telephone number (888) 370-7589 or by fa
, ,		his School Performance Fact Sheet. The with a school official prior to signing an
Student Name - Print		
Student Signature		Date
School Official		Date
CC IOS DA CERT	Page 6 of 9	Effective: 11/30/202



Definitions

- "Number of Students Who Began the Program" means the number of students who began a program who were scheduled to complete the program within 100% of the published program length within the reporting calendar year and excludes all students who cancelled during the cancellation period.
- "Students Available for Graduation" is the number of students who began the program minus the number of students who have died, been incarcerated, or been called to active military duty.
- "Number of On-time Graduates" is the number of students who completed the program within 100% of the published program length within the reporting calendar year.
- "On-time Completion Rate" is the number of on-time graduates divided by the number of students available for graduation.
- "150% Graduates" is the number of students who completed the program within 150% of the program length (includes on-time graduates).
- "150% Completion Rate" is the number of students who completed the program in the reported calendar year within 150% of the published program length, including on-time graduates, divided by the number of students available for graduation.
- "Graduates Available for Employment" means the number of graduates minus the number of graduates unavailable for employment.
- "Graduates Unavailable for Employment" means the graduates who, after graduation, die, become incarcerated, are called to active military duty, are international students that leave the United States or do not have a visa allowing employment in the United States, or are continuing their education in an accredited or bureau-approved postsecondary institution.
- "Graduates Employed in the Field" means graduates who beginning within six months after a student completes the applicable educational program are gainfully employed, whose employment has been reported, and for whom the institution has documented verification of employment. For occupations for which the state requires passing an examination, the six months period begins after the announcement of the examination results for the first examination available after a student completes an applicable educational program.
- "Placement Rate Employed in the Field" is calculated by dividing the number of graduates gainfully employed in the field by the number of graduates available for employment.
- "Number of Graduates Taking Exam" is the number of graduates who took the first available exam
 in the reported calendar year.
- "First Available Exam Date" is the date for the first available exam after a student completed a program.
- "Passage Rate" is calculated by dividing the number of graduates who passed the exam by the number of graduates who took the reported licensing exam.
- "Number Who Passed First Available Exam" is the number of graduates who took and passed the first available licensing exam after completing the program.
- "Salary" is as reported by graduate or graduate's employer.



• "No Salary Information Reported" is the number of graduates for whom, after making reasonable attempts, the school was not able to obtain salary information.

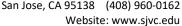


STUDENT'S RIGHT TO CANCEL

Students have the right to cancel the enrollment agreement and obtain a refund of charges paid through attendance at the first class session, or the seventh day after enrollment, whichever is later. If the student has received federal student financial aid funds, the student is entitled to a refund of monies not paid from federal student financial aid program funds.

Cancellation requests must be addressed to the Registrar and presented to Enrollment Services. The notice need not take a particular form but must be signed and dated, show that the applicant no longer wishes to enroll and include the student's contact information (name, address, phone number, email address). Cancellation requests may be hand delivered or submitted by U.S. Mail, email, or fax. If submitted by U.S. Mail, the cancellation is effective on the date postmarked.

Student Name - Print	
Student Signature	Date
School Official	





SCHOOL PERFORMANCE FACT SHEET

CALENDAR YEARS 2020 & 2021

Dental Assisting (Science Emphasis) - Associate of Science - (100 Weeks)

On-time Completion Rates (Graduation Rates)

Calendar Year	Number of Students Who Began the Program	Students Available for Graduation	Number of On- Time Graduates	On-Time Completion Rate
2020	53	53	42	79%
2021	51	51	26	51%

Student's Initials:	Date: _		_	
Initial only after yo	u have had suffic	cient time to read	and understand	the information.

Students Completing Within 150% of Published Program Length

Calendar Year	Number of Students Who Began the Program	Students Available for Graduation	150% Graduates	150% Completion Rate
2018	49	49	39	80%
2019	57	57	40	70%
2020	53	53	45	85%
2021	51	51	32	63%

Student's Initials:	: Date:			
Initial only after y	ou have had sufficient	time to read and	understand th	ne information.



Job Placement Rates

Calendar Year	Number of Students Who Began the Program	Number of Graduates	Graduates Available for Employment	Graduates Employed in the Field	Placement Rate % Employed in the Field
2020	53	46	30	18	60%
2021	51	29	22	20	91%

You may obtain from the institution a list of the employment positions determined to be in the field for which a student received education and training. Please refer to college catalog or program brochure. The number of 2021 Graduate(s) Employed in Field in includes 18 Graduate(s) that began their employment with that employer more than six months prior to their graduation date. The number of 2020 Graduate(s) Employed in Field in includes 14 Graduate(s) that began their employment with that employer more than six months prior to their graduation date. In each case the graduate attested a material benefit as a result of the completion of the program.

Gainfully Employed Categories

Part-time vs. Full-Time Employment

Calendar Year	Graduate Employed in the Field 20-29 Hours Per Week	Graduates Employed in the Field at Least 30 Hours Per Week	Total Graduates Employed in the Field
2020	0	18	18
2021	1	19	20

Single Position vs. Concurrent Aggregated Position

Calendar Year	Graduate Employed in the Field in a Single Position	Graduates Employed in the Field in Concurrent Aggregated Positions	Total Graduates Employed in the Field
2020	18	0	18
2021	20	0	20



Self-Employed/Freelance Positions

Calendar Year	Graduates Employed who are Self-Employed or Working Freelance	Total Graduates Employed in the Field
2020	0	18
2021	0	20

Institutional Employment

Calendar Year	Graduates Employed in the Field who are Employed by the Institution, an Employer Owned by the Institution, or an Employer who Shares Ownership with the Institution	Total Graduates Employed in the Field
2020	0	18
2021	0	20

Student's Initials	: Date:			
Initial only after y	ou have had sufficien	t time to read an	d understand	the information.

License Examination Passage Rates

Calendar Year	Number of Graduates Taking Exam	Number Who Passed First Available Exam	Number who Failed First Available Exam	Passage Rate
2020	N/A	N/A	N/A	N/A
2021	N/A	N/A	N/A	N/A

Licensure examination passage data is not available from the state agency administering the examination. We are unable to collect data from 29 graduates.

Student's	Initials	: Date:	
Initial only	after y	ou have had suf	ficient time to read and understand the information.

Salary and Wage Information

Annual Salary and Wages Reported for graduates employed in the field

Calendar Year	2020	2021
Graduates Available for Employment	30	22
Graduates Employed in Field	18	20
\$10,001 - \$15,000	0	0
\$15,001 - \$20,000	0	0
\$20,001 - \$25,000	0	0
\$25,001 - \$30,000	0	0
\$30,001 - \$35,000	0	0
\$35,001 - \$40,000	1	0
\$40,001 - \$45,000	0	1
\$45,001 - \$50,000	0	0
\$50,001 - \$55,000	1	0
\$55,001 - \$60,000	0	0
\$60,001 - \$65,000	0	0
\$65,001 - \$70,000	0	0
\$70,001 - \$75,000	0	0
\$75,001 or More	0	0
Salary Not Reported	16	19

A list of sources used to substantiate salary disclosures is available from the school. To obtain this list, please ask an institutional representative.

Student's Initials:	Date:	
Initial only after you	have had sufficient f	time to read and understand the information.



Cost of Educational Program

Student's Initials: Initial only after you hav	Date:ve had sufficient time to read and understand the information.	
0 , 0	•	
0 1	ther for students that do not complete on time.	
Total Charges for the prod	gram for students completing on time in 2021: \$25,513	
Total charges may be high	ther for students that do not complete on time.	
Total Charges for the prog	gram for students completing on time in 2020: \$45,644	



Federal Student Loan Debt

Calendar Year	Most recent three year cohort default rate, as reported by the United States Department of Education. 1	The percentage of enrolled students in 2021 and 2020 receiving federal student loans to pay for this program.		The average amount of federal student loan debt of 2021 and 2020 graduates who took out federal student loans at this institution.			
2020	12.9%	73%	87%	\$16,931			
2021	3.3%	74%	86%	\$15,827			
			¹ The percentage of students who defaulted on their federal student loans is called the Cohort Default Rate (CDR). It shows the percentage of this school's students who were more than 270 days (9 months) behind on their federal student loans within three years of when the first payment was due. This is the most				

recent CDR reported by the U.S. Department of Education.

Student's Initials: Date:	
Initial only after you have had sufficient time to read and	d understand the information.
This fact sheet is filed with the Bureau for Private Postsecon information you may have relating to completion rates, place passage rates, this fact sheet contains the information as call	ement rates, starting salaries, or license exam
Any questions a student may have regarding this fact sheet the institution may be directed to the Bureau for Private Pos Suite 225, Sacramento, CA 95834, www.bppe.ca.gov, toll-fre (916) 263-1897.	stsecondary Education at 1747 N. Market Blvd
My signature below certifies that I have read and understand School Performance Fact Sheet was reviewed and discusse enrollment agreement.	
Student Name - Print	-
Student Signature	Date
School Official	 Date
	Effective: 11/30/202



Definitions

- "Number of Students Who Began the Program" means the number of students who began a program
 who were scheduled to complete the program within 100% of the published program length within
 the reporting calendar year and excludes all students who cancelled during the cancellation period.
- "Students Available for Graduation" is the number of students who began the program minus the number of students who have died, been incarcerated, or been called to active military duty.
- "Number of On-time Graduates" is the number of students who completed the program within 100% of the published program length within the reporting calendar year.
- "On-time Completion Rate" is the number of on-time graduates divided by the number of students available for graduation.
- "150% Graduates" is the number of students who completed the program within 150% of the program length (includes on-time graduates).
- "150% Completion Rate" is the number of students who completed the program in the reported calendar year within 150% of the published program length, including on-time graduates, divided by the number of students available for graduation.
- "Graduates Available for Employment" means the number of graduates minus the number of graduates unavailable for employment.
- "Graduates Unavailable for Employment" means the graduates who, after graduation, die, become incarcerated, are called to active military duty, are international students that leave the United States or do not have a visa allowing employment in the United States, or are continuing their education in an accredited or bureau-approved postsecondary institution.
- "Graduates Employed in the Field" means graduates who beginning within six months after a student completes the applicable educational program are gainfully employed, whose employment has been reported, and for whom the institution has documented verification of employment. For occupations for which the state requires passing an examination, the six months period begins after the announcement of the examination results for the first examination available after a student completes an applicable educational program.
- "Placement Rate Employed in the Field" is calculated by dividing the number of graduates gainfully employed in the field by the number of graduates available for employment.
- "Number of Graduates Taking Exam" is the number of graduates who took the first available exam
 in the reported calendar year.
- "First Available Exam Date" is the date for the first available exam after a student completed a program.
- "Passage Rate" is calculated by dividing the number of graduates who passed the exam by the number of graduates who took the reported licensing exam.
- "Number Who Passed First Available Exam" is the number of graduates who took and passed the first available licensing exam after completing the program.
- "Salary" is as reported by graduate or graduate's employer.



• "No Salary Information Reported" is the number of graduates for whom, after making reasonable attempts, the school was not able to obtain salary information.



STUDENT'S RIGHT TO CANCEL

Students have the right to cancel the enrollment agreement and obtain a refund of charges paid through attendance at the first class session, or the seventh day after enrollment, whichever is later. If the student has received federal student financial aid funds, the student is entitled to a refund of monies not paid from federal student financial aid program funds.

Cancellation requests must be addressed to the Registrar and presented to Enrollment Services. The notice need not take a particular form but must be signed and dated, show that the applicant no longer wishes to enroll and include the student's contact information (name, address, phone number, email address). Cancellation requests may be hand delivered or submitted by U.S. Mail, email, or fax. If submitted by U.S. Mail, the cancellation is effective on the date postmarked.

Student Name - Print	
Student Signature	Date
School Official	



SCHOOL PERFORMANCE FACT SHEET

CALENDAR YEARS 2020 & 2021

Dental Hygiene - Associate of Science - (64 Weeks)

On-time Completion Rates (Graduation Rates)

Calendar Year	Number of Students Who Began the Program	Students Available for Graduation	Number of On- Time Graduates	On-Time Completion Rate
2020	30	30	0	0%
2021	60	60	0	0%

Student's Initials:	Date: _			
Initial only after vo	u have had suff	icient time to rea	ad and understand	d the information.

Students Completing Within 150% of Published Program Length

Calendar Year	Number of Students Who Began the Program	Students Available for Graduation	150% Graduates	150% Completion Rate
2018	29	29	28	97%
2019	61	61	53	87%
2020	30	30	29	97%
2021	60	60	53	88%

Student's Initials: _	Date:			
Initial only after you	ı have had sufficient t	ime to read and	understand th	ne information.

Job Placement Rates

Calendar Year	Number of Students Who Began the Program	Number of Graduates	Graduates Available for Employment	Graduates Employed in the Field	Placement Rate % Employed in the Field
2020	30	29	29	15	52%
2021	60	28	26	11	42%

You may obtain from the institution a list of the employment positions determined to be in the field for which a student received education and training. Please refer to college catalog or program brochure.

Gainfully Employed Categories

Part-time vs. Full-Time Employment

Calendar Year	Graduate Employed in the Field 20-29 Hours Per Week	Graduates Employed in the Field at Least 30 Hours Per Week	Total Graduates Employed in the Field
2020	6	9	15
2021	6	5	11

Single Position vs. Concurrent Aggregated Position

Calendar Year	Graduate Employed in the Field in a Single Position	Graduates Employed in the Field in Concurrent Aggregated Positions	Total Graduates Employed in the Field
2020	12	3	15
2021	8	3	11



Self-Employed/Freelance Positions

Calendar Year	Graduates Employed who are Self-Employed or Working Freelance	Total Graduates Employed in the Field
2020	0	15
2021	0	11

Institutional Employment

Calendar Year	Graduates Employed in the Field who are Employed by the Institution, an Employer Owned by the Institution, or an Employer who Shares Ownership with the Institution	Total Graduates Employed in the Field
2020	0	15
2021	0	11

Student's Initials	: Date:			
Initial only after y	ou have had sufficien	t time to read an	d understand	the information.

License Examination Passage Rates

Calendar Year	Number of Graduates Taking Exam	Number Who Passed First Available Exam	Number who Failed First Available Exam	Passage Rate
2020	28	23	5	92%
2021	28	15	13	54%

Student's Initia	IS: L)ate:			
Initial only after	r you have had	d sufficient time to	o read and u	inderstand th	e information.



Salary and Wage Information

Annual Salary and Wages Reported for graduates employed in the field

Calendar Year	2020	2021
Graduates Available for Employment	29	26
Graduates Employed in Field	15	11
\$10,001 - \$15,000	0	0
\$15,001 - \$20,000	0	0
\$20,001 - \$25,000	0	0
\$25,001 - \$30,000	0	0
\$30,001 - \$35,000	0	0
\$35,001 - \$40,000	0	0
\$40,001 - \$45,000	0	0
\$45,001 - \$50,000	0	0
\$50,001 - \$55,000	0	0
\$55,001 - \$60,000	0	0
\$60,001 - \$65,000	0	1
\$65,001 - \$70,000	0	1
\$70,001 - \$75,000	0	0
\$75,001 or More	0	0
Salary Not Reported	15	9

A list of sources used to substantiate salary disclosures is available from the school. To obtain this list, please ask an institutional representative.

Student's Initials:	Date:	
Initial only after you	have had sufficient f	time to read and understand the information.



Cost of Educational Program

Student's Initials: Initial only after you have	Date: had sufficient time to read and understand the information.	
	am for students completing on time in 2021: \$64,288 er for students that do not complete on time.	
Total charges may be highe	er for students that do not complete on time.	
Total Charges for the progra	am for students completing on time in 2020: \$61,975	



Student's Initials: _____ Date: ____

Website: www.sjvc.edu

Federal Student Loan Debt

Calendar Year	Most recent three year cohort default rate, as reported by the United States Department of Education. 1	The percentage of enrolled students in 2021 and 2020 receiving federal student loans to pay for this program.		The average amount of federal student loan debt of 2021 and 2020 graduates who took out federal student loans at this institution.
2020	12.9%	84%	90%	\$16,931
2021	3.3%	79%	86%	\$15,827
2021	0.070	1070	00,0	Ψ.σ,σ=.

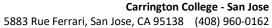
on their federal student loans within three years of when the first payment was due. This is the most recent CDR reported by the U.S. Department of Education.

Initial only after you have had sufficient time to read and	understand the information.
This fact sheet is filed with the Bureau for Private Postsecon information you may have relating to completion rates, place passage rates, this fact sheet contains the information as ca	ment rates, starting salaries, or license exam
Any questions a student may have regarding this fact sheet the institution may be directed to the Bureau for Private Pos Suite 225, Sacramento, CA 95834, www.bppe.ca.gov, toll-fre (916) 263-1897.	tsecondary Education at 1747 N. Market Blvd
My signature below certifies that I have read and understand School Performance Fact Sheet was reviewed and discusse enrollment agreement.	
Student Name - Print	
Student Signature	Date
School Official	Date
	Effective: 11/30/202



Definitions

- "Number of Students Who Began the Program" means the number of students who began a program who were scheduled to complete the program within 100% of the published program length within the reporting calendar year and excludes all students who cancelled during the cancellation period.
- "Students Available for Graduation" is the number of students who began the program minus the number of students who have died, been incarcerated, or been called to active military duty.
- "Number of On-time Graduates" is the number of students who completed the program within 100% of the published program length within the reporting calendar year.
- "On-time Completion Rate" is the number of on-time graduates divided by the number of students available for graduation.
- "150% Graduates" is the number of students who completed the program within 150% of the program length (includes on-time graduates).
- "150% Completion Rate" is the number of students who completed the program in the reported calendar year within 150% of the published program length, including on-time graduates, divided by the number of students available for graduation.
- "Graduates Available for Employment" means the number of graduates minus the number of graduates unavailable for employment.
- "Graduates Unavailable for Employment" means the graduates who, after graduation, die, become incarcerated, are called to active military duty, are international students that leave the United States or do not have a visa allowing employment in the United States, or are continuing their education in an accredited or bureau-approved postsecondary institution.
- "Graduates Employed in the Field" means graduates who beginning within six months after a student completes the applicable educational program are gainfully employed, whose employment has been reported, and for whom the institution has documented verification of employment. For occupations for which the state requires passing an examination, the six months period begins after the announcement of the examination results for the first examination available after a student completes an applicable educational program.
- "Placement Rate Employed in the Field" is calculated by dividing the number of graduates gainfully employed in the field by the number of graduates available for employment.
- "Number of Graduates Taking Exam" is the number of graduates who took the first available exam
 in the reported calendar year.
- "First Available Exam Date" is the date for the first available exam after a student completed a program.
- "Passage Rate" is calculated by dividing the number of graduates who passed the exam by the number of graduates who took the reported licensing exam.
- "Number Who Passed First Available Exam" is the number of graduates who took and passed the first available licensing exam after completing the program.
- "Salary" is as reported by graduate or graduate's employer.





• "No Salary Information Reported" is the number of graduates for whom, after making reasonable attempts, the school was not able to obtain salary information.



STUDENT'S RIGHT TO CANCEL

Students have the right to cancel the enrollment agreement and obtain a refund of charges paid through attendance at the first class session, or the seventh day after enrollment, whichever is later. If the student has received federal student financial aid funds, the student is entitled to a refund of monies not paid from federal student financial aid program funds.

Cancellation requests must be addressed to the Registrar and presented to Enrollment Services. The notice need not take a particular form but must be signed and dated, show that the applicant no longer wishes to enroll and include the student's contact information (name, address, phone number, email address). Cancellation requests may be hand delivered or submitted by U.S. Mail, email, or fax. If submitted by U.S. Mail, the cancellation is effective on the date postmarked.

Student Name - Print	
Student Signature	Date
School Official	



SCHOOL PERFORMANCE FACT SHEET

CALENDAR YEARS 2020 & 2021
Medical Assisting - Certificate - (36 Weeks)

On-time Completion Rates (Graduation Rates)

Calendar Year	Number of Students Who Began the Program	Students Available for Graduation	Number of On- Time Graduates	On-Time Completion Rate
2020	135	135	60	44%
2021	131	131	69	53%

Student's Initials	s: Date: ˌ			
Initial only after	you have had suff	icient time to read and	l understand	the information.

Students Completing Within 150% of Published Program Length

Calendar Year	Number of Students Who Began the Program	Students Available for Graduation	150% Graduates	150% Completion Rate
2020	135	135	93	69%
2021	131	131	76	58%

Student's Initi	als:	Date:	_	
Initial only aft	er you have ha	ad sufficient time to read	l and understand the inform	nation.

Job Placement Rates

Calendar Year	Number of Students Who Began the Program	Number of Graduates	Graduates Available for Employment	Graduates Employed in the Field	Placement Rate % Employed in the Field
2020	135	106	103	62	60%
2021	131	87	86	65	76%

You may obtain from the institution a list of the employment positions determined to be in the field for which a student received education and training. Please refer to college catalog or program brochure. The number of 2021 Graduate(s) Employed in Field in includes 1 Graduate(s) that began their employment with that employer more than six months prior to their graduation date. In each case the graduate attested a material benefit as a result of the completion of the program.

Gainfully Employed Categories

Part-time vs. Full-Time Employment

Calendar Year	Graduate Employed in the Field 20-29 Hours Per Week	Graduates Employed in the Field at Least 30 Hours Per Week	Total Graduates Employed in the Field
2020	8	54	62
2021	7	58	65

Single Position vs. Concurrent Aggregated Position

Calendar Year	Graduate Employed in the Field in a Single Position	Graduates Employed in the Field in Concurrent Aggregated Positions	Total Graduates Employed in the Field
2020	62	0	62
2021	63	2	65



Self-Employed/Freelance Positions

Calendar Year	Graduates Employed who are Self-Employed or Working Freelance	Total Graduates Employed in the Field
2020	0	62
2021	0	65

Institutional Employment

Calendar Year	Graduates Employed in the Field who are Employed by the Institution, an Employer Owned by the Institution, or an Employer who Shares Ownership with the Institution	Total Graduates Employed in the Field
2020	0	62
2021	0	65

Student's Initials	: Date:			
Initial only after y	ou have had sufficien	t time to read and	d understand	the information.

License Examination Passage Rates

Calendar Year	Number of Graduates Taking Exam	Number Who Passed First Available Exam	Number who Failed First Available Exam	Passage Rate
2020	N/A	N/A	N/A	N/A
2021	N/A	N/A	N/A	N/A

Licensure examination passage data is not available from the state agency administering the examination. We are unable to collect data from 87 graduates.

Student's	Initials	: Date:	
Initial only	after y	ou have had suf	ficient time to read and understand the information.

Salary and Wage Information

Annual Salary and Wages Reported for graduates employed in the field

Calendar Year	2020	2021
Graduates Available for Employment	103	86
Graduates Employed in Field	62	65
\$10,001 - \$15,000	1	0
\$15,001 - \$20,000	5	1
\$20,001 - \$25,000	0	1
\$25,001 - \$30,000	18	5
\$30,001 - \$35,000	26	7
\$35,001 - \$40,000	8	5
\$40,001 - \$45,000	1	1
\$45,001 - \$50,000	0	1
\$50,001 - \$55,000	0	0
\$55,001 - \$60,000	0	0
\$60,001 - \$65,000	0	0
\$65,001 - \$70,000	0	0
\$70,001 - \$75,000	0	0
\$75,001 or More	0	0
Salary Not Reported	3	44

A list of sources used to substantiate salary disclosures is available from the school. To obtain this list, please ask an institutional representative.

Student's Initials	: Date:		
Initial only after y	ou have had sufficient time	e to read and understand the infor	mation.



Cost of Educational Program

Total Charges for the program for students completing on time in 2020: \$18,858 Total charges may be higher for students that do not complete on time. Total Charges for the program for students completing on time in 2021: \$19,918 Total charges may be higher for students that do not complete on time.

Student's Initials:	Date:
Initial only after you have ha	ad sufficient time to read and understand the information.



Federal Student Loan Debt

Calendar Year	Most recent three year cohort default rate, as reported by the United States Department of Education. 1	The percentage of enrolled students in 2021 and 2020 receiving federal student loans to pay for this program.		The average amount of federal student loan debt of 2021 and 2020 graduates who took out federal student loans at this institution.		
2020	12.9%	71%	86%	\$16,931		
2021	3.3%	66%	85%	\$15,827		
	¹ The percentage of students who defaulted on their federal student loans is called the Cohort Default Rate (CDR). It shows the percentage of this school's students who were more than 270 days (9 months) behind on their federal student loans within three years of when the first payment was due. This is the most					

on their federal student loans within three years of when the first payment was due. This is the most recent CDR reported by the U.S. Department of Education.

Student's Initials: Date:	
Initial only after you have had sufficient time to read and	d understand the information.
This fact sheet is filed with the Bureau for Private Postsecon information you may have relating to completion rates, place passage rates, this fact sheet contains the information as call	ement rates, starting salaries, or license exam
Any questions a student may have regarding this fact sheet the institution may be directed to the Bureau for Private Pos Suite 225, Sacramento, CA 95834, www.bppe.ca.gov, toll-fre (916) 263-1897.	tsecondary Education at 1747 N. Market Blvd
My signature below certifies that I have read and understand School Performance Fact Sheet was reviewed and discusse enrollment agreement.	
Student Name - Print	-
Student Signature	Date
School Official	 Date
	Effective: 11/30/202

©2022 Carrington College. All rights reserved



Definitions

- "Number of Students Who Began the Program" means the number of students who began a program who were scheduled to complete the program within 100% of the published program length within the reporting calendar year and excludes all students who cancelled during the cancellation period.
- "Students Available for Graduation" is the number of students who began the program minus the number of students who have died, been incarcerated, or been called to active military duty.
- "Number of On-time Graduates" is the number of students who completed the program within 100% of the published program length within the reporting calendar year.
- "On-time Completion Rate" is the number of on-time graduates divided by the number of students available for graduation.
- "150% Graduates" is the number of students who completed the program within 150% of the program length (includes on-time graduates).
- "150% Completion Rate" is the number of students who completed the program in the reported calendar year within 150% of the published program length, including on-time graduates, divided by the number of students available for graduation.
- "Graduates Available for Employment" means the number of graduates minus the number of graduates unavailable for employment.
- "Graduates Unavailable for Employment" means the graduates who, after graduation, die, become incarcerated, are called to active military duty, are international students that leave the United States or do not have a visa allowing employment in the United States, or are continuing their education in an accredited or bureau-approved postsecondary institution.
- "Graduates Employed in the Field" means graduates who beginning within six months after a student completes the applicable educational program are gainfully employed, whose employment has been reported, and for whom the institution has documented verification of employment. For occupations for which the state requires passing an examination, the six months period begins after the announcement of the examination results for the first examination available after a student completes an applicable educational program.
- "Placement Rate Employed in the Field" is calculated by dividing the number of graduates gainfully employed in the field by the number of graduates available for employment.
- "Number of Graduates Taking Exam" is the number of graduates who took the first available exam
 in the reported calendar year.
- "First Available Exam Date" is the date for the first available exam after a student completed a program.
- "Passage Rate" is calculated by dividing the number of graduates who passed the exam by the number of graduates who took the reported licensing exam.
- "Number Who Passed First Available Exam" is the number of graduates who took and passed the first available licensing exam after completing the program.
- "Salary" is as reported by graduate or graduate's employer.



• "No Salary Information Reported" is the number of graduates for whom, after making reasonable attempts, the school was not able to obtain salary information.



STUDENT'S RIGHT TO CANCEL

Students have the right to cancel the enrollment agreement and obtain a refund of charges paid through attendance at the first class session, or the seventh day after enrollment, whichever is later. If the student has received federal student financial aid funds, the student is entitled to a refund of monies not paid from federal student financial aid program funds.

Cancellation requests must be addressed to the Registrar and presented to Enrollment Services. The notice need not take a particular form but must be signed and dated, show that the applicant no longer wishes to enroll and include the student's contact information (name, address, phone number, email address). Cancellation requests may be hand delivered or submitted by U.S. Mail, email, or fax. If submitted by U.S. Mail, the cancellation is effective on the date postmarked.

Student Name - Print		
Student Signature	 Date	
School Official	 	



SCHOOL PERFORMANCE FACT SHEET

CALENDAR YEARS 2020 & 2021

Medical Billing and Coding - Certificate - (36 Weeks)

On-time Completion Rates (Graduation Rates)

Calendar Year	Number of Students Who Began the Program	Students Available for Graduation	Number of On- Time Graduates	On-Time Completion Rate
2020	9	9	5	56%
2021	12	12	8	67%

Student's Initials:	Date: _				
Initial only after vo	u have had suffi	cient time to r	ead and und	lerstand the i	nformation.

Students Completing Within 150% of Published Program Length

Calendar Year	Number of Students Who Began the Program	Students Available for Graduation	150% Graduates	150% Completion Rate
2020	9	9	6	67%
2021	12	12	8	67%

Student's Initia	ls: Date:	
Initial only after	r you have had suff	icient time to read and understand the information.



Job Placement Rates

Calendar Year	Number of Students Who Began the Program	Number of Graduates	Graduates Available for Employment	Graduates Employed in the Field	Placement Rate % Employed in the Field
2020	9	6	6	3	50%
2021	12	9	9	5	56%

You may obtain from the institution a list of the employment positions determined to be in the field for which a student received education and training. Please refer to college catalog or program brochure. The number of 2020 Graduate(s) Employed in Field in includes 1 Graduate(s) that began their employment with that employer more than six months prior to their graduation date. In each case the graduate attested a material benefit as a result of the completion of the program.

Gainfully Employed Categories

Part-time vs. Full-Time Employment

Calendar Year	Graduate Employed in the Field 20-29 Hours Per Week	Graduates Employed in the Field at Least 30 Hours Per Week	Total Graduates Employed in the Field
2020	0	3	3
2021	0	5	5

Single Position vs. Concurrent Aggregated Position

Calendar Year	Graduate Employed in the Field in a Single Position	Graduates Employed in the Field in Concurrent Aggregated Positions	Total Graduates Employed in the Field
2020	3	0	3
2021	5	0	5

Self-Employed/Freelance Positions

Calendar Year	Graduates Employed who are Self-Employed or Working Freelance	Total Graduates Employed in the Field
2020	0	3
2021	0	5

Institutional Employment

Calendar Year	Graduates Employed in the Field who are Employed by the Institution, an Employer Owned by the Institution, or an Employer who Shares Ownership with the Institution	Total Graduates Employed in the Field
2020	0	3
2021	0	5

Student's Initials	: Date:			
Initial only after y	ou have had sufficien	t time to read and	d understand	the information.

License Examination Passage Rates

Calendar Year	Number of Graduates Taking Exam	Number Who Passed First Available Exam	Number who Failed First Available Exam	Passage Rate
2020	N/A	N/A	N/A	N/A
2021	N/A	N/A	N/A	N/A

Licensure examination passage data is not available from the state agency administering the examination. We are unable to collect data from 9 graduates.

Student's	Initials	: Date:	
Initial only	after y	ou have had suf	ficient time to read and understand the information.

Salary and Wage Information

Annual Salary and Wages Reported for graduates employed in the field

Calendar Year	2020	2021
Graduates Available for Employment	6	9
Graduates Employed in Field	3	5
\$10,001 - \$15,000	0	0
\$15,001 - \$20,000	0	0
\$20,001 - \$25,000	0	0
\$25,001 - \$30,000	0	0
\$30,001 - \$35,000	2	1
\$35,001 - \$40,000	1	0
\$40,001 - \$45,000	0	1
\$45,001 - \$50,000	0	0
\$50,001 - \$55,000	0	0
\$55,001 - \$60,000	0	0
\$60,001 - \$65,000	0	0
\$65,001 - \$70,000	0	0
\$70,001 - \$75,000	0	0
\$75,001 or More	0	0
Salary Not Reported	0	3

A list of sources used to substantiate salary disclosures is available from the school. To obtain this list, please ask an institutional representative.

Student's Initials	: Date:		
Initial only after y	ou have had sufficient time	e to read and understand the infor	mation.



Cost of Educational Program

Total Charges for the program for students completing on time in 2020: \$19,579 Total charges may be higher for students that do not complete on time. Total Charges for the program for students completing on time in 2021: \$19,918 Total charges may be higher for students that do not complete on time.

Student's Initials:	Date:
Initial only after you have h	ad sufficient time to read and understand the information.

Page 5 of 9



Student's Initials: _____ Date: _

Website: www.sjvc.edu

Federal Student Loan Debt

Calendar Year	Most recent three year cohort default rate, as reported by the United States Department of Education. 1	The percentage of enrolled students in 2021 and 2020 receiving federal student loans to pay for this program.		The average amount of federal student loan debt of 2021 and 2020 graduates who took out federal student loans at this institution.	
2020	12.9%	80%	83%	\$16,931	
2024	3.3%	83%	100%	\$15,827	
2021	¹ The percentage of students who defaulted on their federal student loans is called the Cohort Default Rate (CDR). It shows the percentage of this school's students who were more than 270 days (9 months) behind on their federal student loans within three years of when the first payment was due. This is the most				

recent CDR reported by the U.S. Department of Education.

initial only after you have had sufficient time to read and	understand the information.
This fact sheet is filed with the Bureau for Private Postsecond information you may have relating to completion rates, place passage rates, this fact sheet contains the information as call	ment rates, starting salaries, or license exam
Any questions a student may have regarding this fact sheet the institution may be directed to the Bureau for Private Post Suite 225, Sacramento, CA 95834, www.bppe.ca.gov, toll-fre (916) 263-1897.	secondary Education at 1747 N. Market Blvd
My signature below certifies that I have read and understand School Performance Fact Sheet was reviewed and discusse enrollment agreement.	
Student Name - Print	
Student Signature	Date
School Official	Date
	Effective: 11/30/202

©2022 Carrington College. All rights reserved



Definitions

- "Number of Students Who Began the Program" means the number of students who began a program who were scheduled to complete the program within 100% of the published program length within the reporting calendar year and excludes all students who cancelled during the cancellation period.
- "Students Available for Graduation" is the number of students who began the program minus the number of students who have died, been incarcerated, or been called to active military duty.
- "Number of On-time Graduates" is the number of students who completed the program within 100% of the published program length within the reporting calendar year.
- "On-time Completion Rate" is the number of on-time graduates divided by the number of students available for graduation.
- "150% Graduates" is the number of students who completed the program within 150% of the program length (includes on-time graduates).
- "150% Completion Rate" is the number of students who completed the program in the reported calendar year within 150% of the published program length, including on-time graduates, divided by the number of students available for graduation.
- "Graduates Available for Employment" means the number of graduates minus the number of graduates unavailable for employment.
- "Graduates Unavailable for Employment" means the graduates who, after graduation, die, become incarcerated, are called to active military duty, are international students that leave the United States or do not have a visa allowing employment in the United States, or are continuing their education in an accredited or bureau-approved postsecondary institution.
- "Graduates Employed in the Field" means graduates who beginning within six months after a student completes the applicable educational program are gainfully employed, whose employment has been reported, and for whom the institution has documented verification of employment. For occupations for which the state requires passing an examination, the six months period begins after the announcement of the examination results for the first examination available after a student completes an applicable educational program.
- "Placement Rate Employed in the Field" is calculated by dividing the number of graduates gainfully employed in the field by the number of graduates available for employment.
- "Number of Graduates Taking Exam" is the number of graduates who took the first available exam
 in the reported calendar year.
- "First Available Exam Date" is the date for the first available exam after a student completed a program.
- "Passage Rate" is calculated by dividing the number of graduates who passed the exam by the number of graduates who took the reported licensing exam.
- "Number Who Passed First Available Exam" is the number of graduates who took and passed the first available licensing exam after completing the program.
- "Salary" is as reported by graduate or graduate's employer.



 "No Salary Information Reported" is the number of graduates for whom, after making reasonable attempts, the school was not able to obtain salary information.



STUDENT'S RIGHT TO CANCEL

Students have the right to cancel the enrollment agreement and obtain a refund of charges paid through attendance at the first class session, or the seventh day after enrollment, whichever is later. If the student has received federal student financial aid funds, the student is entitled to a refund of monies not paid from federal student financial aid program funds.

Cancellation requests must be addressed to the Registrar and presented to Enrollment Services. The notice need not take a particular form but must be signed and dated, show that the applicant no longer wishes to enroll and include the student's contact information (name, address, phone number, email address). Cancellation requests may be hand delivered or submitted by U.S. Mail, email, or fax. If submitted by U.S. Mail, the cancellation is effective on the date postmarked.

Student Name - Print	
Student Signature	Date
School Official	



SCHOOL PERFORMANCE FACT SHEET

CALENDAR YEARS 2020 & 2021
Pharmacy Technology - Certificate - (36 Weeks)

On-time Completion Rates (Graduation Rates)

Calendar Year	Number of Students Who Began the Program	Students Available for Graduation	Number of On- Time Graduates	On-Time Completion Rate
2020	20	20	7	35%
2021	20	20	6	30%

Student's Initials:	Date: _				
Initial only after vo	u have had suffi	cient time to r	ead and und	lerstand the i	nformation.

Students Completing Within 150% of Published Program Length

Calendar Year	Number of Students Who Began the Program	Students Available for Graduation	150% Graduates	150% Completion Rate
2020	20	20	10	50%
2021	20	20	7	35%

Student's Initi	als:	Date:	_	
Initial only aft	er you have ha	ad sufficient time to read	l and understand the inform	nation.



Job Placement Rates

Calendar Year	Number of Students Who Began the Program	Number of Graduates	Graduates Available for Employment	Graduates Employed in the Field	Placement Rate % Employed in the Field
2020	20	11	10	7	70%
2021	20	8	7	4	57%

You may obtain from the institution a list of the employment positions determined to be in the field for which a student received education and training. Please refer to college catalog or program brochure.

Gainfully Employed Categories

Part-time vs. Full-Time Employment

Calendar Year	Graduate Employed in the Field 20-29 Hours Per Week	Graduates Employed in the Field at Least 30 Hours Per Week	Total Graduates Employed in the Field
2020	0	7	7
2021	0	4	4

Single Position vs. Concurrent Aggregated Position

Calendar Year	Graduate Employed in the Field in a Single Position	Graduates Employed in the Field in Concurrent Aggregated Positions	Total Graduates Employed in the Field
2020	7	0	7
2021	4	0	4



Self-Employed/Freelance Positions

Calendar Year	Graduates Employed who are Self-Employed or Working Freelance	Total Graduates Employed in the Field	
2020	0	7	
2021	0	4	

Institutional Employment

Calendar Year	Graduates Employed in the Field who are Employed by the Institution, an Employer Owned by the Institution, or an Employer who Shares Ownership with the Institution	Total Graduates Employed in the Field
2020	0	7
2021	0	4

Student's Initials	: Date:			
Initial only after y	ou have had sufficien	t time to read and	d understand	the information.

License Examination Passage Rates

Calendar Year	Number of Graduates Taking Exam	Number Who Passed First Available Exam	Number who Failed First Available Exam	Passage Rate
2020	N/A	N/A	N/A	N/A
2021	N/A	N/A	N/A	N/A

Licensure examination passage data is not available from the state agency administering the examination. We are unable to collect data from 8 graduates.

Student's	Initials	: Date:	
Initial only	after y	ou have had suf	ficient time to read and understand the information.

Salary and Wage Information

Annual Salary and Wages Reported for graduates employed in the field

Calendar Year	2020	2021
Graduates Available for Employment	10	7
Graduates Employed in Field	7	4
\$10,001 - \$15,000	0	0
\$15,001 - \$20,000	0	0
\$20,001 - \$25,000	0	0
\$25,001 - \$30,000	1	0
\$30,001 - \$35,000	3	0
\$35,001 - \$40,000	0	0
\$40,001 - \$45,000	0	0
\$45,001 - \$50,000	0	0
\$50,001 - \$55,000	0	0
\$55,001 - \$60,000	0	0
\$60,001 - \$65,000	0	0
\$65,001 - \$70,000	0	0
\$70,001 - \$75,000	0	0
\$75,001 or More	0	0
Salary Not Reported	3	4

A list of sources used to substantiate salary disclosures is available from the school. To obtain this list, please ask an institutional representative.

Student's Initials	: Date:		
Initial only after y	ou have had sufficient time	e to read and understand the infor	mation.



Cost of Educational Program

Total Charges for the program for students completing on time in 2020: \$18,956 Total charges may be higher for students that do not complete on time. Total Charges for the program for students completing on time in 2021: \$19,918 Total charges may be higher for students that do not complete on time.

Student's Initials:	Date:
Initial only after you have ha	ad sufficient time to read and understand the information.



Federal Student Loan Debt

Calendar Year	Most recent three year cohort default rate, as reported by the United States Department of Education. 1	The percentage of enrolled students in 2021 and 2020 receiving federal student loans to pay for this program.		The average amount of federal student loan debt of 2021 and 2020 graduates who took out federal student loans at this institution.
2020	12.9%	59%	82%	\$16,931
2021	3.3%	63%	75%	\$15,827
¹The percentage of students who defaulted on their federal student loans is called the Cohort Default Rate (CDR). It shows the percentage of this school's students who were more than 270 days (9 months) behind on their federal student loans within three years of when the first payment was due. This is the most				

on their federal student loans within three years of when the first payment was due. This is the most recent CDR reported by the U.S. Department of Education.

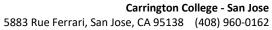
Initial only after you have had sufficient time to read and	understand the information.
This fact sheet is filed with the Bureau for Private Postsecon- information you may have relating to completion rates, place passage rates, this fact sheet contains the information as cal	ment rates, starting salaries, or license exam
Any questions a student may have regarding this fact sheet the institution may be directed to the Bureau for Private Post Suite 225, Sacramento, CA 95834, www.bppe.ca.gov, toll-fre (916) 263-1897.	secondary Education at 1747 N. Market Blvd
My signature below certifies that I have read and understand School Performance Fact Sheet was reviewed and discusse enrollment agreement.	
Student Name - Print	
Student Signature	Date
School Official	Date
	Effective: 11/30/202

Student's Initials: _____ Date: ____



Definitions

- "Number of Students Who Began the Program" means the number of students who began a program who were scheduled to complete the program within 100% of the published program length within the reporting calendar year and excludes all students who cancelled during the cancellation period.
- "Students Available for Graduation" is the number of students who began the program minus the number of students who have died, been incarcerated, or been called to active military duty.
- "Number of On-time Graduates" is the number of students who completed the program within 100% of the published program length within the reporting calendar year.
- "On-time Completion Rate" is the number of on-time graduates divided by the number of students available for graduation.
- "150% Graduates" is the number of students who completed the program within 150% of the program length (includes on-time graduates).
- "150% Completion Rate" is the number of students who completed the program in the reported calendar year within 150% of the published program length, including on-time graduates, divided by the number of students available for graduation.
- "Graduates Available for Employment" means the number of graduates minus the number of graduates unavailable for employment.
- "Graduates Unavailable for Employment" means the graduates who, after graduation, die, become incarcerated, are called to active military duty, are international students that leave the United States or do not have a visa allowing employment in the United States, or are continuing their education in an accredited or bureau-approved postsecondary institution.
- "Graduates Employed in the Field" means graduates who beginning within six months after a student completes the applicable educational program are gainfully employed, whose employment has been reported, and for whom the institution has documented verification of employment. For occupations for which the state requires passing an examination, the six months period begins after the announcement of the examination results for the first examination available after a student completes an applicable educational program.
- "Placement Rate Employed in the Field" is calculated by dividing the number of graduates gainfully employed in the field by the number of graduates available for employment.
- "Number of Graduates Taking Exam" is the number of graduates who took the first available exam
 in the reported calendar year.
- "First Available Exam Date" is the date for the first available exam after a student completed a program.
- "Passage Rate" is calculated by dividing the number of graduates who passed the exam by the number of graduates who took the reported licensing exam.
- "Number Who Passed First Available Exam" is the number of graduates who took and passed the first available licensing exam after completing the program.
- "Salary" is as reported by graduate or graduate's employer.





 "No Salary Information Reported" is the number of graduates for whom, after making reasonable attempts, the school was not able to obtain salary information.



STUDENT'S RIGHT TO CANCEL

Students have the right to cancel the enrollment agreement and obtain a refund of charges paid through attendance at the first class session, or the seventh day after enrollment, whichever is later. If the student has received federal student financial aid funds, the student is entitled to a refund of monies not paid from federal student financial aid program funds.

Cancellation requests must be addressed to the Registrar and presented to Enrollment Services. The notice need not take a particular form but must be signed and dated, show that the applicant no longer wishes to enroll and include the student's contact information (name, address, phone number, email address). Cancellation requests may be hand delivered or submitted by U.S. Mail, email, or fax. If submitted by U.S. Mail, the cancellation is effective on the date postmarked.

Student Name - Print	
Student Signature	Date
School Official	



SCHOOL PERFORMANCE FACT SHEET

CALENDAR YEARS 2020 & 2021
Surgical Technology - Associate of Science - (82 Weeks)

On-time Completion Rates (Graduation Rates)

Calendar Year	Number of Students Who Began the Program	Students Available for Graduation	Number of On- Time Graduates	On-Time Completion Rate
2020	2	2	2	100%
2021	3	3	2	67%

Student's Init	tials:	Date:	
Initial only af	ter you have ha	nd sufficient time to read a	and understand the information.

Students Completing Within 150% of Published Program Length

Calendar Year	Number of Students Who Began the Program	Students Available for Graduation	150% Graduates	150% Completion Rate
2018	2	2	0	0%
2019	7	7	5	71%
2020	2	2	2	100%
2021	3	3	2	67%

Student's Initials: _	Date:			
Initial only after you	ı have had sufficient t	ime to read and	understand th	ne information.



Job Placement Rates

Calendar Year	Number of Students Who Began the Program	Number of Graduates	Graduates Available for Employment	Graduates Employed in the Field	Placement Rate % Employed in the Field
2020	2	4	3	2	67%
2021	3	0	N/A	N/A	N/A

You may obtain from the institution a list of the employment positions determined to be in the field for which a student received education and training. Please refer to college catalog or program brochure.

Gainfully Employed Categories

Part-time vs. Full-Time Employment

Calendar Year	Graduate Employed in the Field 20-29 Hours Per Week	Graduates Employed in the Field at Least 30 Hours Per Week	Total Graduates Employed in the Field
2020	0	2	2
2021	N/A	N/A	N/A

Single Position vs. Concurrent Aggregated Position

Calendar Year	Graduate Employed in the Field in a Single Position	Graduates Employed in the Field in Concurrent Aggregated Positions	Total Graduates Employed in the Field
2020	2	0	2
2021	N/A	N/A	N/A



Self-Employed/Freelance Positions

Calendar Year	Graduates Employed who are Self-Employed or Working Freelance	Total Graduates Employed in the Field
2020	0	2
2021	N/A	N/A

Institutional Employment

Calendar Year	Graduates Employed in the Field who are Employed by the Institution, an Employer Owned by the Institution, or an Employer who Shares Ownership with the Institution	Total Graduates Employed in the Field
2020	0	2
2021	N/A	N/A

Student's Initials	: Date:			
Initial only after y	ou have had sufficien	t time to read an	d understand	the information.

License Examination Passage Rates

Calendar Year	Number of Graduates Taking Exam	Number Who Passed First Available Exam	Number who Failed First Available Exam	Passage Rate
2020	N/A	N/A	N/A	N/A
2021	N/A	N/A	N/A	N/A

Licensure examination passage data is not available from the state agency administering the examination. We are unable to collect data from 0 graduates.

Student's	Initials	: Date:	
Initial only	after y	ou have had suf	ficient time to read and understand the information.

Salary and Wage Information

Annual Salary and Wages Reported for graduates employed in the field

Calendar Year	2020	2021
Graduates Available for Employment	3	N/A
Graduates Employed in Field	2	N/A
\$10,001 - \$15,000	0	N/A
\$15,001 - \$20,000	0	N/A
\$20,001 - \$25,000	0	N/A
\$25,001 - \$30,000	0	N/A
\$30,001 - \$35,000	0	N/A
\$35,001 - \$40,000	0	N/A
\$40,001 - \$45,000	0	N/A
\$45,001 - \$50,000	0	N/A
\$50,001 - \$55,000	0	N/A
\$55,001 - \$60,000	0	N/A
\$60,001 - \$65,000	0	N/A
\$65,001 - \$70,000	0	N/A
\$70,001 - \$75,000	0	N/A
\$75,001 or More	0	N/A
Salary Not Reported	2	N/A

A list of sources used to substantiate salary disclosures is available from the school. To obtain this list, please ask an institutional representative.

Student's Initials:	Date:	
Initial only after you	have had sufficient f	time to read and understand the information.



Cost of Educational Program

Student's Initials: Initial only after you have	Date:e had sufficient time to read and understand the information.	
0 1 0	ram for students completing on time in 2021: \$42,021 er for students that do not complete on time.	
0 , 0	er for students that do not complete on time.	
0 1 0	ram for students completing on time in 2020: \$45,755	



Federal Student Loan Debt

	r ederal Olddellt Loan Debt				
Calendar Year	Most recent three year cohort default rate, as reported by the United States Department of Education. 1	The percentage of enrolled students in 2021 and 2020 receiving federal student loans to pay for this program.		The average amount of federal student loan debt of 2021 and 2020 graduates who took out federal student loans at this institution.	
2020	12.9%	50%	100%	\$16,931	
2021	3.3%	58%	N/A	\$15,827	
¹The percentage of students who defaulted on their federal student loans is called the Cohort Default Rate (CDR). It shows the percentage of this school's students who were more than 270 days (9 months) behind on their federal student loans within three years of when the first payment was due. This is the most recent CDR reported by the U.S. Department of Education.					

Student's Initials: _____ Date: _____ Initial only after you have had sufficient time to read and understand the information.

This fact sheet is filed with the Bureau for Private Postsecondary Education. Regardless of any information you may have relating to completion rates, placement rates, starting salaries, or license exam passage rates, this fact sheet contains the information as calculated pursuant to state law.

Any questions a student may have regarding this fact sheet that have not been satisfactorily answered by the institution may be directed to the Bureau for Private Postsecondary Education at 1747 N. Market Blvd, Suite 225, Sacramento, CA 95834, www.bppe.ca.gov, toll-free telephone number (888) 370-7589 or by fax (916) 263-1897.

My signature below certifies that I have read and understand this School Performance Fact Sheet. The School Performance Fact Sheet was reviewed and discussed with a school official prior to signing an enrollment agreement.

Student Name - Print		
Student Signature	Date	
School Official	 Date	



Definitions

- "Number of Students Who Began the Program" means the number of students who began a program who were scheduled to complete the program within 100% of the published program length within the reporting calendar year and excludes all students who cancelled during the cancellation period.
- "Students Available for Graduation" is the number of students who began the program minus the number of students who have died, been incarcerated, or been called to active military duty.
- "Number of On-time Graduates" is the number of students who completed the program within 100% of the published program length within the reporting calendar year.
- "On-time Completion Rate" is the number of on-time graduates divided by the number of students available for graduation.
- "150% Graduates" is the number of students who completed the program within 150% of the program length (includes on-time graduates).
- "150% Completion Rate" is the number of students who completed the program in the reported calendar year within 150% of the published program length, including on-time graduates, divided by the number of students available for graduation.
- "Graduates Available for Employment" means the number of graduates minus the number of graduates unavailable for employment.
- "Graduates Unavailable for Employment" means the graduates who, after graduation, die, become incarcerated, are called to active military duty, are international students that leave the United States or do not have a visa allowing employment in the United States, or are continuing their education in an accredited or bureau-approved postsecondary institution.
- "Graduates Employed in the Field" means graduates who beginning within six months after a student completes the applicable educational program are gainfully employed, whose employment has been reported, and for whom the institution has documented verification of employment. For occupations for which the state requires passing an examination, the six months period begins after the announcement of the examination results for the first examination available after a student completes an applicable educational program.
- "Placement Rate Employed in the Field" is calculated by dividing the number of graduates gainfully employed in the field by the number of graduates available for employment.
- "Number of Graduates Taking Exam" is the number of graduates who took the first available exam
 in the reported calendar year.
- "First Available Exam Date" is the date for the first available exam after a student completed a program.
- "Passage Rate" is calculated by dividing the number of graduates who passed the exam by the number of graduates who took the reported licensing exam.
- "Number Who Passed First Available Exam" is the number of graduates who took and passed the first available licensing exam after completing the program.
- "Salary" is as reported by graduate or graduate's employer.

Effective: 11/30/2022



• "No Salary Information Reported" is the number of graduates for whom, after making reasonable attempts, the school was not able to obtain salary information.



STUDENT'S RIGHT TO CANCEL

Students have the right to cancel the enrollment agreement and obtain a refund of charges paid through attendance at the first class session, or the seventh day after enrollment, whichever is later. If the student has received federal student financial aid funds, the student is entitled to a refund of monies not paid from federal student financial aid program funds.

Cancellation requests must be addressed to the Registrar and presented to Enrollment Services. The notice need not take a particular form but must be signed and dated, show that the applicant no longer wishes to enroll and include the student's contact information (name, address, phone number, email address). Cancellation requests may be hand delivered or submitted by U.S. Mail, email, or fax. If submitted by U.S. Mail, the cancellation is effective on the date postmarked.

Student Name - Print	
Student Signature	Date
School Official	



SCHOOL PERFORMANCE FACT SHEET

CALENDAR YEARS 2020 & 2021 Vocational Nursing - Certificate - (48 Weeks)

On-time Completion Rates (Graduation Rates)

Calendar Year	Number of Students Who Began the Program	Students Available for Graduation	Number of On- Time Graduates	On-Time Completion Rate
2020	47	47	8	17%
2021	19	19	6	32%

Student's Init	tials:	Date:	
Initial only af	ter you have ha	nd sufficient time to read a	and understand the information.

Students Completing Within 150% of Published Program Length

Calendar Year	Number of Students Who Began the Program	Students Available for Graduation	150% Graduates	150% Completion Rate
2018	48	48	37	77%
2019	43	43	34	79%
2020	47	47	35	74%
2021	19	19	14	74%

Student's Initials:	Date:		
Initial only after yo	u have had sufficient tin	ne to read and under	stand the information.



Job Placement Rates

Calendar Year	Number of Students Who Began the Program	Number of Graduates	Graduates Available for Employment	Graduates Employed in the Field	Placement Rate % Employed in the Field
2020	47	26	26	8	31%
2021	19	26	26	13	50%

You may obtain from the institution a list of the employment positions determined to be in the field for which a student received education and training. Please refer to college catalog or program brochure. The number of 2021 Graduate(s) Employed in Field in includes 2 Graduate(s) that began their employment with that employer more than six months prior to their graduation date. In each case the graduate attested a material benefit as a result of the completion of the program.

Gainfully Employed Categories

Part-time vs. Full-Time Employment

Calendar Year	Graduate Employed in the Field 20-29 Hours Per Week	Graduates Employed in the Field at Least 30 Hours Per Week	Total Graduates Employed in the Field
2020	0	8	8
2021	0	13	13

Single Position vs. Concurrent Aggregated Position

Calendar Year	Graduate Employed in the Field in a Single Position	Graduates Employed in the Field in Concurrent Aggregated Positions	Total Graduates Employed in the Field
2020	8	0	8
2021	13	0	13



Self-Employed/Freelance Positions

Calendar Year	Graduates Employed who are Self-Employed or Working Freelance	Total Graduates Employed in the Field
2020	0	8
2021	0	13

Institutional Employment

Calendar Year	Graduates Employed in the Field who are Employed by the Institution, an Employer Owned by the Institution, or an Employer who Shares Ownership with the Institution	Total Graduates Employed in the Field
2020	0	8
2021	0	13

Student's Initials	: Date:			
Initial only after y	ou have had sufficien	t time to read an	d understand	the information.

License Examination Passage Rates

Calendar Year	Number of Graduates Taking Exam	Number Who Passed First Available Exam	Number who Failed First Available Exam	Passage Rate
2020	26	23	3	88%
2021	31	25	6	81%

Student's Initia	IS: L)ate:			
Initial only after	r you have had	d sufficient time to	o read and u	inderstand th	e information.

Salary and Wage Information

Annual Salary and Wages Reported for graduates employed in the field

Calendar Year	2020	2021
Graduates Available for Employment	26	26
Graduates Employed in Field	8	13
\$10,001 - \$15,000	0	0
\$15,001 - \$20,000	0	0
\$20,001 - \$25,000	0	0
\$25,001 - \$30,000	0	0
\$30,001 - \$35,000	0	0
\$35,001 - \$40,000	0	0
\$40,001 - \$45,000	0	0
\$45,001 - \$50,000	0	0
\$50,001 - \$55,000	1	0
\$55,001 - \$60,000	1	1
\$60,001 - \$65,000	1	0
\$65,001 - \$70,000	0	0
\$70,001 - \$75,000	0	0
\$75,001 or More	0	0
Salary Not Reported	5	12

A list of sources used to substantiate salary disclosures is available from the school. To obtain this list, please ask an institutional representative.

Student's Initials:	Date:	
Initial only after you	have had sufficient f	time to read and understand the information.



Cost of Educational Program

Student's Initials: Date: Initial only after you have had sufficient time to read and understand the information.	
Total charges may be higher for students that do not complete on time.	
Total Charges for the program for students completing on time in 2021: \$38,251	
Total charges may be higher for students that do not complete on time.	
Total Charges for the program for students completing on time in 2020: \$36,392	



Federal Student Loan Debt

Calendar Year	Most recent three year cohort default rate, as reported by the United States Department of Education. 1	The percentage of enrolled students in 2021 and 2020 receiving federal student loans to pay for this program.		The average amount of federal student loan debt of 2021 and 2020 graduates who took out federal student loans at this institution.
2020	12.9%	82%	92%	\$16,931
2020 2021	12.9% 3.3%	82% 60%	92% 88%	\$16,931 \$15,827

on their federal student loans within three years of when the first payment was due. This is the most recent CDR reported by the U.S. Department of Education.

Student's Initials: Date:	
Initial only after you have had sufficient time to read and	understand the information.
This fact sheet is filed with the Bureau for Private Postsecon information you may have relating to completion rates, place passage rates, this fact sheet contains the information as care	ment rates, starting salaries, or license exam
Any questions a student may have regarding this fact sheet the institution may be directed to the Bureau for Private Pos Suite 225, Sacramento, CA 95834, www.bppe.ca.gov, toll-fre (916) 263-1897.	tsecondary Education at 1747 N. Market Blvd
My signature below certifies that I have read and understand School Performance Fact Sheet was reviewed and discusse enrollment agreement.	
Student Name - Print	
Student Signature	Date
School Official	Date
	Effective: 11/30/202



Definitions

- "Number of Students Who Began the Program" means the number of students who began a program who were scheduled to complete the program within 100% of the published program length within the reporting calendar year and excludes all students who cancelled during the cancellation period.
- "Students Available for Graduation" is the number of students who began the program minus the number of students who have died, been incarcerated, or been called to active military duty.
- "Number of On-time Graduates" is the number of students who completed the program within 100% of the published program length within the reporting calendar year.
- "On-time Completion Rate" is the number of on-time graduates divided by the number of students available for graduation.
- "150% Graduates" is the number of students who completed the program within 150% of the program length (includes on-time graduates).
- "150% Completion Rate" is the number of students who completed the program in the reported calendar year within 150% of the published program length, including on-time graduates, divided by the number of students available for graduation.
- "Graduates Available for Employment" means the number of graduates minus the number of graduates unavailable for employment.
- "Graduates Unavailable for Employment" means the graduates who, after graduation, die, become incarcerated, are called to active military duty, are international students that leave the United States or do not have a visa allowing employment in the United States, or are continuing their education in an accredited or bureau-approved postsecondary institution.
- "Graduates Employed in the Field" means graduates who beginning within six months after a student completes the applicable educational program are gainfully employed, whose employment has been reported, and for whom the institution has documented verification of employment. For occupations for which the state requires passing an examination, the six months period begins after the announcement of the examination results for the first examination available after a student completes an applicable educational program.
- "Placement Rate Employed in the Field" is calculated by dividing the number of graduates gainfully employed in the field by the number of graduates available for employment.
- "Number of Graduates Taking Exam" is the number of graduates who took the first available exam
 in the reported calendar year.
- "First Available Exam Date" is the date for the first available exam after a student completed a program.
- "Passage Rate" is calculated by dividing the number of graduates who passed the exam by the number of graduates who took the reported licensing exam.
- "Number Who Passed First Available Exam" is the number of graduates who took and passed the first available licensing exam after completing the program.
- "Salary" is as reported by graduate or graduate's employer.



 "No Salary Information Reported" is the number of graduates for whom, after making reasonable attempts, the school was not able to obtain salary information.

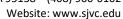


STUDENT'S RIGHT TO CANCEL

Students have the right to cancel the enrollment agreement and obtain a refund of charges paid through attendance at the first class session, or the seventh day after enrollment, whichever is later. If the student has received federal student financial aid funds, the student is entitled to a refund of monies not paid from federal student financial aid program funds.

Cancellation requests must be addressed to the Registrar and presented to Enrollment Services. The notice need not take a particular form but must be signed and dated, show that the applicant no longer wishes to enroll and include the student's contact information (name, address, phone number, email address). Cancellation requests may be hand delivered or submitted by U.S. Mail, email, or fax. If submitted by U.S. Mail, the cancellation is effective on the date postmarked.

Student Name - Print	
Student Signature	Date
School Official	





SCHOOL PERFORMANCE FACT SHEET

CALENDAR YEARS 2020 & 2021

Vocational Nursing (Science Emphasis) - Associate of Science with Science Emphasis - (112 Weeks)

On-time Completion Rates (Graduation Rates)

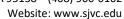
Calendar Year	Number of Students Who Began the Program	Students Available for Graduation	Number of On- Time Graduates	On-Time Completion Rate
2020	14	14	8	57%
2021	9	9	4	44%

Student's Initials: _	Date:			
Initial only after you	have had sufficient ti	me to read and	understand	the information.

Students Completing Within 150% of Published Program Length

Calendar Year	Number of Students Who Began the Program	Students Available for Graduation	150% Graduates	150% Completion Rate
2018	11	11	10	91%
2019	12	12	8	67%
2020	14	14	9	64%
2021	9	9	4	44%

Student's Initials: _	Date:			
Initial only after you	ı have had sufficient t	ime to read and	understand th	ne information.





Job Placement Rates

Calendar Year	Number of Students Who Began the Program	Number of Graduates	Graduates Available for Employment	Graduates Employed in the Field	Placement Rate % Employed in the Field
2020	14	13	10	3	30%
2021	9	3	3	3	100%

You may obtain from the institution a list of the employment positions determined to be in the field for which a student received education and training. Please refer to college catalog or program brochure. The number of 2021 Graduate(s) Employed in Field in includes 3 Graduate(s) that began their employment with that employer more than six months prior to their graduation date. The number of 2020 Graduate(s) Employed in Field in includes 2 Graduate(s) that began their employment with that employer more than six months prior to their graduation date. In each case the graduate attested a material benefit as a result of the completion of the program.

Gainfully Employed Categories

Part-time vs. Full-Time Employment

Calendar Year	Graduate Employed in the Field 20-29 Hours Per Week	Graduates Employed in the Field at Least 30 Hours Per Week	Total Graduates Employed in the Field
2020	0	3	3
2021	0	3	3

Single Position vs. Concurrent Aggregated Position

Calendar Year	Graduate Employed in the Field in a Single Position	Graduates Employed in the Field in Concurrent Aggregated Positions	Total Graduates Employed in the Field
2020	3	0	3
2021	3	0	3

Self-Employed/Freelance Positions

Calendar Year	Graduates Employed who are Self-Employed or Working Freelance	Total Graduates Employed in the Field
2020	0	3
2021	0	3

Institutional Employment

Calendar Year	Graduates Employed in the Field who are Employed by the Institution, an Employer Owned by the Institution, or an Employer who Shares Ownership with the Institution	Total Graduates Employed in the Field
2020	0	3
2021	0	3

Student's Initials	: Date:			
Initial only after y	ou have had sufficien	t time to read an	d understand	the information.

License Examination Passage Rates

Calendar Year	Number of Graduates Taking Exam	Number Who Passed First Available Exam	Number who Failed First Available Exam	Passage Rate
2020	N/A	N/A	N/A	N/A
2021	N/A	N/A	N/A	N/A

Licensure examination passage data is not available from the state agency administering the examination. We are unable to collect data from 3 graduates.

Student's	Initials	: Date:	
Initial only	after y	ou have had suf	ficient time to read and understand the information.

Salary and Wage Information

Annual Salary and Wages Reported for graduates employed in the field

Calendar Year	2020	2021
Graduates Available for Employment	10	3
Graduates Employed in Field	3	3
\$10,001 - \$15,000	0	0
\$15,001 - \$20,000	0	0
\$20,001 - \$25,000	0	0
\$25,001 - \$30,000	0	0
\$30,001 - \$35,000	0	0
\$35,001 - \$40,000	0	0
\$40,001 - \$45,000	0	0
\$45,001 - \$50,000	0	0
\$50,001 - \$55,000	0	0
\$55,001 - \$60,000	0	0
\$60,001 - \$65,000	0	0
\$65,001 - \$70,000	0	0
\$70,001 - \$75,000	0	0
\$75,001 or More	0	0
Salary Not Reported	3	3

A list of sources used to substantiate salary disclosures is available from the school. To obtain this list, please ask an institutional representative.

Student's Initials:	Date:	
Initial only after you	have had sufficient f	time to read and understand the information.



Cost of Educational Program

Student's Initials: Date: Initial only after you have had sufficient time to read and understand the information.	
Total Charges for the program for students completing on time in 2021: \$22,512 Total charges may be higher for students that do not complete on time.	
Total charges may be higher for students that do not complete on time.	
Total Charges for the program for students completing on time in 2020: \$58,888	



Federal Student Loan Debt

Calendar Year	Most recent three year cohort default rate, as reported by the United States Department of Education. 1	The percentage of enrolled students in 2021 and 2020 receiving federal student loans to pay for this program.		The average amount of federal student loan debt of 2021 and 2020 graduates who took out federal student loans at this institution.
2020	12.9%	83%	100%	\$16,931
2021	3.3%	89%	100%	\$15,827

⁽CDR). It shows the percentage of this school's students who were more than 270 days (9 months) behind on their federal student loans within three years of when the first payment was due. This is the most recent CDR reported by the U.S. Department of Education.

Student's Initials: Date:	
Initial only after you have had sufficient time to read and	I understand the information.
This fact sheet is filed with the Bureau for Private Postsecon information you may have relating to completion rates, place passage rates, this fact sheet contains the information as care	ement rates, starting salaries, or license exam
Any questions a student may have regarding this fact sheet the institution may be directed to the Bureau for Private Pos Suite 225, Sacramento, CA 95834, www.bppe.ca.gov, toll-fre (916) 263-1897.	tsecondary Education at 1747 N. Market Blvc
My signature below certifies that I have read and understand School Performance Fact Sheet was reviewed and discusse enrollment agreement.	
Student Name - Print	-
Student Signature	- Date
School Official	- Date
	Effective: 11/30/202



Definitions

- "Number of Students Who Began the Program" means the number of students who began a program who were scheduled to complete the program within 100% of the published program length within the reporting calendar year and excludes all students who cancelled during the cancellation period.
- "Students Available for Graduation" is the number of students who began the program minus the number of students who have died, been incarcerated, or been called to active military duty.
- "Number of On-time Graduates" is the number of students who completed the program within 100% of the published program length within the reporting calendar year.
- "On-time Completion Rate" is the number of on-time graduates divided by the number of students available for graduation.
- "150% Graduates" is the number of students who completed the program within 150% of the program length (includes on-time graduates).
- "150% Completion Rate" is the number of students who completed the program in the reported calendar year within 150% of the published program length, including on-time graduates, divided by the number of students available for graduation.
- "Graduates Available for Employment" means the number of graduates minus the number of graduates unavailable for employment.
- "Graduates Unavailable for Employment" means the graduates who, after graduation, die, become incarcerated, are called to active military duty, are international students that leave the United States or do not have a visa allowing employment in the United States, or are continuing their education in an accredited or bureau-approved postsecondary institution.
- "Graduates Employed in the Field" means graduates who beginning within six months after a student completes the applicable educational program are gainfully employed, whose employment has been reported, and for whom the institution has documented verification of employment. For occupations for which the state requires passing an examination, the six months period begins after the announcement of the examination results for the first examination available after a student completes an applicable educational program.
- "Placement Rate Employed in the Field" is calculated by dividing the number of graduates gainfully employed in the field by the number of graduates available for employment.
- "Number of Graduates Taking Exam" is the number of graduates who took the first available exam
 in the reported calendar year.
- "First Available Exam Date" is the date for the first available exam after a student completed a program.
- "Passage Rate" is calculated by dividing the number of graduates who passed the exam by the number of graduates who took the reported licensing exam.
- "Number Who Passed First Available Exam" is the number of graduates who took and passed the first available licensing exam after completing the program.
- "Salary" is as reported by graduate or graduate's employer.



• "No Salary Information Reported" is the number of graduates for whom, after making reasonable attempts, the school was not able to obtain salary information.



STUDENT'S RIGHT TO CANCEL

Students have the right to cancel the enrollment agreement and obtain a refund of charges paid through attendance at the first class session, or the seventh day after enrollment, whichever is later. If the student has received federal student financial aid funds, the student is entitled to a refund of monies not paid from federal student financial aid program funds.

Cancellation requests must be addressed to the Registrar and presented to Enrollment Services. The notice need not take a particular form but must be signed and dated, show that the applicant no longer wishes to enroll and include the student's contact information (name, address, phone number, email address). Cancellation requests may be hand delivered or submitted by U.S. Mail, email, or fax. If submitted by U.S. Mail, the cancellation is effective on the date postmarked.

Student Name - Print	
Student Signature	Date
School Official	



SCHOOL PERFORMANCE FACT SHEET

CALENDAR YEARS 2020 & 2021

Veterinary Technology - Associate of Science - (88 Weeks)

On-time Completion Rates (Graduation Rates)

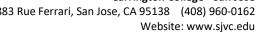
Calendar Year	Number of Students Who Began the Program	Students Available for Graduation	Number of On- Time Graduates	On-Time Completion Rate
2020	54	54	14	26%
2021	71	71	20	28%

Student's Initials:	Date: _		_	
Initial only after yo	u have had suffic	cient time to read	and understand	the information.

Students Completing Within 150% of Published Program Length

Calendar Year	Number of Students Who Began the Program	Students Available for Graduation	150% Graduates	150% Completion Rate
2018	81	81	31	38%
2019	79	79	31	39%
2020	54	54	14	26%
2021	71	71	28	39%

Student's Initials: _	Date:			
Initial only after you	ı have had sufficient t	ime to read and	understand th	ne information.





Job Placement Rates

Calendar Year	Number of Students Who Began the Program	Number of Graduates	Graduates Available for Employment	Graduates Employed in the Field	Placement Rate % Employed in the Field
2020	54	18	18	17	94%
2021	71	25	25	22	88%

You may obtain from the institution a list of the employment positions determined to be in the field for which a student received education and training. Please refer to college catalog or program brochure. The number of 2021 Graduate(s) Employed in Field in includes 11 Graduate(s) that began their employment with that employer more than six months prior to their graduation date. The number of 2020 Graduate(s) Employed in Field in includes 8 Graduate(s) that began their employment with that employer more than six months prior to their graduation date. In each case the graduate attested a material benefit as a result of the completion of the program.

Gainfully Employed Categories

Part-time vs. Full-Time Employment

Calendar Year	Graduate Employed in the Field 20-29 Hours Per Week	Graduates Employed in the Field at Least 30 Hours Per Week	Total Graduates Employed in the Field
2020	4	13	17
2021	0	22	22

Single Position vs. Concurrent Aggregated Position

Calendar Year	Graduate Employed in the Field in a Single Position	Graduates Employed in the Field in Concurrent Aggregated Positions	Total Graduates Employed in the Field
2020	17	0	17
2021	22	0	22



Self-Employed/Freelance Positions

Calendar Year	Graduates Employed who are Self-Employed or Working Freelance	Total Graduates Employed in the Field
2020	0	17
2021	0	22

Institutional Employment

Calendar Year	Graduates Employed in the Field who are Employed by the Institution, an Employer Owned by the Institution, or an Employer who Shares Ownership with the Institution	Total Graduates Employed in the Field
2020	0	17
2021	0	22

Student's Initials	: Date:			
Initial only after y	ou have had sufficien	t time to read an	d understand	the information.

License Examination Passage Rates

Calendar Year	Number of Graduates Taking Exam	Number Who Passed First Available Exam	Number who Failed First Available Exam	Passage Rate
2020	N/A	N/A	N/A	N/A
2021	N/A	N/A	N/A	N/A

Licensure examination passage data is not available from the state agency administering the examination. We are unable to collect data from 25 graduates.

Student's	Initials	: Date:	
Initial only	after y	ou have had suf	ficient time to read and understand the information.

Salary and Wage Information

Annual Salary and Wages Reported for graduates employed in the field

Calendar Year	2020	2021
Graduates Available for Employment	18	25
Graduates Employed in Field	17	22
\$10,001 - \$15,000	0	0
\$15,001 - \$20,000	1	0
\$20,001 - \$25,000	0	0
\$25,001 - \$30,000	0	0
\$30,001 - \$35,000	0	1
\$35,001 - \$40,000	0	0
\$40,001 - \$45,000	0	0
\$45,001 - \$50,000	0	0
\$50,001 - \$55,000	0	0
\$55,001 - \$60,000	0	0
\$60,001 - \$65,000	0	0
\$65,001 - \$70,000	0	0
\$70,001 - \$75,000	0	0
\$75,001 or More	0	0
Salary Not Reported	16	21

A list of sources used to substantiate salary disclosures is available from the school. To obtain this list, please ask an institutional representative.

Student's Initials:	Date:	
Initial only after you	have had sufficient f	time to read and understand the information.



Cost of Educational Program

Student's Initials: Initial only after you have	Date: had sufficient time to read and understand the information.
	er for students that do not complete on time.
Total Charges for the progra	am for students completing on time in 2021: \$36,919
Total charges may be higher	er for students that do not complete on time.
Total Charges for the progra	am for students completing on time in 2020: \$35,227

Page 5 of 9



Federal Student Loan Debt

Calendar Year	Most recent three year cohort default rate, as reported by the United States Department of Education. 1	The percentage of enrolled students in 2021 and 2020 receiving federal student loans to pay for this program.		The average amount of federal student loan debt of 2021 and 2020 graduates who took out federal student loans at this institution.
2020	12.9%	62%	89%	\$16,931
2020	12.070	0270	0070	Ψ10,001
2021	3.3%	51%	84%	\$15,827

recent CDR reported by the U.S. Department of Education.

Student's Initials: Date:	
Initial only after you have had sufficient time to read and	d understand the information.
This fact sheet is filed with the Bureau for Private Postsecon information you may have relating to completion rates, place passage rates, this fact sheet contains the information as care	ement rates, starting salaries, or license exam
Any questions a student may have regarding this fact sheet the institution may be directed to the Bureau for Private Pos Suite 225, Sacramento, CA 95834, www.bppe.ca.gov, toll-fre (916) 263-1897.	tsecondary Education at 1747 N. Market Blvd
My signature below certifies that I have read and understand School Performance Fact Sheet was reviewed and discusse enrollment agreement.	
Student Name - Print	-
Student Signature	 Date
School Official	- Date
	Effective: 11/30/202



Definitions

- "Number of Students Who Began the Program" means the number of students who began a program who were scheduled to complete the program within 100% of the published program length within the reporting calendar year and excludes all students who cancelled during the cancellation period.
- "Students Available for Graduation" is the number of students who began the program minus the number of students who have died, been incarcerated, or been called to active military duty.
- "Number of On-time Graduates" is the number of students who completed the program within 100% of the published program length within the reporting calendar year.
- "On-time Completion Rate" is the number of on-time graduates divided by the number of students available for graduation.
- "150% Graduates" is the number of students who completed the program within 150% of the program length (includes on-time graduates).
- "150% Completion Rate" is the number of students who completed the program in the reported calendar year within 150% of the published program length, including on-time graduates, divided by the number of students available for graduation.
- "Graduates Available for Employment" means the number of graduates minus the number of graduates unavailable for employment.
- "Graduates Unavailable for Employment" means the graduates who, after graduation, die, become incarcerated, are called to active military duty, are international students that leave the United States or do not have a visa allowing employment in the United States, or are continuing their education in an accredited or bureau-approved postsecondary institution.
- "Graduates Employed in the Field" means graduates who beginning within six months after a student completes the applicable educational program are gainfully employed, whose employment has been reported, and for whom the institution has documented verification of employment. For occupations for which the state requires passing an examination, the six months period begins after the announcement of the examination results for the first examination available after a student completes an applicable educational program.
- "Placement Rate Employed in the Field" is calculated by dividing the number of graduates gainfully employed in the field by the number of graduates available for employment.
- "Number of Graduates Taking Exam" is the number of graduates who took the first available exam
 in the reported calendar year.
- "First Available Exam Date" is the date for the first available exam after a student completed a program.
- "Passage Rate" is calculated by dividing the number of graduates who passed the exam by the number of graduates who took the reported licensing exam.
- "Number Who Passed First Available Exam" is the number of graduates who took and passed the first available licensing exam after completing the program.
- "Salary" is as reported by graduate or graduate's employer.



 "No Salary Information Reported" is the number of graduates for whom, after making reasonable attempts, the school was not able to obtain salary information.



STUDENT'S RIGHT TO CANCEL

Students have the right to cancel the enrollment agreement and obtain a refund of charges paid through attendance at the first class session, or the seventh day after enrollment, whichever is later. If the student has received federal student financial aid funds, the student is entitled to a refund of monies not paid from federal student financial aid program funds.

Cancellation requests must be addressed to the Registrar and presented to Enrollment Services. The notice need not take a particular form but must be signed and dated, show that the applicant no longer wishes to enroll and include the student's contact information (name, address, phone number, email address). Cancellation requests may be hand delivered or submitted by U.S. Mail, email, or fax. If submitted by U.S. Mail, the cancellation is effective on the date postmarked.

Student Name - Print	
Student Signature	Date
School Official	



SCHOOL PERFORMANCE FACT SHEET

CALENDAR YEARS 2020 & 2021

Dental Assisting - Certificate - (36 Weeks)

On-time Completion Rates (Graduation Rates)

Calendar Year	Number of Students Who Began the Program	Students Available for Graduation	Number of On- Time Graduates	On-Time Completion Rate
2020	41	41	12	29%
2021	58	58	38	66%

Student's Initials	s: Date: ˌ			
Initial only after	you have had suff	icient time to read and	l understand	the information.

Students Completing Within 150% of Published Program Length

Calendar Year	Number of Students Who Began the Program	Students Available for Graduation	150% Graduates	150% Completion Rate
2020	41	41	26	63%
2021	58	58	47	81%

Student's Initials	s: Date:		
Initial only after	you have had sufficient ti	ime to read and understand the infor	mation.



Job Placement Rates

Calendar Year	Number of Students Who Began the Program	Number of Graduates	Graduates Available for Employment	Graduates Employed in the Field	Placement Rate % Employed in the Field
2020	41	31	30	22	73%
2021	58	47	46	39	85%

You may obtain from the institution a list of the employment positions determined to be in the field for which a student received education and training. Please refer to college catalog or program brochure. The number of 2020 Graduate(s) Employed in Field in includes 2 Graduate(s) that began their employment with that employer more than six months prior to their graduation date. In each case the graduate attested a material benefit as a result of the completion of the program.

Gainfully Employed Categories

Part-time vs. Full-Time Employment

Calendar Year	Graduate Employed in the Field 20-29 Hours Per Week	Graduates Employed in the Field at Least 30 Hours Per Week	Total Graduates Employed in the Field
2020	3	19	22
2021	4	35	39

Single Position vs. Concurrent Aggregated Position

Calendar Year	Graduate Employed in the Field in a Single Position	Graduates Employed in the Field in Concurrent Aggregated Positions	Total Graduates Employed in the Field
2020	22	0	22
2021	37	2	39



Self-Employed/Freelance Positions

Calendar Year	Graduates Employed who are Self-Employed or Working Freelance	Total Graduates Employed in the Field
2020	0	22
2021	0	39

Institutional Employment

Calendar Year	Graduates Employed in the Field who are Employed by the Institution, an Employer Owned by the Institution, or an Employer who Shares Ownership with the Institution	Total Graduates Employed in the Field
2020	0	22
2021	0	39

Student's Initials	: Date:			
Initial only after y	ou have had sufficien	t time to read and	d understand	the information.

License Examination Passage Rates

Calendar Year	Number of Graduates Taking Exam	Number Who Passed First Available Exam	Number who Failed First Available Exam	Passage Rate
2020	N/A	N/A	N/A	N/A
2021	N/A	N/A	N/A	N/A

Licensure examination passage data is not available from the state agency administering the examination. We are unable to collect data from 47 graduates.

Student's	Initials	: Date:	
Initial only	after y	ou have had suf	ficient time to read and understand the information.



Salary and Wage Information

Annual Salary and Wages Reported for graduates employed in the field

Calendar Year	2020	2021
Graduates Available for Employment	30	46
Graduates Employed in Field	22	39
\$10,001 - \$15,000	0	0
\$15,001 - \$20,000	2	1
\$20,001 - \$25,000	1	0
\$25,001 - \$30,000	2	0
\$30,001 - \$35,000	8	6
\$35,001 - \$40,000	7	3
\$40,001 - \$45,000	2	2
\$45,001 - \$50,000	0	0
\$50,001 - \$55,000	0	0
\$55,001 - \$60,000	0	0
\$60,001 - \$65,000	0	0
\$65,001 - \$70,000	0	0
\$70,001 - \$75,000	0	0
\$75,001 or More	0	0
Salary Not Reported	0	27

A list of sources used to substantiate salary disclosures is available from the school. To obtain this list, please ask an institutional representative.

Student's Initials	: Date:	
Initial only after y	ou have had sufficient time	to read and understand the information.

15555 E 14th Street, Suite 500, San Leandro, CA 94578 (510) 276-3888

Website: www.sjvc.edu

Cost of Educational Program

Total Charges for the program for students completing on time in 2020: \$20,402 Total charges may be higher for students that do not complete on time. Total Charges for the program for students completing on time in 2021: \$20,831 Total charges may be higher for students that do not complete on time.

Student's Initials:	Date:
Initial only after you have ha	ad sufficient time to read and understand the information.

Page 5 of 9



15555 E 14th Street, Suite 500, San Leandro, CA 94578 (510) 276-3888 Website: www.sjvc.edu

Federal Student Loan Debt

Calendar Year	Most recent three year cohort default rate, as reported by the United States Department of Education. 1	The percentage of enrolled students in 2021 and 2020 receiving federal student loans to pay for this program.		The average amount of federal student loan debt of 2021 and 2020 graduates who took out federal student loans at this institution.
2020	12.9%	68%	97%	\$11,729
2021	3.3%	74%	89%	\$11,967

¹The percentage of students who defaulted on their federal student loans is called the Cohort Default Rate (CDR). It shows the percentage of this school's students who were more than 270 days (9 months) behind on their federal student loans within three years of when the first payment was due. This is the most recent CDR reported by the U.S. Department of Education.

Date:

Initial only after you have had sufficient time to read and	understand the information.
This fact sheet is filed with the Bureau for Private Postsecond information you may have relating to completion rates, place passage rates, this fact sheet contains the information as call	ment rates, starting salaries, or license exam
Any questions a student may have regarding this fact sheet the institution may be directed to the Bureau for Private Post Suite 225, Sacramento, CA 95834, www.bppe.ca.gov, toll-fre (916) 263-1897.	secondary Education at 1747 N. Market Blvd
My signature below certifies that I have read and understand School Performance Fact Sheet was reviewed and discusse enrollment agreement.	
Student Name - Print	
Student Signature	Date
School Official	Date
	Effective: 11/30/202

Student's Initials:



Definitions

- "Number of Students Who Began the Program" means the number of students who began a program who were scheduled to complete the program within 100% of the published program length within the reporting calendar year and excludes all students who cancelled during the cancellation period.
- "Students Available for Graduation" is the number of students who began the program minus the number of students who have died, been incarcerated, or been called to active military duty.
- "Number of On-time Graduates" is the number of students who completed the program within 100% of the published program length within the reporting calendar year.
- "On-time Completion Rate" is the number of on-time graduates divided by the number of students available for graduation.
- "150% Graduates" is the number of students who completed the program within 150% of the program length (includes on-time graduates).
- "150% Completion Rate" is the number of students who completed the program in the reported calendar year within 150% of the published program length, including on-time graduates, divided by the number of students available for graduation.
- "Graduates Available for Employment" means the number of graduates minus the number of graduates unavailable for employment.
- "Graduates Unavailable for Employment" means the graduates who, after graduation, die, become incarcerated, are called to active military duty, are international students that leave the United States or do not have a visa allowing employment in the United States, or are continuing their education in an accredited or bureau-approved postsecondary institution.
- "Graduates Employed in the Field" means graduates who beginning within six months after a student completes the applicable educational program are gainfully employed, whose employment has been reported, and for whom the institution has documented verification of employment. For occupations for which the state requires passing an examination, the six months period begins after the announcement of the examination results for the first examination available after a student completes an applicable educational program.
- "Placement Rate Employed in the Field" is calculated by dividing the number of graduates gainfully employed in the field by the number of graduates available for employment.
- "Number of Graduates Taking Exam" is the number of graduates who took the first available exam
 in the reported calendar year.
- "First Available Exam Date" is the date for the first available exam after a student completed a program.
- "Passage Rate" is calculated by dividing the number of graduates who passed the exam by the number of graduates who took the reported licensing exam.
- "Number Who Passed First Available Exam" is the number of graduates who took and passed the first available licensing exam after completing the program.
- "Salary" is as reported by graduate or graduate's employer.

Effective: 11/30/2022





15555 E 14th Street, Suite 500, San Leandro, CA 94578 (510) 276-3888

Website: www.sjvc.edu

 "No Salary Information Reported" is the number of graduates for whom, after making reasonable attempts, the school was not able to obtain salary information.



STUDENT'S RIGHT TO CANCEL

Students have the right to cancel the enrollment agreement and obtain a refund of charges paid through attendance at the first class session, or the seventh day after enrollment, whichever is later. If the student has received federal student financial aid funds, the student is entitled to a refund of monies not paid from federal student financial aid program funds.

Cancellation requests must be addressed to the Registrar and presented to Enrollment Services. The notice need not take a particular form but must be signed and dated, show that the applicant no longer wishes to enroll and include the student's contact information (name, address, phone number, email address). Cancellation requests may be hand delivered or submitted by U.S. Mail, email, or fax. If submitted by U.S. Mail, the cancellation is effective on the date postmarked.

Student Name - Print	
Student Signature	 Date
School Official	



SCHOOL PERFORMANCE FACT SHEET

CALENDAR YEARS 2020 & 2021
Medical Assisting - Certificate - (36 Weeks)

On-time Completion Rates (Graduation Rates)

Calendar Year	Number of Students Who Began the Program	Students Available for Graduation	Number of On- Time Graduates	On-Time Completion Rate
2020	118	118	21	18%
2021	137	137	49	36%

Student's Initials	s: Date: ˌ			
Initial only after	you have had suff	icient time to read and	l understand	the information.

Students Completing Within 150% of Published Program Length

Calendar Year	Number of Students Who Began the Program	Students Available for Graduation	150% Graduates	150% Completion Rate
2020	118	118	49	42%
2021	137	137	69	50%

Student's Initials	s: Date:		
Initial only after	you have had sufficient ti	ime to read and understand the infor	mation.



Job Placement Rates

Calendar Year	Number of Students Who Began the Program	Number of Graduates	Graduates Available for Employment	Graduates Employed in the Field	Placement Rate % Employed in the Field
2020	118	56	54	30	56%
2021	137	84	79	50	63%

You may obtain from the institution a list of the employment positions determined to be in the field for which a student received education and training. Please refer to college catalog or program brochure. The number of 2021 Graduate(s) Employed in Field in includes 1 Graduate(s) that began their employment with that employer more than six months prior to their graduation date. In each case the graduate attested a material benefit as a result of the completion of the program.

Gainfully Employed Categories

Part-time vs. Full-Time Employment

Calendar Year	Graduate Employed in the Field 20-29 Hours Per Week	Graduates Employed in the Field at Least 30 Hours Per Week	Total Graduates Employed in the Field
2020	6	24	30
2021	2	48	50

Single Position vs. Concurrent Aggregated Position

Calendar Year	Graduate Employed in the Field in a Single Position	Graduates Employed in the Field in Concurrent Aggregated Positions	Total Graduates Employed in the Field
2020	30	0	30
2021	49	1	50



Self-Employed/Freelance Positions

Calendar Year	Graduates Employed who are Self-Employed or Working Freelance	Total Graduates Employed in the Field
2020	0	30
2021	0	50

Institutional Employment

Calendar Year	Graduates Employed in the Field who are Employed by the Institution, an Employer Owned by the Institution, or an Employer who Shares Ownership with the Institution	Total Graduates Employed in the Field
2020	0	30
2021	0	50

Student's Initials	: Date:			
Initial only after y	ou have had sufficien	t time to read and	d understand	the information.

License Examination Passage Rates

Calendar Year	Number of Graduates Taking Exam	Number Who Passed First Available Exam	Number who Failed First Available Exam	Passage Rate
2020	N/A	N/A	N/A	N/A
2021	N/A	N/A	N/A	N/A

Licensure examination passage data is not available from the state agency administering the examination. We are unable to collect data from 84 graduates.

Student's	Initials	: Date:	
Initial only	after y	ou have had suf	ficient time to read and understand the information.



Salary and Wage Information

Annual Salary and Wages Reported for graduates employed in the field

Calendar Year	2020	2021
Graduates Available for Employment	54	79
Graduates Employed in Field	30	50
\$10,001 - \$15,000	0	0
\$15,001 - \$20,000	5	0
\$20,001 - \$25,000	1	0
\$25,001 - \$30,000	4	2
\$30,001 - \$35,000	13	3
\$35,001 - \$40,000	0	5
\$40,001 - \$45,000	1	1
\$45,001 - \$50,000	0	1
\$50,001 - \$55,000	1	2
\$55,001 - \$60,000	0	0
\$60,001 - \$65,000	0	0
\$65,001 - \$70,000	0	0
\$70,001 - \$75,000	0	0
\$75,001 or More	0	0
Salary Not Reported	5	36

A list of sources used to substantiate salary disclosures is available from the school. To obtain this list, please ask an institutional representative.

Student's Initials	: Date:	
Initial only after y	ou have had sufficient time	to read and understand the information.



15555 E 14th Street, Suite 500, San Leandro, CA 94578 (510) 276-3888 Website: www.sjvc.edu

Cost of Educational Program

Total Charges for the program for students completing on time in 2020: \$18,858 Total charges may be higher for students that do not complete on time. Total Charges for the program for students completing on time in 2021: \$19,918 Total charges may be higher for students that do not complete on time.

Student's Initials:	Date:
Initial only after you have ha	ad sufficient time to read and understand the information.



Student's Initials:

Federal Student Loan Debt

Calendar Year	Most recent three year cohort default rate, as reported by the United States Department of Education. 1	The percentage of enrolled students in 2021 and 2020 receiving federal student loans to pay for this program.		The average amount of federal student loan debt of 2021 and 2020 graduates who took out federal student loans at this institution.
2020	12.9%	59%	86%	\$11,729
2021	3.3%	59%	88%	\$11,967

¹The percentage of students who defaulted on their federal student loans is called the Cohort Default Rate (CDR). It shows the percentage of this school's students who were more than 270 days (9 months) behind on their federal student loans within three years of when the first payment was due. This is the most recent CDR reported by the U.S. Department of Education.

Initial only after you have had sufficient time to read and	understand the information.
This fact sheet is filed with the Bureau for Private Postseconinformation you may have relating to completion rates, place passage rates, this fact sheet contains the information as call	ment rates, starting salaries, or license exam
Any questions a student may have regarding this fact sheet the institution may be directed to the Bureau for Private Post Suite 225, Sacramento, CA 95834, www.bppe.ca.gov, toll-fre (916) 263-1897.	tsecondary Education at 1747 N. Market Blvd
My signature below certifies that I have read and understand School Performance Fact Sheet was reviewed and discusse enrollment agreement.	
Student Name - Print	
Student Signature	Date
School Official	Date
	Effective: 11/30/202

©2022 Carrington College. All rights reserved

Date:



Definitions

- "Number of Students Who Began the Program" means the number of students who began a program who were scheduled to complete the program within 100% of the published program length within the reporting calendar year and excludes all students who cancelled during the cancellation period.
- "Students Available for Graduation" is the number of students who began the program minus the number of students who have died, been incarcerated, or been called to active military duty.
- "Number of On-time Graduates" is the number of students who completed the program within 100% of the published program length within the reporting calendar year.
- "On-time Completion Rate" is the number of on-time graduates divided by the number of students available for graduation.
- "150% Graduates" is the number of students who completed the program within 150% of the program length (includes on-time graduates).
- "150% Completion Rate" is the number of students who completed the program in the reported calendar year within 150% of the published program length, including on-time graduates, divided by the number of students available for graduation.
- "Graduates Available for Employment" means the number of graduates minus the number of graduates unavailable for employment.
- "Graduates Unavailable for Employment" means the graduates who, after graduation, die, become incarcerated, are called to active military duty, are international students that leave the United States or do not have a visa allowing employment in the United States, or are continuing their education in an accredited or bureau-approved postsecondary institution.
- "Graduates Employed in the Field" means graduates who beginning within six months after a student completes the applicable educational program are gainfully employed, whose employment has been reported, and for whom the institution has documented verification of employment. For occupations for which the state requires passing an examination, the six months period begins after the announcement of the examination results for the first examination available after a student completes an applicable educational program.
- "Placement Rate Employed in the Field" is calculated by dividing the number of graduates gainfully employed in the field by the number of graduates available for employment.
- "Number of Graduates Taking Exam" is the number of graduates who took the first available exam
 in the reported calendar year.
- "First Available Exam Date" is the date for the first available exam after a student completed a program.
- "Passage Rate" is calculated by dividing the number of graduates who passed the exam by the number of graduates who took the reported licensing exam.
- "Number Who Passed First Available Exam" is the number of graduates who took and passed the first available licensing exam after completing the program.
- "Salary" is as reported by graduate or graduate's employer.

Effective: 11/30/2022





15555 E 14th Street, Suite 500, San Leandro, CA 94578 (510) 276-3888

Website: www.sjvc.edu

 "No Salary Information Reported" is the number of graduates for whom, after making reasonable attempts, the school was not able to obtain salary information.

Page 8 of 9



STUDENT'S RIGHT TO CANCEL

Students have the right to cancel the enrollment agreement and obtain a refund of charges paid through attendance at the first class session, or the seventh day after enrollment, whichever is later. If the student has received federal student financial aid funds, the student is entitled to a refund of monies not paid from federal student financial aid program funds.

Cancellation requests must be addressed to the Registrar and presented to Enrollment Services. The notice need not take a particular form but must be signed and dated, show that the applicant no longer wishes to enroll and include the student's contact information (name, address, phone number, email address). Cancellation requests may be hand delivered or submitted by U.S. Mail, email, or fax. If submitted by U.S. Mail, the cancellation is effective on the date postmarked.

Student Name - Print	
Student Signature	Date
School Official	



SCHOOL PERFORMANCE FACT SHEET

CALENDAR YEARS 2020 & 2021

Medical Billing and Coding - Certificate - (36 Weeks)

On-time Completion Rates (Graduation Rates)

Calendar Year	Number of Students Who Began the Program	Students Available for Graduation	Number of On- Time Graduates	On-Time Completion Rate
2020	12	12	9	75%
2021	13	13	5	38%

Student's Initials: _	Date:			
Initial only after vou	u have had sufficient	time to read and	understand	the information.

Students Completing Within 150% of Published Program Length

Calendar Year	Number of Students Who Began the Program	Students Available for Graduation	150% Graduates	150% Completion Rate
2020	12	12	9	75%
2021	13	13	5	38%

Student's Ir	nitials	: Date:			
Initial only a	after y	ou have had sufficien	t time to read a	nd understand	the information.

Website: www.sjvc.edu

Job Placement Rates

Calendar Year	Number of Students Who Began the Program	Number of Graduates	Graduates Available for Employment	Graduates Employed in the Field	Placement Rate % Employed in the Field
2020	12	9	8	3	38%
2021	13	5	4	0	0%

You may obtain from the institution a list of the employment positions determined to be in the field for which a student received education and training. Please refer to college catalog or program brochure.

Gainfully Employed Categories

Part-time vs. Full-Time Employment

Calendar Year	Graduate Employed in the Field 20-29 Hours Per Week	Graduates Employed in the Field at Least 30 Hours Per Week	Total Graduates Employed in the Field
2020	0	3	3
2021	0	0	0

Single Position vs. Concurrent Aggregated Position

Calendar Year	Graduate Employed in the Field in a Single Position	Graduates Employed in the Field in Concurrent Aggregated Positions	Total Graduates Employed in the Field
2020	3	0	3
2021	0	0	0



Self-Employed/Freelance Positions

Calendar Year	Graduates Employed who are Self-Employed or Working Freelance	Total Graduates Employed in the Field
2020	0	3
2021	0	0

Institutional Employment

Calendar Year	Graduates Employed in the Field who are Employed by the Institution, an Employer Owned by the Institution, or an Employer who Shares Ownership with the Institution	Total Graduates Employed in the Field
2020	0	3
2021	0	0

Student's Initials	: Date:			
Initial only after y	ou have had sufficien	t time to read and	d understand	the information.

License Examination Passage Rates

Calendar Year	Number of Graduates Taking Exam	Number Who Passed First Available Exam	Number who Failed First Available Exam	Passage Rate
2020	N/A	N/A	N/A	N/A
2021	N/A	N/A	N/A	N/A

Licensure examination passage data is not available from the state agency administering the examination. We are unable to collect data from 5 graduates.

Student's	Initials	: Date:	
Initial only	after y	ou have had suf	ficient time to read and understand the information.



Salary and Wage Information

Annual Salary and Wages Reported for graduates employed in the field

Calendar Year	2020	2021
Graduates Available for Employment	8	4
Graduates Employed in Field	3	0
\$10,001 - \$15,000	0	0
\$15,001 - \$20,000	0	0
\$20,001 - \$25,000	0	0
\$25,001 - \$30,000	0	0
\$30,001 - \$35,000	2	0
\$35,001 - \$40,000	1	0
\$40,001 - \$45,000	0	0
\$45,001 - \$50,000	0	0
\$50,001 - \$55,000	0	0
\$55,001 - \$60,000	0	0
\$60,001 - \$65,000	0	0
\$65,001 - \$70,000	0	0
\$70,001 - \$75,000	0	0
\$75,001 or More	0	0
Salary Not Reported	0	0

A list of sources used to substantiate salary disclosures is available from the school. To obtain this list, please ask an institutional representative.

Student's Initials	: Date:	
Initial only after y	ou have had sufficient time	to read and understand the information.



Cost of Educational Program

Total Charges for the program for students completing on time in 2020: \$19,579 Total charges may be higher for students that do not complete on time. Total Charges for the program for students completing on time in 2021: \$19,918 Total charges may be higher for students that do not complete on time.

Student's Initials:	Date:
Initial only after you have h	ad sufficient time to read and understand the information.

Page 5 of 9



Student's Initials:

15555 E 14th Street, Suite 500, San Leandro, CA 94578 (510) 276-3888 Website: www.sjvc.edu

Federal Student Loan Debt

Calendar Year	Most recent three year cohort default rate, as reported by the United States Department of Education. 1	The percentage of enrolled students in 2021 and 2020 receiving federal student loans to pay for this program.		The average amount of federal student loan debt of 2021 and 2020 graduates who took out federal student loans at this institution.
2020	12.9%	72%	89%	\$11,729
2021	3.3%	57%	100%	\$11,967

¹The percentage of students who defaulted on their federal student loans is called the Cohort Default Rate (CDR). It shows the percentage of this school's students who were more than 270 days (9 months) behind on their federal student loans within three years of when the first payment was due. This is the most recent CDR reported by the U.S. Department of Education.

Date:

Initial only after you have had sufficient time to read and	understand the information.
This fact sheet is filed with the Bureau for Private Postsecon information you may have relating to completion rates, place passage rates, this fact sheet contains the information as ca	ment rates, starting salaries, or license exam
Any questions a student may have regarding this fact sheet the institution may be directed to the Bureau for Private Pos Suite 225, Sacramento, CA 95834, www.bppe.ca.gov, toll-fre (916) 263-1897.	tsecondary Education at 1747 N. Market Blvd
My signature below certifies that I have read and understand School Performance Fact Sheet was reviewed and discusse enrollment agreement.	
Student Name - Print	
Student Signature	Date
School Official	Date
	Effective: 11/30/202



Definitions

- "Number of Students Who Began the Program" means the number of students who began a program who were scheduled to complete the program within 100% of the published program length within the reporting calendar year and excludes all students who cancelled during the cancellation period.
- "Students Available for Graduation" is the number of students who began the program minus the number of students who have died, been incarcerated, or been called to active military duty.
- "Number of On-time Graduates" is the number of students who completed the program within 100% of the published program length within the reporting calendar year.
- "On-time Completion Rate" is the number of on-time graduates divided by the number of students available for graduation.
- "150% Graduates" is the number of students who completed the program within 150% of the program length (includes on-time graduates).
- "150% Completion Rate" is the number of students who completed the program in the reported calendar year within 150% of the published program length, including on-time graduates, divided by the number of students available for graduation.
- "Graduates Available for Employment" means the number of graduates minus the number of graduates unavailable for employment.
- "Graduates Unavailable for Employment" means the graduates who, after graduation, die, become incarcerated, are called to active military duty, are international students that leave the United States or do not have a visa allowing employment in the United States, or are continuing their education in an accredited or bureau-approved postsecondary institution.
- "Graduates Employed in the Field" means graduates who beginning within six months after a student completes the applicable educational program are gainfully employed, whose employment has been reported, and for whom the institution has documented verification of employment. For occupations for which the state requires passing an examination, the six months period begins after the announcement of the examination results for the first examination available after a student completes an applicable educational program.
- "Placement Rate Employed in the Field" is calculated by dividing the number of graduates gainfully employed in the field by the number of graduates available for employment.
- "Number of Graduates Taking Exam" is the number of graduates who took the first available exam in the reported calendar year.
- "First Available Exam Date" is the date for the first available exam after a student completed a program.
- "Passage Rate" is calculated by dividing the number of graduates who passed the exam by the number of graduates who took the reported licensing exam.
- "Number Who Passed First Available Exam" is the number of graduates who took and passed the first available licensing exam after completing the program.
- "Salary" is as reported by graduate or graduate's employer.





15555 E 14th Street, Suite 500, San Leandro, CA 94578 (510) 276-3888

Website: www.sjvc.edu

 "No Salary Information Reported" is the number of graduates for whom, after making reasonable attempts, the school was not able to obtain salary information.



Website: www.sjvc.edu

STUDENT'S RIGHT TO CANCEL

Students have the right to cancel the enrollment agreement and obtain a refund of charges paid through attendance at the first class session, or the seventh day after enrollment, whichever is later. If the student has received federal student financial aid funds, the student is entitled to a refund of monies not paid from federal student financial aid program funds.

Cancellation requests must be addressed to the Registrar and presented to Enrollment Services. The notice need not take a particular form but must be signed and dated, show that the applicant no longer wishes to enroll and include the student's contact information (name, address, phone number, email address). Cancellation requests may be hand delivered or submitted by U.S. Mail, email, or fax. If submitted by U.S. Mail, the cancellation is effective on the date postmarked.

Student Name - Print	
Student Signature	Date
School Official	



SCHOOL PERFORMANCE FACT SHEET

CALENDAR YEARS 2020 & 2021
Pharmacy Technology - Certificate - (36 Weeks)

On-time Completion Rates (Graduation Rates)

Calendar Year	Number of Students Who Began the Program	Students Available for Graduation	Number of On- Time Graduates	On-Time Completion Rate
2020	11	11	2	18%
2021	17	17	1	6%

Student's Initials:	Date: _			
Initial only after vo	u have had suff	icient time to rea	ad and understand	d the information.

Students Completing Within 150% of Published Program Length

Calendar Year	Number of Students Who Began the Program	Students Available for Graduation	150% Graduates	150% Completion Rate
2020	11	11	5	45%
2021	17	17	6	35%

Student's Initia	ls: Date:	
Initial only after	r you have had suff	icient time to read and understand the information.



Job Placement Rates

Calendar Year	Number of Students Who Began the Program	Number of Graduates	Graduates Available for Employment	Graduates Employed in the Field	Placement Rate % Employed in the Field
2020	11	8	8	3	38%
2021	17	6	5	3	60%

You may obtain from the institution a list of the employment positions determined to be in the field for which a student received education and training. Please refer to college catalog or program brochure.

Gainfully Employed Categories

Part-time vs. Full-Time Employment

Calendar Year	Graduate Employed in the Field 20-29 Hours Per Week	Graduates Employed in the Field at Least 30 Hours Per Week	Total Graduates Employed in the Field
2020	0	3	3
2021	0	3	3

Single Position vs. Concurrent Aggregated Position

Calendar Year	Graduate Employed in the Field in a Single Position	Graduates Employed in the Field in Concurrent Aggregated Positions	Total Graduates Employed in the Field
2020	3	0	3
2021	3	0	3



Self-Employed/Freelance Positions

Calendar Year	Graduates Employed who are Self-Employed or Working Freelance	Total Graduates Employed in the Field
2020	0	3
2021	0	3

Institutional Employment

Calendar Year	Graduates Employed in the Field who are Employed by the Institution, an Employer Owned by the Institution, or an Employer who Shares Ownership with the Institution	Total Graduates Employed in the Field
2020	0	3
2021	0	3

Student's Initials	: Date:			
Initial only after y	ou have had sufficien	t time to read and	d understand	the information.

License Examination Passage Rates

Calendar Year	Number of Graduates Taking Exam	Number Who Passed First Available Exam	Number who Failed First Available Exam	Passage Rate
2020	N/A	N/A	N/A	N/A
2021	N/A	N/A	N/A	N/A

Licensure examination passage data is not available from the state agency administering the examination. We are unable to collect data from 6 graduates.

Student's	Initials	: Date:	
Initial only	after y	ou have had suf	ficient time to read and understand the information.

15555 E 14th Street, Suite 500, San Leandro, CA 94578 (510) 276-3888 Website: www.sjvc.edu

Salary and Wage Information

Annual Salary and Wages Reported for graduates employed in the field

Calendar Year	2020	2021
Graduates Available for Employment	8	5
Graduates Employed in Field	3	3
\$10,001 - \$15,000	0	0
\$15,001 - \$20,000	0	0
\$20,001 - \$25,000	0	0
\$25,001 - \$30,000	3	0
\$30,001 - \$35,000	0	0
\$35,001 - \$40,000	0	1
\$40,001 - \$45,000	0	0
\$45,001 - \$50,000	0	0
\$50,001 - \$55,000	0	0
\$55,001 - \$60,000	0	0
\$60,001 - \$65,000	0	0
\$65,001 - \$70,000	0	0
\$70,001 - \$75,000	0	0
\$75,001 or More	0	0
Salary Not Reported	0	2

A list of sources used to substantiate salary disclosures is available from the school. To obtain this list, please ask an institutional representative.

Student's Initials	: Date:	
Initial only after y	ou have had sufficient time	to read and understand the information.



15555 E 14th Street, Suite 500, San Leandro, CA 94578 (510) 276-3888

Website: www.sjvc.edu

Cost of Educational Program

Total Charges for the program for students completing on time in 2020: \$18,956 Total charges may be higher for students that do not complete on time. Total Charges for the program for students completing on time in 2021: \$19,918 Total charges may be higher for students that do not complete on time.

Student's Initials:	Date:
Initial only after you have ha	ad sufficient time to read and understand the information.



Student's Initials:

Federal Student Loan Debt

Calendar Year	Most recent three year cohort default rate, as reported by the United States Department of Education. 1	The percentage of enrolled students in 2021 and 2020 receiving federal student loans to pay for this program.		The average amount of federal student loan debt of 2021 and 2020 graduates who took out federal student loans at this institution.
2020	12.9%	67%	88%	\$11,729
2021	3.3%	72%	100%	\$11,967

¹The percentage of students who defaulted on their federal student loans is called the Cohort Default Rate (CDR). It shows the percentage of this school's students who were more than 270 days (9 months) behind on their federal student loans within three years of when the first payment was due. This is the most recent CDR reported by the U.S. Department of Education.

Date:

Initial only after you have had s	sufficient time to read and u	inderstand the information.
This fact sheet is filed with the Buinformation you may have relating passage rates, this fact sheet cor	g to completion rates, placem	ent rates, starting salaries, or license exam
the institution may be directed to	the Bureau for Private Postse	at have not been satisfactorily answered by econdary Education at 1747 N. Market Blvd telephone number (888) 370-7589 or by fa
, ,		nis School Performance Fact Sheet. The with a school official prior to signing an
Student Name - Print		
Student Signature		Date
School Official		Date
CC LEA PT CERT	Page 6 of 9	Effective: 11/30/202 ©2022 Carrington College. All rights reserve

15555 E 14th Street, Suite 500, San Leandro, CA 94578 (510) 276-3888 Website: www.sivc.edu

Definitions

- "Number of Students Who Began the Program" means the number of students who began a program who were scheduled to complete the program within 100% of the published program length within the reporting calendar year and excludes all students who cancelled during the cancellation period.
- "Students Available for Graduation" is the number of students who began the program minus the number of students who have died, been incarcerated, or been called to active military duty.
- "Number of On-time Graduates" is the number of students who completed the program within 100% of the published program length within the reporting calendar year.
- "On-time Completion Rate" is the number of on-time graduates divided by the number of students available for graduation.
- "150% Graduates" is the number of students who completed the program within 150% of the program length (includes on-time graduates).
- "150% Completion Rate" is the number of students who completed the program in the reported calendar year within 150% of the published program length, including on-time graduates, divided by the number of students available for graduation.
- "Graduates Available for Employment" means the number of graduates minus the number of graduates unavailable for employment.
- "Graduates Unavailable for Employment" means the graduates who, after graduation, die, become incarcerated, are called to active military duty, are international students that leave the United States or do not have a visa allowing employment in the United States, or are continuing their education in an accredited or bureau-approved postsecondary institution.
- "Graduates Employed in the Field" means graduates who beginning within six months after a student completes the applicable educational program are gainfully employed, whose employment has been reported, and for whom the institution has documented verification of employment. For occupations for which the state requires passing an examination, the six months period begins after the announcement of the examination results for the first examination available after a student completes an applicable educational program.
- "Placement Rate Employed in the Field" is calculated by dividing the number of graduates gainfully employed in the field by the number of graduates available for employment.
- "Number of Graduates Taking Exam" is the number of graduates who took the first available exam
 in the reported calendar year.
- "First Available Exam Date" is the date for the first available exam after a student completed a program.
- "Passage Rate" is calculated by dividing the number of graduates who passed the exam by the number of graduates who took the reported licensing exam.
- "Number Who Passed First Available Exam" is the number of graduates who took and passed the first available licensing exam after completing the program.
- "Salary" is as reported by graduate or graduate's employer.

Effective: 11/30/2022





15555 E 14th Street, Suite 500, San Leandro, CA 94578 (510) 276-3888

Website: www.sjvc.edu

 "No Salary Information Reported" is the number of graduates for whom, after making reasonable attempts, the school was not able to obtain salary information.



Website: www.sjvc.edu

STUDENT'S RIGHT TO CANCEL

Students have the right to cancel the enrollment agreement and obtain a refund of charges paid through attendance at the first class session, or the seventh day after enrollment, whichever is later. If the student has received federal student financial aid funds, the student is entitled to a refund of monies not paid from federal student financial aid program funds.

Cancellation requests must be addressed to the Registrar and presented to Enrollment Services. The notice need not take a particular form but must be signed and dated, show that the applicant no longer wishes to enroll and include the student's contact information (name, address, phone number, email address). Cancellation requests may be hand delivered or submitted by U.S. Mail, email, or fax. If submitted by U.S. Mail, the cancellation is effective on the date postmarked.

Student Name - Print	
Student Signature	Date
School Official	



SCHOOL PERFORMANCE FACT SHEET

CALENDAR YEARS 2020 & 2021

Veterinary Technology - Associate of Science - (88 Weeks)

On-time Completion Rates (Graduation Rates)

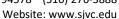
Calendar Year	Number of Students Who Began the Program	Students Available for Graduation	Number of On- Time Graduates	On-Time Completion Rate
2020	30	29	13	45%
2021	61	61	11	18%

Student's Initials:	Date: _		_	
Initial only after yo	u have had suffic	cient time to read	and understand	the information.

Students Completing Within 150% of Published Program Length

Calendar Year	Number of Students Who Began the Program	Students Available for Graduation	150% Graduates	150% Completion Rate
2018	60	60	29	48%
2019	51	51	22	43%
2020	30	29	18	62%
2021	61	61	17	28%

Student's Initials: _	Date:			
Initial only after you	ı have had sufficient t	ime to read and	understand th	ne information.





Job Placement Rates

Calendar Year	Number of Students Who Began the Program	Number of Graduates	Graduates Available for Employment	Graduates Employed in the Field	Placement Rate % Employed in the Field
2020	30	20	20	17	85%
2021	61	19	19	16	84%

You may obtain from the institution a list of the employment positions determined to be in the field for which a student received education and training. Please refer to college catalog or program brochure. The number of 2021 Graduate(s) Employed in Field in includes 6 Graduate(s) that began their employment with that employer more than six months prior to their graduation date. The number of 2020 Graduate(s) Employed in Field in includes 5 Graduate(s) that began their employment with that employer more than six months prior to their graduation date. In each case the graduate attested a material benefit as a result of the completion of the program.

Gainfully Employed Categories

Part-time vs. Full-Time Employment

Calendar Year	Graduate Employed in the Field 20-29 Hours Per Week	Graduates Employed in the Field at Least 30 Hours Per Week	Total Graduates Employed in the Field
2020	0	17	17
2021	2	14	16

Single Position vs. Concurrent Aggregated Position

Calendar Year	Graduate Employed in the Field in a Single Position	Graduates Employed in the Field in Concurrent Aggregated Positions	Total Graduates Employed in the Field
2020	17	0	17
2021	16	0	16



Self-Employed/Freelance Positions

Calendar Year	Graduates Employed who are Self-Employed or Working Freelance	Total Graduates Employed in the Field
2020	0	17
2021	0	16

Institutional Employment

Calendar Year	Graduates Employed in the Field who are Employed by the Institution, an Employer Owned by the Institution, or an Employer who Shares Ownership with the Institution	Total Graduates Employed in the Field
2020	0	17
2021	0	16

Student's Initials	: Date:			
Initial only after y	ou have had sufficien	t time to read an	d understand	the information.

License Examination Passage Rates

Calendar Year	Number of Graduates Taking Exam	Number Who Passed First Available Exam	Number who Failed First Available Exam	Passage Rate
2020	N/A	N/A	N/A	N/A
2021	N/A	N/A	N/A	N/A

Licensure examination passage data is not available from the state agency administering the examination. We are unable to collect data from 19 graduates.

Student's Initials	:: Date:	
Initial only after y	you have had sufficie	nt time to read and understand the information



Salary and Wage Information

Annual Salary and Wages Reported for graduates employed in the field

Calendar Year	2020	2021
Graduates Available for Employment	20	19
Graduates Employed in Field	17	16
\$10,001 - \$15,000	0	1
\$15,001 - \$20,000	0	1
\$20,001 - \$25,000	0	0
\$25,001 - \$30,000	4	1
\$30,001 - \$35,000	5	4
\$35,001 - \$40,000	4	2
\$40,001 - \$45,000	2	0
\$45,001 - \$50,000	1	0
\$50,001 - \$55,000	1	0
\$55,001 - \$60,000	0	0
\$60,001 - \$65,000	0	0
\$65,001 - \$70,000	0	0
\$70,001 - \$75,000	0	0
\$75,001 or More	0	0
Salary Not Reported	0	7

A list of sources used to substantiate salary disclosures is available from the school. To obtain this list, please ask an institutional representative.

Student's Initials:	Date:	
Initial only after you	have had sufficient f	time to read and understand the information.



15555 E 14th Street, Suite 500, San Leandro, CA 94578 (510) 276-3888

Website: www.sjvc.edu

Cost of Educational Program

Student's Initials: Initial only after you have I	Date: had sufficient time to read and understand the information.	
	am for students completing on time in 2021: \$36,919 r for students that do not complete on time.	
3 , 3	r for students that do not complete on time.	
0 1 0	am for students completing on time in 2020: \$35,227	



Student's Initials:

Federal Student Loan Debt

Calendar Year	Most recent three year cohort default rate, as reported by the United States Department of Education. 1	The percentage of enrolled students in 2021 and 2020 receiving federal student loans to pay for this program.		The average amount of federal student loan debt of 2021 and 2020 graduates who took out federal student loans at this institution.
2020	12.9%	64%	80%	\$11,729
2021	3.3%	65%	74%	\$11,967

¹The percentage of students who defaulted on their federal student loans is called the Cohort Default Rate (CDR). It shows the percentage of this school's students who were more than 270 days (9 months) behind on their federal student loans within three years of when the first payment was due. This is the most recent CDR reported by the U.S. Department of Education.

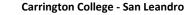
Date:

Initial only after you have had sufficient time to read and	understand the information.
This fact sheet is filed with the Bureau for Private Postsecon information you may have relating to completion rates, place passage rates, this fact sheet contains the information as ca	ment rates, starting salaries, or license exam
Any questions a student may have regarding this fact sheet the institution may be directed to the Bureau for Private Pos Suite 225, Sacramento, CA 95834, www.bppe.ca.gov, toll-fre (916) 263-1897.	tsecondary Education at 1747 N. Market Blvd
My signature below certifies that I have read and understand School Performance Fact Sheet was reviewed and discusse enrollment agreement.	
Student Name - Print	
Student Signature	Date
School Official	Date
	Effective: 11/30/202



Definitions

- "Number of Students Who Began the Program" means the number of students who began a program who were scheduled to complete the program within 100% of the published program length within the reporting calendar year and excludes all students who cancelled during the cancellation period.
- "Students Available for Graduation" is the number of students who began the program minus the number of students who have died, been incarcerated, or been called to active military duty.
- "Number of On-time Graduates" is the number of students who completed the program within 100% of the published program length within the reporting calendar year.
- "On-time Completion Rate" is the number of on-time graduates divided by the number of students available for graduation.
- "150% Graduates" is the number of students who completed the program within 150% of the program length (includes on-time graduates).
- "150% Completion Rate" is the number of students who completed the program in the reported calendar year within 150% of the published program length, including on-time graduates, divided by the number of students available for graduation.
- "Graduates Available for Employment" means the number of graduates minus the number of graduates unavailable for employment.
- "Graduates Unavailable for Employment" means the graduates who, after graduation, die, become incarcerated, are called to active military duty, are international students that leave the United States or do not have a visa allowing employment in the United States, or are continuing their education in an accredited or bureau-approved postsecondary institution.
- "Graduates Employed in the Field" means graduates who beginning within six months after a student completes the applicable educational program are gainfully employed, whose employment has been reported, and for whom the institution has documented verification of employment. For occupations for which the state requires passing an examination, the six months period begins after the announcement of the examination results for the first examination available after a student completes an applicable educational program.
- "Placement Rate Employed in the Field" is calculated by dividing the number of graduates gainfully employed in the field by the number of graduates available for employment.
- "Number of Graduates Taking Exam" is the number of graduates who took the first available exam in the reported calendar year.
- "First Available Exam Date" is the date for the first available exam after a student completed a program.
- "Passage Rate" is calculated by dividing the number of graduates who passed the exam by the number of graduates who took the reported licensing exam.
- "Number Who Passed First Available Exam" is the number of graduates who took and passed the first available licensing exam after completing the program.
- "Salary" is as reported by graduate or graduate's employer.





15555 E 14th Street, Suite 500, San Leandro, CA 94578 (510) 276-3888

Website: www.sjvc.edu

 "No Salary Information Reported" is the number of graduates for whom, after making reasonable attempts, the school was not able to obtain salary information.



Website: www.sjvc.edu

STUDENT'S RIGHT TO CANCEL

Students have the right to cancel the enrollment agreement and obtain a refund of charges paid through attendance at the first class session, or the seventh day after enrollment, whichever is later. If the student has received federal student financial aid funds, the student is entitled to a refund of monies not paid from federal student financial aid program funds.

Cancellation requests must be addressed to the Registrar and presented to Enrollment Services. The notice need not take a particular form but must be signed and dated, show that the applicant no longer wishes to enroll and include the student's contact information (name, address, phone number, email address). Cancellation requests may be hand delivered or submitted by U.S. Mail, email, or fax. If submitted by U.S. Mail, the cancellation is effective on the date postmarked.

Student Name - Print	
Student Signature	Date
School Official	



SCHOOL PERFORMANCE FACT SHEET

CALENDAR YEARS 2020 & 2021
Dental Assisting - Certificate - (36 Weeks)

On-time Completion Rates (Graduation Rates)

Calendar Year	Number of Students Who Began the Program	Students Available for Graduation	Number of On- Time Graduates	On-Time Completion Rate
2020	34	34	12	35%
2021	45	45	21	47%

Student's Initials	s: Date: ˌ			
Initial only after	you have had suff	icient time to read and	l understand	the information.

Students Completing Within 150% of Published Program Length

Calendar Year	Number of Students Who Began the Program	Students Available for Graduation	150% Graduates	150% Completion Rate
2020	34	34	23	68%
2021	45	45	26	58%

Student's Initi	als:	Date:	_	
Initial only aft	er you have ha	ad sufficient time to read	l and understand the inform	nation.



Job Placement Rates

Calendar Year	Number of Students Who Began the Program	Number of Graduates	Graduates Available for Employment	Graduates Employed in the Field	Placement Rate % Employed in the Field
2020	34	24	24	16	67%
2021	45	23	23	17	74%

You may obtain from the institution a list of the employment positions determined to be in the field for which a student received education and training. Please refer to college catalog or program brochure. The number of 2021 Graduate(s) Employed in Field in includes 1 Graduate(s) that began their employment with that employer more than six months prior to their graduation date. In each case the graduate attested a material benefit as a result of the completion of the program.

Gainfully Employed Categories

Part-time vs. Full-Time Employment

Calendar Year	Graduate Employed in the Field 20-29 Hours Per Week	Graduates Employed in the Field at Least 30 Hours Per Week	Total Graduates Employed in the Field
2020	1	15	16
2021	4	13	17

Single Position vs. Concurrent Aggregated Position

Calendar Year	Graduate Employed in the Field in a Single Position	Graduates Employed in the Field in Concurrent Aggregated Positions	Total Graduates Employed in the Field
2020	16	0	16
2021	17	0	17



Self-Employed/Freelance Positions

Calendar Year	Graduates Employed who are Self-Employed or Working Freelance	Total Graduates Employed in the Field
2020	0	16
2021	0	17

Institutional Employment

Calendar Year	Graduates Employed in the Field who are Employed by the Institution, an Employer Owned by the Institution, or an Employer who Shares Ownership with the Institution	Total Graduates Employed in the Field
2020	0	16
2021	0	17

Student's Initials	: Date:			
Initial only after y	ou have had sufficien	t time to read and	d understand	the information.

License Examination Passage Rates

Calendar Year	Number of Graduates Taking Exam	Number Who Passed First Available Exam	Number who Failed First Available Exam	Passage Rate
2020	N/A	N/A	N/A	N/A
2021	N/A	N/A	N/A	N/A

Licensure examination passage data is not available from the state agency administering the examination. We are unable to collect data from 23 graduates.

Student's	Initials	: Date:	
Initial only	after y	ou have had suf	ficient time to read and understand the information.

380 Civic Drive, Suite 300, Pleasant Hill, CA 94523 (925) 609-6650 Website: www.sjvc.edu

Salary and Wage Information

Annual Salary and Wages Reported for graduates employed in the field

Calendar Year	2020	2021
Graduates Available for Employment	24	23
Graduates Employed in Field	16	17
\$10,001 - \$15,000	1	0
\$15,001 - \$20,000	0	0
\$20,001 - \$25,000	0	1
\$25,001 - \$30,000	4	1
\$30,001 - \$35,000	4	3
\$35,001 - \$40,000	2	2
\$40,001 - \$45,000	2	0
\$45,001 - \$50,000	0	0
\$50,001 - \$55,000	0	0
\$55,001 - \$60,000	0	0
\$60,001 - \$65,000	0	0
\$65,001 - \$70,000	0	0
\$70,001 - \$75,000	0	0
\$75,001 or More	0	0
Salary Not Reported	3	10

A list of sources used to substantiate salary disclosures is available from the school. To obtain this list, please ask an institutional representative.

Student's Initials	: Date:	
Initial only after y	ou have had sufficient time	to read and understand the information.



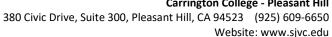
380 Civic Drive, Suite 300, Pleasant Hill, CA 94523 $\,$ (925) 609-6650 $\,$

Website: www.sjvc.edu

Cost of Educational Program

Total Charges for the program for students completing on time in 2020: \$20,402 Total charges may be higher for students that do not complete on time. Total Charges for the program for students completing on time in 2021: \$20,831 Total charges may be higher for students that do not complete on time.

Student's Initials:	Date:
Initial only after you have ha	ad sufficient time to read and understand the information.





Student's Initials: _____ Date: ____

Federal Student Loan Debt

Most recent three year cohort default rate, as reported by the United States Department of Education. 1	The percentage of enrolled students in 2021 and 2020 receiving federal student loans to pay for this program.		The average amount of federal student loan debt of 2021 and 2020 graduates who took out federal student loans at this institution.
12.9%	68%	79%	\$19,074
3.3%	61%	83%	\$18,130
	year cohort default rate, as reported by the United States Department of Education. 1	year cohort default rate, as reported by the United States Department of Education. 1	year cohort default rate, as reported by the United States Department of Education. 1

¹The percentage of students who defaulted on their federal student loans is called the Cohort Default Rate (CDR). It shows the percentage of this school's students who were more than 270 days (9 months) behind on their federal student loans within three years of when the first payment was due. This is the most recent CDR reported by the U.S. Department of Education.

Initial only after you have had sufficient time to read and	understand the information.
This fact sheet is filed with the Bureau for Private Postsecon- information you may have relating to completion rates, place passage rates, this fact sheet contains the information as cal	ment rates, starting salaries, or license exam
Any questions a student may have regarding this fact sheet the institution may be directed to the Bureau for Private Post Suite 225, Sacramento, CA 95834, www.bppe.ca.gov, toll-fre (916) 263-1897.	secondary Education at 1747 N. Market Blvd
My signature below certifies that I have read and understand School Performance Fact Sheet was reviewed and discusse enrollment agreement.	
Student Name - Print	
Student Signature	Date
School Official	Date
	Effective: 11/30/202



Definitions

- "Number of Students Who Began the Program" means the number of students who began a program who were scheduled to complete the program within 100% of the published program length within the reporting calendar year and excludes all students who cancelled during the cancellation period.
- "Students Available for Graduation" is the number of students who began the program minus the number of students who have died, been incarcerated, or been called to active military duty.
- "Number of On-time Graduates" is the number of students who completed the program within 100% of the published program length within the reporting calendar year.
- "On-time Completion Rate" is the number of on-time graduates divided by the number of students available for graduation.
- "150% Graduates" is the number of students who completed the program within 150% of the program length (includes on-time graduates).
- "150% Completion Rate" is the number of students who completed the program in the reported calendar year within 150% of the published program length, including on-time graduates, divided by the number of students available for graduation.
- "Graduates Available for Employment" means the number of graduates minus the number of graduates unavailable for employment.
- "Graduates Unavailable for Employment" means the graduates who, after graduation, die, become incarcerated, are called to active military duty, are international students that leave the United States or do not have a visa allowing employment in the United States, or are continuing their education in an accredited or bureau-approved postsecondary institution.
- "Graduates Employed in the Field" means graduates who beginning within six months after a student completes the applicable educational program are gainfully employed, whose employment has been reported, and for whom the institution has documented verification of employment. For occupations for which the state requires passing an examination, the six months period begins after the announcement of the examination results for the first examination available after a student completes an applicable educational program.
- "Placement Rate Employed in the Field" is calculated by dividing the number of graduates gainfully employed in the field by the number of graduates available for employment.
- "Number of Graduates Taking Exam" is the number of graduates who took the first available exam in the reported calendar year.
- "First Available Exam Date" is the date for the first available exam after a student completed a program.
- "Passage Rate" is calculated by dividing the number of graduates who passed the exam by the number of graduates who took the reported licensing exam.
- "Number Who Passed First Available Exam" is the number of graduates who took and passed the first available licensing exam after completing the program.
- "Salary" is as reported by graduate or graduate's employer.





380 Civic Drive, Suite 300, Pleasant Hill, CA 94523 (925) 609-6650

Website: www.sjvc.edu

 "No Salary Information Reported" is the number of graduates for whom, after making reasonable attempts, the school was not able to obtain salary information.



Website: www.sivc.edu

STUDENT'S RIGHT TO CANCEL

Students have the right to cancel the enrollment agreement and obtain a refund of charges paid through attendance at the first class session, or the seventh day after enrollment, whichever is later. If the student has received federal student financial aid funds, the student is entitled to a refund of monies not paid from federal student financial aid program funds.

Cancellation requests must be addressed to the Registrar and presented to Enrollment Services. The notice need not take a particular form but must be signed and dated, show that the applicant no longer wishes to enroll and include the student's contact information (name, address, phone number, email address). Cancellation requests may be hand delivered or submitted by U.S. Mail, email, or fax. If submitted by U.S. Mail, the cancellation is effective on the date postmarked.

Student Name - Print		
Student Signature	 Date	
School Official		



SCHOOL PERFORMANCE FACT SHEET

CALENDAR YEARS 2020 & 2021
Medical Assisting - Certificate - (36 Weeks)

On-time Completion Rates (Graduation Rates)

Calendar Year	Number of Students Who Began the Program	Students Available for Graduation	Number of On- Time Graduates	On-Time Completion Rate
2020	67	67	20	30%
2021	94	94	47	50%

Student's Initials	s: Date: ˌ			
Initial only after	you have had suff	icient time to read and	l understand	the information.

Students Completing Within 150% of Published Program Length

Calendar Year	Number of Students Who Began the Program	Students Available for Graduation	150% Graduates	150% Completion Rate
2020	67	67	39	58%
2021	94	94	58	62%

Student's Initi	als:	Date:	_	
Initial only aft	er you have ha	ad sufficient time to read	l and understand the inform	nation.

380 Civic Drive, Suite 300, Pleasant Hill, CA 94523 (925) 609-6650 Website: www.sjvc.edu

Job Placement Rates

Calendar Year	Number of Students Who Began the Program	Number of Graduates	Graduates Available for Employment	Graduates Employed in the Field	Placement Rate % Employed in the Field
2020	67	36	35	24	69%
2021	94	60	59	37	63%

You may obtain from the institution a list of the employment positions determined to be in the field for which a student received education and training. Please refer to college catalog or program brochure.

Gainfully Employed Categories

Part-time vs. Full-Time Employment

Calendar Year	Graduate Employed in the Field 20-29 Hours Per Week	Graduates Employed in the Field at Least 30 Hours Per Week	Total Graduates Employed in the Field
2020	4	20	24
2021	3	34	37

Single Position vs. Concurrent Aggregated Position

Calendar Year	Graduate Employed in the Field in a Single Position	Graduates Employed in the Field in Concurrent Aggregated Positions	Total Graduates Employed in the Field
2020	24	0	24
2021	36	1	37



Self-Employed/Freelance Positions

Calendar Year	Graduates Employed who are Self-Employed or Working Freelance	Total Graduates Employed in the Field
2020	0	24
2021	0	37

Institutional Employment

Calendar Year	Graduates Employed in the Field who are Employed by the Institution, an Employer Owned by the Institution, or an Employer who Shares Ownership with the Institution	Total Graduates Employed in the Field
2020	0	24
2021	0	37

Student's Initials	: Date:			
Initial only after y	ou have had sufficien	t time to read and	d understand	the information.

License Examination Passage Rates

Calendar Year	Number of Graduates Taking Exam	Number Who Passed First Available Exam	Number who Failed First Available Exam	Passage Rate
2020	N/A	N/A	N/A	N/A
2021	N/A	N/A	N/A	N/A

Licensure examination passage data is not available from the state agency administering the examination. We are unable to collect data from 60 graduates.

Student's	Initials	: Date:	
Initial only	after y	ou have had suf	ficient time to read and understand the information.



Salary and Wage Information

Annual Salary and Wages Reported for graduates employed in the field

Calendar Year	2020	2021
Graduates Available for Employment	35	59
Graduates Employed in Field	24	37
\$10,001 - \$15,000	1	0
\$15,001 - \$20,000	1	1
\$20,001 - \$25,000	1	1
\$25,001 - \$30,000	2	2
\$30,001 - \$35,000	8	5
\$35,001 - \$40,000	1	3
\$40,001 - \$45,000	1	2
\$45,001 - \$50,000	2	0
\$50,001 - \$55,000	0	0
\$55,001 - \$60,000	0	0
\$60,001 - \$65,000	0	0
\$65,001 - \$70,000	0	0
\$70,001 - \$75,000	0	0
\$75,001 or More	0	0
Salary Not Reported	7	23

A list of sources used to substantiate salary disclosures is available from the school. To obtain this list, please ask an institutional representative.

Student's Initials	: Date:	
Initial only after y	ou have had sufficient time	to read and understand the information.



380 Civic Drive, Suite 300, Pleasant Hill, CA 94523 (925) 609-6650

Website: www.sjvc.edu

Cost of Educational Program

Total Charges for the program for students completing on time in 2020: \$18,858 Total charges may be higher for students that do not complete on time. Total Charges for the program for students completing on time in 2021: \$19,918 Total charges may be higher for students that do not complete on time.

Student's Initials:	Date:
Initial only after you have ha	ad sufficient time to read and understand the information.



Federal Student Loan Debt

Calendar Year	Most recent three year cohort default rate, as reported by the United States Department of Education. 1	The percentage of enrolled students in 2021 and 2020 receiving federal student loans to pay for this program.		The average amount of federal student loan debt of 2021 and 2020 graduates who took out federal student loans at this institution.
2020	12.9%	60%	81%	\$19,074
2021	3.3%	59%	93%	\$18,130

¹The percentage of students who defaulted on their federal student loans is called the Cohort Default Rate (CDR). It shows the percentage of this school's students who were more than 270 days (9 months) behind on their federal student loans within three years of when the first payment was due. This is the most recent CDR reported by the U.S. Department of Education.

Date:

Initial only after you have had sufficient time to read and	understand the information.
This fact sheet is filed with the Bureau for Private Postsecon information you may have relating to completion rates, place passage rates, this fact sheet contains the information as ca	ment rates, starting salaries, or license exam
Any questions a student may have regarding this fact sheet the institution may be directed to the Bureau for Private Pos Suite 225, Sacramento, CA 95834, www.bppe.ca.gov, toll-fre (916) 263-1897.	tsecondary Education at 1747 N. Market Blvd
My signature below certifies that I have read and understand School Performance Fact Sheet was reviewed and discusse enrollment agreement.	
Student Name - Print	
Student Signature	Date
School Official	Date
	Effective: 11/30/202

Effective: 11/30/2022 ©2022 Carrington College. All rights reserved

Student's Initials:



Definitions

- "Number of Students Who Began the Program" means the number of students who began a program who were scheduled to complete the program within 100% of the published program length within the reporting calendar year and excludes all students who cancelled during the cancellation period.
- "Students Available for Graduation" is the number of students who began the program minus the number of students who have died, been incarcerated, or been called to active military duty.
- "Number of On-time Graduates" is the number of students who completed the program within 100% of the published program length within the reporting calendar year.
- "On-time Completion Rate" is the number of on-time graduates divided by the number of students available for graduation.
- "150% Graduates" is the number of students who completed the program within 150% of the program length (includes on-time graduates).
- "150% Completion Rate" is the number of students who completed the program in the reported calendar year within 150% of the published program length, including on-time graduates, divided by the number of students available for graduation.
- "Graduates Available for Employment" means the number of graduates minus the number of graduates unavailable for employment.
- "Graduates Unavailable for Employment" means the graduates who, after graduation, die, become incarcerated, are called to active military duty, are international students that leave the United States or do not have a visa allowing employment in the United States, or are continuing their education in an accredited or bureau-approved postsecondary institution.
- "Graduates Employed in the Field" means graduates who beginning within six months after a student completes the applicable educational program are gainfully employed, whose employment has been reported, and for whom the institution has documented verification of employment. For occupations for which the state requires passing an examination, the six months period begins after the announcement of the examination results for the first examination available after a student completes an applicable educational program.
- "Placement Rate Employed in the Field" is calculated by dividing the number of graduates gainfully employed in the field by the number of graduates available for employment.
- "Number of Graduates Taking Exam" is the number of graduates who took the first available exam in the reported calendar year.
- "First Available Exam Date" is the date for the first available exam after a student completed a program.
- "Passage Rate" is calculated by dividing the number of graduates who passed the exam by the number of graduates who took the reported licensing exam.
- "Number Who Passed First Available Exam" is the number of graduates who took and passed the first available licensing exam after completing the program.
- "Salary" is as reported by graduate or graduate's employer.





380 Civic Drive, Suite 300, Pleasant Hill, CA 94523 (925) 609-6650

Website: www.sjvc.edu

 "No Salary Information Reported" is the number of graduates for whom, after making reasonable attempts, the school was not able to obtain salary information.

Page 8 of 9



Website: www.sjvc.edu

STUDENT'S RIGHT TO CANCEL

Students have the right to cancel the enrollment agreement and obtain a refund of charges paid through attendance at the first class session, or the seventh day after enrollment, whichever is later. If the student has received federal student financial aid funds, the student is entitled to a refund of monies not paid from federal student financial aid program funds.

Cancellation requests must be addressed to the Registrar and presented to Enrollment Services. The notice need not take a particular form but must be signed and dated, show that the applicant no longer wishes to enroll and include the student's contact information (name, address, phone number, email address). Cancellation requests may be hand delivered or submitted by U.S. Mail, email, or fax. If submitted by U.S. Mail, the cancellation is effective on the date postmarked.

Student Name - Print	
Student Signature	 Date
School Official	

380 Civic Drive, Suite 300, Pleasant Hill, CA 94523 (925) 609-6650

Website: www.sjvc.edu

SCHOOL PERFORMANCE FACT SHEET

CALENDAR YEARS 2020 & 2021

Medical Billing and Coding - Certificate - (36 Weeks)

On-time Completion Rates (Graduation Rates)

Calendar Year	Number of Students Who Began the Program	Students Available for Graduation	Number of On- Time Graduates	On-Time Completion Rate
2020	0	N/A	N/A	N/A
2021	8	8	3	38%

Student's Initials	s: Date: _	
Initial only after y	you have had suffi	cient time to read and understand the information.

Students Completing Within 150% of Published Program Length

Calendar Year	Number of Students Who Began the Program	Students Available for Graduation	150% Graduates	150% Completion Rate
2020	0	N/A	N/A	N/A
2021	8	8	5	63%

Student's Initi	als:	Date:	_	
Initial only aft	er you have ha	ad sufficient time to read	l and understand the inform	nation.



Job Placement Rates

Calendar Year	Number of Students Who Began the Program	Number of Graduates	Graduates Available for Employment	Graduates Employed in the Field	Placement Rate % Employed in the Field
2020	0	0	N/A	N/A	N/A
2021	8	5	5	2	40%

You may obtain from the institution a list of the employment positions determined to be in the field for which a student received education and training. Please refer to college catalog or program brochure.

Gainfully Employed Categories

Part-time vs. Full-Time Employment

Calendar Year	Graduate Employed in the Field 20-29 Hours Per Week	Graduates Employed in the Field at Least 30 Hours Per Week	Total Graduates Employed in the Field
2020	N/A	N/A	N/A
2021	0	2	2

Single Position vs. Concurrent Aggregated Position

Calendar Year	Graduate Employed in the Field in a Single Position	Graduates Employed in the Field in Concurrent Aggregated Positions	Total Graduates Employed in the Field
2020	N/A	N/A	N/A
2021	2	0	2



Self-Employed/Freelance Positions

Calendar Year	Graduates Employed who are Self-Employed or Working Freelance	Total Graduates Employed in the Field	
2020	N/A	N/A	
2021	0	2	

Institutional Employment

Calendar Year	Graduates Employed in the Field who are Employed by the Institution, an Employer Owned by the Institution, or an Employer who Shares Ownership with the Institution	Total Graduates Employed in the Field
2020	N/A	N/A
2021	0	2

Student's Initials	: Date:			
Initial only after y	ou have had sufficien	t time to read and	d understand	the information.

License Examination Passage Rates

Calendar Year	Number of Graduates Taking Exam	Number Who Passed First Available Exam	Number who Failed First Available Exam	Passage Rate
2020	N/A	N/A	N/A	N/A
2021	N/A	N/A	N/A	N/A

Licensure examination passage data is not available from the state agency administering the examination. We are unable to collect data from 5 graduates.

Student's	Initials	: Date: _	
Initial only	after y	ou have had suffi	cient time to read and understand the information.



Salary and Wage Information

Annual Salary and Wages Reported for graduates employed in the field

Calendar Year	2020	2021
Graduates Available for Employment	N/A	5
Graduates Employed in Field	N/A	2
\$10,001 - \$15,000	N/A	0
\$15,001 - \$20,000	N/A	0
\$20,001 - \$25,000	N/A	0
\$25,001 - \$30,000	N/A	0
\$30,001 - \$35,000	N/A	2
\$35,001 - \$40,000	N/A	0
\$40,001 - \$45,000	N/A	0
\$45,001 - \$50,000	N/A	0
\$50,001 - \$55,000	N/A	0
\$55,001 - \$60,000	N/A	0
\$60,001 - \$65,000	N/A	0
\$65,001 - \$70,000	N/A	0
\$70,001 - \$75,000	N/A	0
\$75,001 or More	N/A	0
Salary Not Reported	N/A	0

A list of sources used to substantiate salary disclosures is available from the school. To obtain this list, please ask an institutional representative.

Student's	Initials	:: Date:	
Initial only	after y	ou have had suff	ficient time to read and understand the information.



380 Civic Drive, Suite 300, Pleasant Hill, CA 94523 (925) 609-6650

Website: www.sjvc.edu

Cost of Educational Program

Total Charges for the program for students completing on time in 2020: \$19,579 Total charges may be higher for students that do not complete on time. Total Charges for the program for students completing on time in 2021: \$19,918 Total charges may be higher for students that do not complete on time.

Student's Initials:	Date:
Initial only after you have ha	ad sufficient time to read and understand the information.





Federal Student Loan Debt

Calendar Year	Most recent three year cohort default rate, as reported by the United States Department of Education. 1	The percentage of enrolled students in 2021 and 2020 receiving federal student loans to pay for this program.		The average amount of federal student loan debt of 2021 and 2020 graduates who took out federal student loans at this institution.
2020	12.9%	20%	N/A	\$19,074
2020	12.370	20 /0	IN/A	φ19,0 <i>14</i>
2020	3.3%	100%	100%	\$18,130

The percentage of students who defaulted on their federal student loans is called the Cohort Default Rate (CDR). It shows the percentage of this school's students who were more than 270 days (9 months) behind on their federal student loans within three years of when the first payment was due. This is the most recent CDR reported by the U.S. Department of Education.

Date:

Initial only after you have had sufficient time to read and	understand the information.
This fact sheet is filed with the Bureau for Private Postsecond information you may have relating to completion rates, place passage rates, this fact sheet contains the information as call	ment rates, starting salaries, or license exam
Any questions a student may have regarding this fact sheet the institution may be directed to the Bureau for Private Post Suite 225, Sacramento, CA 95834, www.bppe.ca.gov, toll-fre (916) 263-1897.	secondary Education at 1747 N. Market Blvd
My signature below certifies that I have read and understand School Performance Fact Sheet was reviewed and discusse enrollment agreement.	
Student Name - Print	
Student Signature	Date
School Official	Date
	Effective: 11/30/202

Student's Initials:



Definitions

- "Number of Students Who Began the Program" means the number of students who began a program who were scheduled to complete the program within 100% of the published program length within the reporting calendar year and excludes all students who cancelled during the cancellation period.
- "Students Available for Graduation" is the number of students who began the program minus the number of students who have died, been incarcerated, or been called to active military duty.
- "Number of On-time Graduates" is the number of students who completed the program within 100% of the published program length within the reporting calendar year.
- "On-time Completion Rate" is the number of on-time graduates divided by the number of students available for graduation.
- "150% Graduates" is the number of students who completed the program within 150% of the program length (includes on-time graduates).
- "150% Completion Rate" is the number of students who completed the program in the reported calendar year within 150% of the published program length, including on-time graduates, divided by the number of students available for graduation.
- "Graduates Available for Employment" means the number of graduates minus the number of graduates unavailable for employment.
- "Graduates Unavailable for Employment" means the graduates who, after graduation, die, become incarcerated, are called to active military duty, are international students that leave the United States or do not have a visa allowing employment in the United States, or are continuing their education in an accredited or bureau-approved postsecondary institution.
- "Graduates Employed in the Field" means graduates who beginning within six months after a student completes the applicable educational program are gainfully employed, whose employment has been reported, and for whom the institution has documented verification of employment. For occupations for which the state requires passing an examination, the six months period begins after the announcement of the examination results for the first examination available after a student completes an applicable educational program.
- "Placement Rate Employed in the Field" is calculated by dividing the number of graduates gainfully employed in the field by the number of graduates available for employment.
- "Number of Graduates Taking Exam" is the number of graduates who took the first available exam
 in the reported calendar year.
- "First Available Exam Date" is the date for the first available exam after a student completed a program.
- "Passage Rate" is calculated by dividing the number of graduates who passed the exam by the number of graduates who took the reported licensing exam.
- "Number Who Passed First Available Exam" is the number of graduates who took and passed the first available licensing exam after completing the program.
- "Salary" is as reported by graduate or graduate's employer.





380 Civic Drive, Suite 300, Pleasant Hill, CA 94523 $\,$ (925) 609-6650 $\,$

Website: www.sjvc.edu

 "No Salary Information Reported" is the number of graduates for whom, after making reasonable attempts, the school was not able to obtain salary information.



Website: www.sivc.edu

STUDENT'S RIGHT TO CANCEL

Students have the right to cancel the enrollment agreement and obtain a refund of charges paid through attendance at the first class session, or the seventh day after enrollment, whichever is later. If the student has received federal student financial aid funds, the student is entitled to a refund of monies not paid from federal student financial aid program funds.

Cancellation requests must be addressed to the Registrar and presented to Enrollment Services. The notice need not take a particular form but must be signed and dated, show that the applicant no longer wishes to enroll and include the student's contact information (name, address, phone number, email address). Cancellation requests may be hand delivered or submitted by U.S. Mail, email, or fax. If submitted by U.S. Mail, the cancellation is effective on the date postmarked.

Student Name - Print	
Student Signature	 Date
School Official	



SCHOOL PERFORMANCE FACT SHEET

CALENDAR YEARS 2020 & 2021
Pharmacy Technology - Certificate - (36 Weeks)

On-time Completion Rates (Graduation Rates)

Calendar Year	Number of Students Who Began the Program	Students Available for Graduation	Number of On- Time Graduates	On-Time Completion Rate
2020	14	14	6	43%
2021	14	14	8	57%

Student's Initials	s: Date: ˌ			
Initial only after	you have had suff	icient time to read and	l understand	the information.

Students Completing Within 150% of Published Program Length

Calendar Year	Number of Students Who Began the Program	Students Available for Graduation	150% Graduates	150% Completion Rate
2020	14	14	7	50%
2021	14	14	9	64%

Student's Ir	nitials	: Date:			
Initial only a	after y	ou have had sufficien	t time to read a	nd understand	the information.

380 Civic Drive, Suite 300, Pleasant Hill, CA 94523 (925) 609-6650 Website: www.sjvc.edu

Job Placement Rates

Calendar Year	Number of Students Who Began the Program	Number of Graduates	Graduates Available for Employment	Graduates Employed in the Field	Placement Rate % Employed in the Field
2020	14	7	5	1	20%
2021	14	10	10	6	60%

You may obtain from the institution a list of the employment positions determined to be in the field for which a student received education and training. Please refer to college catalog or program brochure.

Gainfully Employed Categories

Part-time vs. Full-Time Employment

Calendar Year	Graduate Employed in the Field 20-29 Hours Per Week	Graduates Employed in the Field at Least 30 Hours Per Week	Total Graduates Employed in the Field
2020	1	0	1
2021	1	5	6

Single Position vs. Concurrent Aggregated Position

Calendar Year	Graduate Employed in the Field in a Single Position	Graduates Employed in the Field in Concurrent Aggregated Positions	Total Graduates Employed in the Field
2020	1	0	1
2021	6	0	6



Self-Employed/Freelance Positions

Calendar Year	Graduates Employed who are Self-Employed or Working Freelance	Total Graduates Employed in the Field
2020	0	1
2021	0	6

Institutional Employment

Calendar Year	Graduates Employed in the Field who are Employed by the Institution, an Employer Owned by the Institution, or an Employer who Shares Ownership with the Institution	Total Graduates Employed in the Field
2020	0	1
2021	0	6

Student's Initials	: Date:			
Initial only after y	ou have had sufficien	t time to read and	d understand	the information.

License Examination Passage Rates

Calendar Year	Number of Graduates Taking Exam	Number Who Passed First Available Exam	Number who Failed First Available Exam	Passage Rate
2020	N/A	N/A	N/A	N/A
2021	N/A	N/A	N/A	N/A

Licensure examination passage data is not available from the state agency administering the examination. We are unable to collect data from 10 graduates.

Student's	Initials	: Date:	
Initial only	after y	ou have had suf	ficient time to read and understand the information.



Salary and Wage Information

Annual Salary and Wages Reported for graduates employed in the field

Calendar Year	2020	2021
Graduates Available for Employment	5	10
Graduates Employed in Field	1	6
\$10,001 - \$15,000	0	0
\$15,001 - \$20,000	1	1
\$20,001 - \$25,000	0	0
\$25,001 - \$30,000	0	2
\$30,001 - \$35,000	0	1
\$35,001 - \$40,000	0	0
\$40,001 - \$45,000	0	0
\$45,001 - \$50,000	0	0
\$50,001 - \$55,000	0	0
\$55,001 - \$60,000	0	0
\$60,001 - \$65,000	0	0
\$65,001 - \$70,000	0	0
\$70,001 - \$75,000	0	0
\$75,001 or More	0	0
Salary Not Reported	0	2

A list of sources used to substantiate salary disclosures is available from the school. To obtain this list, please ask an institutional representative.

Student's	Initials	:: Date:	
Initial only	after y	ou have had suff	ficient time to read and understand the information.



380 Civic Drive, Suite 300, Pleasant Hill, CA $94523 \quad (925) \ 609\text{-}6650$

Website: www.sjvc.edu

Cost of Educational Program

Total Charges for the program for students completing on time in 2020: \$18,956 Total charges may be higher for students that do not complete on time. Total Charges for the program for students completing on time in 2021: \$19,918 Total charges may be higher for students that do not complete on time.

Student's Initials:	Date:
Initial only after you have ha	ad sufficient time to read and understand the information.



380 Civic Drive, Suite 300, Pleasant Hill, CA 94523 (925) 609-6650 Website: www.sjvc.edu

Federal Student Loan Debt

Calendar Year	Most recent three year cohort default rate, as reported by the United States Department of Education. 1	The percentage of enrolled students in 2021 and 2020 receiving federal student loans to pay for this program.		The average amount of federal student loan debt of 2021 and 2020 graduates who took out federal student loans at this institution.
2020	12.9%	42%	100%	\$19,074
2021	3.3%	54%	80%	\$18,130

¹The percentage of students who defaulted on their federal student loans is called the Cohort Default Rate (CDR). It shows the percentage of this school's students who were more than 270 days (9 months) behind on their federal student loans within three years of when the first payment was due. This is the most recent CDR reported by the U.S. Department of Education.

Date:

Initial only after you have had sufficient time to read and	understand the information.
This fact sheet is filed with the Bureau for Private Postsecond information you may have relating to completion rates, place passage rates, this fact sheet contains the information as call	ment rates, starting salaries, or license exam
Any questions a student may have regarding this fact sheet the institution may be directed to the Bureau for Private Post Suite 225, Sacramento, CA 95834, www.bppe.ca.gov, toll-fre (916) 263-1897.	secondary Education at 1747 N. Market Blvd
My signature below certifies that I have read and understand School Performance Fact Sheet was reviewed and discusse enrollment agreement.	
Student Name - Print	
Student Signature	Date
School Official	Date
	Effective: 11/30/202

Student's Initials:

380 Civic Drive, Suite 300, Pleasant Hill, CA 94523 (925) 609-6650 Website: www.sivc.edu

Definitions

- "Number of Students Who Began the Program" means the number of students who began a program who were scheduled to complete the program within 100% of the published program length within the reporting calendar year and excludes all students who cancelled during the cancellation period.
- "Students Available for Graduation" is the number of students who began the program minus the number of students who have died, been incarcerated, or been called to active military duty.
- "Number of On-time Graduates" is the number of students who completed the program within 100% of the published program length within the reporting calendar year.
- "On-time Completion Rate" is the number of on-time graduates divided by the number of students available for graduation.
- "150% Graduates" is the number of students who completed the program within 150% of the program length (includes on-time graduates).
- "150% Completion Rate" is the number of students who completed the program in the reported calendar year within 150% of the published program length, including on-time graduates, divided by the number of students available for graduation.
- "Graduates Available for Employment" means the number of graduates minus the number of graduates unavailable for employment.
- "Graduates Unavailable for Employment" means the graduates who, after graduation, die, become incarcerated, are called to active military duty, are international students that leave the United States or do not have a visa allowing employment in the United States, or are continuing their education in an accredited or bureau-approved postsecondary institution.
- "Graduates Employed in the Field" means graduates who beginning within six months after a student completes the applicable educational program are gainfully employed, whose employment has been reported, and for whom the institution has documented verification of employment. For occupations for which the state requires passing an examination, the six months period begins after the announcement of the examination results for the first examination available after a student completes an applicable educational program.
- "Placement Rate Employed in the Field" is calculated by dividing the number of graduates gainfully employed in the field by the number of graduates available for employment.
- "Number of Graduates Taking Exam" is the number of graduates who took the first available exam
 in the reported calendar year.
- "First Available Exam Date" is the date for the first available exam after a student completed a program.
- "Passage Rate" is calculated by dividing the number of graduates who passed the exam by the number of graduates who took the reported licensing exam.
- "Number Who Passed First Available Exam" is the number of graduates who took and passed the first available licensing exam after completing the program.
- "Salary" is as reported by graduate or graduate's employer.





380 Civic Drive, Suite 300, Pleasant Hill, CA 94523 $\,$ (925) 609-6650 $\,$

Website: www.sjvc.edu

 "No Salary Information Reported" is the number of graduates for whom, after making reasonable attempts, the school was not able to obtain salary information.



Website: www.sivc.edu

STUDENT'S RIGHT TO CANCEL

Students have the right to cancel the enrollment agreement and obtain a refund of charges paid through attendance at the first class session, or the seventh day after enrollment, whichever is later. If the student has received federal student financial aid funds, the student is entitled to a refund of monies not paid from federal student financial aid program funds.

Cancellation requests must be addressed to the Registrar and presented to Enrollment Services. The notice need not take a particular form but must be signed and dated, show that the applicant no longer wishes to enroll and include the student's contact information (name, address, phone number, email address). Cancellation requests may be hand delivered or submitted by U.S. Mail, email, or fax. If submitted by U.S. Mail, the cancellation is effective on the date postmarked.

Student Name - Print	
Student Signature	 Date
School Official	



SCHOOL PERFORMANCE FACT SHEET

CALENDAR YEARS 2020 & 2021
Physical Therapist Assistant - Associate of Science - (80 Weeks)

On-time Completion Rates (Graduation Rates)

Calendar Year	Number of Students Who Began the Program	Students Available for Graduation	Number of On- Time Graduates	On-Time Completion Rate
2020	24	24	20	83%
2021	24	24	19	79%

Student's Initials	s: Date: _	
Initial only after y	you have had suffi	cient time to read and understand the information.

Students Completing Within 150% of Published Program Length

Calendar Year	Number of Students Who Began the Program	Students Available for Graduation	150% Graduates	150% Completion Rate
2018	26	26	22	85%
2019	24	24	22	92%
2020	24	24	20	83%
2021	24	24	20	83%

Student's Initials: _	Date:			
Initial only after you	ı have had sufficient t	ime to read and	understand th	ne information.

Website: www.sjvc.edu

Job Placement Rates

Calendar Year	Number of Students Who Began the Program	Number of Graduates	Graduates Available for Employment	Graduates Employed in the Field	Placement Rate % Employed in the Field
2020	24	21	21	16	76%
2021	24	21	21	13	62%

You may obtain from the institution a list of the employment positions determined to be in the field for which a student received education and training. Please refer to college catalog or program brochure.

Gainfully Employed Categories

Part-time vs. Full-Time Employment

Calendar Year	Graduate Employed in the Field 20-29 Hours Per Week	Graduates Employed in the Field at Least 30 Hours Per Week	Total Graduates Employed in the Field
2020	6	10	16
2021	0	13	13

Single Position vs. Concurrent Aggregated Position

Calendar Year	Graduate Employed in the Field in a Single Position	Graduates Employed in the Field in Concurrent Aggregated Positions	Total Graduates Employed in the Field
2020	15	1	16
2021	13	0	13



Self-Employed/Freelance Positions

Calendar Year	Graduates Employed who are Self-Employed or Working Freelance	Total Graduates Employed in the Field
2020	0	16
2021	0	13

Institutional Employment

Calendar Year	Graduates Employed in the Field who are Employed by the Institution, an Employer Owned by the Institution, or an Employer who Shares Ownership with the Institution	Total Graduates Employed in the Field
2020	0	16
2021	0	13

Student's Initials	: Date:			
Initial only after y	ou have had sufficien	t time to read an	d understand	the information.

License Examination Passage Rates

Calendar Year	Number of Graduates Taking Exam	Number Who Passed First Available Exam	Number who Failed First Available Exam	Passage Rate
2020	21	21	0	100%
2021	20	19	1	95%

Student's	Initials	:	_ Date:						
Initial only	after y	ou have h	ad sufficien	t time to	read and	understand	the i	nformation	

380 Civic Drive, Suite 300, Pleasant Hill, CA 94523 (925) 609-6650 Website: www.sjvc.edu

Salary and Wage Information

Annual Salary and Wages Reported for graduates employed in the field

Calendar Year	2020	2021
Graduates Available for Employment	21	21
Graduates Employed in Field	16	13
\$10,001 - \$15,000	0	0
\$15,001 - \$20,000	0	0
\$20,001 - \$25,000	0	0
\$25,001 - \$30,000	0	0
\$30,001 - \$35,000	3	0
\$35,001 - \$40,000	0	0
\$40,001 - \$45,000	0	0
\$45,001 - \$50,000	0	0
\$50,001 - \$55,000	1	1
\$55,001 - \$60,000	4	0
\$60,001 - \$65,000	3	2
\$65,001 - \$70,000	0	0
\$70,001 - \$75,000	0	0
\$75,001 or More	0	0
Salary Not Reported	5	10

A list of sources used to substantiate salary disclosures is available from the school. To obtain this list, please ask an institutional representative.

Student's Initials:	Date:	
Initial only after you	have had sufficient f	time to read and understand the information.



380 Civic Drive, Suite 300, Pleasant Hill, CA 94523 (925) 609-6650

Website: www.sjvc.edu

Cost of Educational Program

Total charges may be higher Total Charges for the program	n for students completing on time in 2020: \$46,649 for students that do not complete on time. In for students completing on time in 2021: \$48,825 for students that do not complete on time.
Student's Initials: Initial only after you have h	Date:ad sufficient time to read and understand the information.



Student's Initials: _____ Date: ____

Federal Student Loan Debt

Calendar Year	Most recent three year cohort default rate, as reported by the United States Department of Education. 1	The percentage of enrolled students in 2021 and 2020 receiving federal student loans to pay for this program.		The average amount of federal student loan debt of 2021 and 2020 graduates who took out federal student loans at this institution.
2020	12.9%	74%	76%	\$19,074
2021	3.3%	70%	86%	\$18,130

¹The percentage of students who defaulted on their federal student loans is called the Cohort Default Rate (CDR). It shows the percentage of this school's students who were more than 270 days (9 months) behind on their federal student loans within three years of when the first payment was due. This is the most recent CDR reported by the U.S. Department of Education.

Initial only after you have had sufficient time to read and	understand the information.
This fact sheet is filed with the Bureau for Private Postsecon information you may have relating to completion rates, place passage rates, this fact sheet contains the information as ca	ment rates, starting salaries, or license exam
Any questions a student may have regarding this fact sheet the institution may be directed to the Bureau for Private Pos Suite 225, Sacramento, CA 95834, www.bppe.ca.gov, toll-fre (916) 263-1897.	tsecondary Education at 1747 N. Market Blvd
My signature below certifies that I have read and understand School Performance Fact Sheet was reviewed and discusse enrollment agreement.	
Student Name - Print	
Student Signature	Date
School Official	Date
	Effective: 11/30/202



Definitions

- "Number of Students Who Began the Program" means the number of students who began a program who were scheduled to complete the program within 100% of the published program length within the reporting calendar year and excludes all students who cancelled during the cancellation period.
- "Students Available for Graduation" is the number of students who began the program minus the number of students who have died, been incarcerated, or been called to active military duty.
- "Number of On-time Graduates" is the number of students who completed the program within 100% of the published program length within the reporting calendar year.
- "On-time Completion Rate" is the number of on-time graduates divided by the number of students available for graduation.
- "150% Graduates" is the number of students who completed the program within 150% of the program length (includes on-time graduates).
- "150% Completion Rate" is the number of students who completed the program in the reported calendar year within 150% of the published program length, including on-time graduates, divided by the number of students available for graduation.
- "Graduates Available for Employment" means the number of graduates minus the number of graduates unavailable for employment.
- "Graduates Unavailable for Employment" means the graduates who, after graduation, die, become incarcerated, are called to active military duty, are international students that leave the United States or do not have a visa allowing employment in the United States, or are continuing their education in an accredited or bureau-approved postsecondary institution.
- "Graduates Employed in the Field" means graduates who beginning within six months after a student completes the applicable educational program are gainfully employed, whose employment has been reported, and for whom the institution has documented verification of employment. For occupations for which the state requires passing an examination, the six months period begins after the announcement of the examination results for the first examination available after a student completes an applicable educational program.
- "Placement Rate Employed in the Field" is calculated by dividing the number of graduates gainfully employed in the field by the number of graduates available for employment.
- "Number of Graduates Taking Exam" is the number of graduates who took the first available exam in the reported calendar year.
- "First Available Exam Date" is the date for the first available exam after a student completed a program.
- "Passage Rate" is calculated by dividing the number of graduates who passed the exam by the number of graduates who took the reported licensing exam.
- "Number Who Passed First Available Exam" is the number of graduates who took and passed the first available licensing exam after completing the program.
- "Salary" is as reported by graduate or graduate's employer.





380 Civic Drive, Suite 300, Pleasant Hill, CA 94523 (925) 609-6650

Website: www.sjvc.edu

 "No Salary Information Reported" is the number of graduates for whom, after making reasonable attempts, the school was not able to obtain salary information.



Website: www.sjvc.edu

STUDENT'S RIGHT TO CANCEL

Students have the right to cancel the enrollment agreement and obtain a refund of charges paid through attendance at the first class session, or the seventh day after enrollment, whichever is later. If the student has received federal student financial aid funds, the student is entitled to a refund of monies not paid from federal student financial aid program funds.

Cancellation requests must be addressed to the Registrar and presented to Enrollment Services. The notice need not take a particular form but must be signed and dated, show that the applicant no longer wishes to enroll and include the student's contact information (name, address, phone number, email address). Cancellation requests may be hand delivered or submitted by U.S. Mail, email, or fax. If submitted by U.S. Mail, the cancellation is effective on the date postmarked.

Student Name - Print	
Student Signature	Date
School Official	



SCHOOL PERFORMANCE FACT SHEET

CALENDAR YEARS 2020 & 2021
Respiratory Care - Associate of Science - (96 Weeks)

On-time Completion Rates (Graduation Rates)

Calendar Year	Number of Students Who Began the Program	Students Available for Graduation	Number of On- Time Graduates	On-Time Completion Rate	
2020	47	47	39	83%	
2021	47	47	38	81%	

Student's Initials	s: Date: _	
Initial only after y	you have had suffi	cient time to read and understand the information.

Students Completing Within 150% of Published Program Length

Calendar Year	Number of Students Who Began the Program	Students Available for Graduation	150% Graduates	150% Completion Rate
2018	29	29	21	72%
2019	35	35	25	71%
2020	47	47	41	87%
2021	47	47	44	94%

Student's Initials:	Date:			
Initial only after yo	ou have had sufficient	time to read and	understand	the information.

Effective: 11/30/2022 ©2022 Carrington College. All rights reserved

Job Placement Rates

Calendar Year	Number of Students Who Began the Program	Number of Graduates	Graduates Available for Employment	Graduates Employed in the Field	Placement Rate % Employed in the Field
2020	47	44	44	23	52%
2021	47	45	45	26	58%

You may obtain from the institution a list of the employment positions determined to be in the field for which a student received education and training. Please refer to college catalog or program brochure.

Gainfully Employed Categories

Part-time vs. Full-Time Employment

Calendar Year	Graduate Employed in the Field 20-29 Hours Per Week	Graduates Employed in the Field at Least 30 Hours Per Week	Total Graduates Employed in the Field		
2020	9	14	23		
2021	7	19	26		

Single Position vs. Concurrent Aggregated Position

Calendar Year	Graduate Employed in the Field in a Single Position	Graduates Employed in the Field in Concurrent Aggregated Positions	Total Graduates Employed in the Field
2020	23	0	23
2021	26	0	26

Self-Employed/Freelance Positions

Calendar Year	Graduates Employed who are Self-Employed or Working Freelance	Total Graduates Employed in the Field
2020	0	23
2021	0	26

Institutional Employment

Calendar Year	Graduates Employed in the Field who are Employed by the Institution, an Employer Owned by the Institution, or an Employer who Shares Ownership with the Institution	Total Graduates Employed in the Field
2020	0	23
2021	0	26

Student's Initials	: Date:			
Initial only after y	ou have had sufficien	t time to read an	d understand	the information.

License Examination Passage Rates

Calendar Year	Number of Graduates Taking Exam	Number Who Passed First Available Exam	Number who Failed First Available Exam	Passage Rate
2020	49	25	24	96%
2021	27	24	3	89%

Student's	Initials): l	Date:					
Initial only	after y	you have ha	d sufficient	time to re	ad and ı	understan	d the i	nformation.

Effective: 11/30/2022 ©2022 Carrington College. All rights reserved



Salary and Wage Information

Annual Salary and Wages Reported for graduates employed in the field

Calendar Year	2020	2021
Graduates Available for Employment	44	45
Graduates Employed in Field	23	26
\$10,001 - \$15,000	0	0
\$15,001 - \$20,000	0	0
\$20,001 - \$25,000	2	0
\$25,001 - \$30,000	0	0
\$30,001 - \$35,000	3	1
\$35,001 - \$40,000	0	0
\$40,001 - \$45,000	0	2
\$45,001 - \$50,000	1	0
\$50,001 - \$55,000	1	1
\$55,001 - \$60,000	3	2
\$60,001 - \$65,000	1	0
\$65,001 - \$70,000	0	0
\$70,001 - \$75,000	1	1
\$75,001 or More	1	7
Salary Not Reported	10	12

A list of sources used to substantiate salary disclosures is available from the school. To obtain this list, please ask an institutional representative.

Student's Initials:	Date:	
Initial only after you	have had sufficient f	time to read and understand the information.

Effective: 11/30/2022 ©2022 Carrington College. All rights reserved



380 Civic Drive, Suite 300, Pleasant Hill, CA 94523 (925) 609-6650

Website: www.sjvc.edu

Cost of Educational Program

Student's Initials: Initial only after you have	Date: had sufficient time to read and understand the information.	
	am for students completing on time in 2021: \$56,529 er for students that do not complete on time.	
0 , 0	er for students that do not complete on time.	
Total Charges for the progra	am for students completing on time in 2020: \$53,947	



Federal Student Loan Debt

Calendar Year	Most recent three year cohort default rate, as reported by the United States Department of Education. 1	The percentage of enrolled students in 2021 and 2020 receiving federal student loans to pay for this program.		The average amount of federal student loan debt of 2021 and 2020 graduates who took out federal student loans at this institution.
2020	12.9%	85%	86%	\$19,074
2021	3.3%	81%	93%	\$18,130

¹The percentage of students who defaulted on their federal student loans is called the Cohort Default Rate (CDR). It shows the percentage of this school's students who were more than 270 days (9 months) behind on their federal student loans within three years of when the first payment was due. This is the most recent CDR reported by the U.S. Department of Education.

Date:

Initial only after you have had sufficient time to read and	understand the information.
This fact sheet is filed with the Bureau for Private Postsecond information you may have relating to completion rates, place passage rates, this fact sheet contains the information as call	ment rates, starting salaries, or license exam
Any questions a student may have regarding this fact sheet the institution may be directed to the Bureau for Private Post Suite 225, Sacramento, CA 95834, www.bppe.ca.gov, toll-fre (916) 263-1897.	secondary Education at 1747 N. Market Blvd
My signature below certifies that I have read and understand School Performance Fact Sheet was reviewed and discusse enrollment agreement.	
Student Name - Print	
Student Signature	Date
School Official	Date
	Effective: 11/30/202

Student's Initials:



Definitions

- "Number of Students Who Began the Program" means the number of students who began a program who were scheduled to complete the program within 100% of the published program length within the reporting calendar year and excludes all students who cancelled during the cancellation period.
- "Students Available for Graduation" is the number of students who began the program minus the number of students who have died, been incarcerated, or been called to active military duty.
- "Number of On-time Graduates" is the number of students who completed the program within 100% of the published program length within the reporting calendar year.
- "On-time Completion Rate" is the number of on-time graduates divided by the number of students available for graduation.
- "150% Graduates" is the number of students who completed the program within 150% of the program length (includes on-time graduates).
- "150% Completion Rate" is the number of students who completed the program in the reported calendar year within 150% of the published program length, including on-time graduates, divided by the number of students available for graduation.
- "Graduates Available for Employment" means the number of graduates minus the number of graduates unavailable for employment.
- "Graduates Unavailable for Employment" means the graduates who, after graduation, die, become incarcerated, are called to active military duty, are international students that leave the United States or do not have a visa allowing employment in the United States, or are continuing their education in an accredited or bureau-approved postsecondary institution.
- "Graduates Employed in the Field" means graduates who beginning within six months after a student completes the applicable educational program are gainfully employed, whose employment has been reported, and for whom the institution has documented verification of employment. For occupations for which the state requires passing an examination, the six months period begins after the announcement of the examination results for the first examination available after a student completes an applicable educational program.
- "Placement Rate Employed in the Field" is calculated by dividing the number of graduates gainfully employed in the field by the number of graduates available for employment.
- "Number of Graduates Taking Exam" is the number of graduates who took the first available exam
 in the reported calendar year.
- "First Available Exam Date" is the date for the first available exam after a student completed a program.
- "Passage Rate" is calculated by dividing the number of graduates who passed the exam by the number of graduates who took the reported licensing exam.
- "Number Who Passed First Available Exam" is the number of graduates who took and passed the first available licensing exam after completing the program.
- "Salary" is as reported by graduate or graduate's employer.





380 Civic Drive, Suite 300, Pleasant Hill, CA 94523 (925) 609-6650

Website: www.sjvc.edu

 "No Salary Information Reported" is the number of graduates for whom, after making reasonable attempts, the school was not able to obtain salary information.

Page 8 of 9



STUDENT'S RIGHT TO CANCEL

Students have the right to cancel the enrollment agreement and obtain a refund of charges paid through attendance at the first class session, or the seventh day after enrollment, whichever is later. If the student has received federal student financial aid funds, the student is entitled to a refund of monies not paid from federal student financial aid program funds.

Cancellation requests must be addressed to the Registrar and presented to Enrollment Services. The notice need not take a particular form but must be signed and dated, show that the applicant no longer wishes to enroll and include the student's contact information (name, address, phone number, email address). Cancellation requests may be hand delivered or submitted by U.S. Mail, email, or fax. If submitted by U.S. Mail, the cancellation is effective on the date postmarked.

Student Name - Print	
Student Signature	Date
School Official	

Effective: 11/30/2022 © 2022 Carrington College. All rights reserved



SCHOOL PERFORMANCE FACT SHEET

CALENDAR YEARS 2020 & 2021

Veterinary Technology - Associate of Science - (88 Weeks)

On-time Completion Rates (Graduation Rates)

Calendar Year	Number of Students Who Began the Program	Students Available for Graduation	Number of On- Time Graduates	On-Time Completion Rate
2020	58	58	17	29%
2021	37	37	15	41%

Student's Initials	s: Date: ˌ			
Initial only after	you have had suff	icient time to read and	l understand	the information.

Students Completing Within 150% of Published Program Length

Calendar Year	Number of Students Who Began the Program	Students Available for Graduation	150% Graduates	150% Completion Rate
2018	51	51	26	51%
2019	54	54	27	50%
2020	58	58	21	36%
2021	37	37	19	51%

Student's Initials:	Date:		
Initial only after yo	u have had sufficient tin	ne to read and under	stand the information.

Effective: 11/30/2022 ©2022 Carrington College. All rights reserved



Job Placement Rates

Calendar Year	Number of Students Who Began the Program	Number of Graduates	Graduates Available for Employment	Graduates Employed in the Field	Placement Rate % Employed in the Field
2020	58	20	20	18	90%
2021	37	28	28	23	82%

You may obtain from the institution a list of the employment positions determined to be in the field for which a student received education and training. Please refer to college catalog or program brochure. The number of 2021 Graduate(s) Employed in Field in includes 14 Graduate(s) that began their employment with that employer more than six months prior to their graduation date. The number of 2020 Graduate(s) Employed in Field in includes 6 Graduate(s) that began their employment with that employer more than six months prior to their graduation date. In each case the graduate attested a material benefit as a result of the completion of the program.

Gainfully Employed Categories

Part-time vs. Full-Time Employment

Calendar Year	Graduate Employed in the Field 20-29 Hours Per Week	Graduates Employed in the Field at Least 30 Hours Per Week	Total Graduates Employed in the Field
2020	3	15	18
2021	1	22	23

Single Position vs. Concurrent Aggregated Position

Calendar Year	Graduate Employed in the Field in a Single Position	Graduates Employed in the Field in Concurrent Aggregated Positions	Total Graduates Employed in the Field
2020	18	0	18
2021	23	0	23

Effective: 11/30/2022 ©2022 Carrington College. All rights reserved



Self-Employed/Freelance Positions

Calendar Year	Graduates Employed who are Self-Employed or Working Freelance	Total Graduates Employed in the Field
2020	0	18
2021	0	23

Institutional Employment

Calendar Year	Graduates Employed in the Field who are Employed by the Institution, an Employer Owned by the Institution, or an Employer who Shares Ownership with the Institution	Total Graduates Employed in the Field
2020	0	18
2021	0	23

Student's Initials	: Date:			
Initial only after y	ou have had sufficien	t time to read an	d understand	the information.

License Examination Passage Rates

Calendar Year	Number of Graduates Taking Exam	Number Who Passed First Available Exam	Number who Failed First Available Exam	Passage Rate
2020	N/A	N/A	N/A	N/A
2021	N/A	N/A	N/A	N/A

Licensure examination passage data is not available from the state agency administering the examination. We are unable to collect data from 28 graduates.

Student's	Initials	: Date:	
Initial only	after y	ou have had suf	ficient time to read and understand the information.

Effective: 11/30/2022 ©2022 Carrington College. All rights reserved

380 Civic Drive, Suite 300, Pleasant Hill, CA 94523 (925) 609-6650 Website: www.sjvc.edu

Salary and Wage Information

Annual Salary and Wages Reported for graduates employed in the field

Calendar Year	2020	2021
Graduates Available for Employment	20	28
Graduates Employed in Field	18	23
\$10,001 - \$15,000	0	0
\$15,001 - \$20,000	0	1
\$20,001 - \$25,000	0	0
\$25,001 - \$30,000	7	0
\$30,001 - \$35,000	3	2
\$35,001 - \$40,000	1	3
\$40,001 - \$45,000	1	0
\$45,001 - \$50,000	0	0
\$50,001 - \$55,000	0	0
\$55,001 - \$60,000	0	0
\$60,001 - \$65,000	0	0
\$65,001 - \$70,000	0	0
\$70,001 - \$75,000	0	0
\$75,001 or More	0	0
Salary Not Reported	6	17

A list of sources used to substantiate salary disclosures is available from the school. To obtain this list, please ask an institutional representative.

Student's Initials:	Date:	
Initial only after you	have had sufficient f	time to read and understand the information.

Effective: 11/30/2022 ©2022 Carrington College. All rights reserved



380 Civic Drive, Suite 300, Pleasant Hill, CA 94523 (925) 609-6650

Website: www.sjvc.edu

Cost of Educational Program

Initial only after you hav	ve had sufficient time to read and understand the information.	
Student's Initials:	Date:	
Total charges may be high	pher for students that do not complete on time.	
Total Charges for the prog	gram for students completing on time in 2021: \$36,919	
0 , 0	gher for students that do not complete on time.	
0 1 0	gram for students completing on time in 2020: \$35,227	



Student's Initials: _____ Date: ____

Federal Student Loan Debt

Calendar Year	Most recent three year cohort default rate, as reported by the United States Department of Education. 1	The percentage of enrolled students in 2021 and 2020 receiving federal student loans to pay for this program.		The average amount of federal student loan debt of 2021 and 2020 graduates who took out federal student loans at this institution.
2020	12.9%	57%	75%	\$19,074
2021	3.3%	60%	82%	\$18,130

¹The percentage of students who defaulted on their federal student loans is called the Cohort Default Rate (CDR). It shows the percentage of this school's students who were more than 270 days (9 months) behind on their federal student loans within three years of when the first payment was due. This is the most recent CDR reported by the U.S. Department of Education.

Initial only after you have had sufficient time to read and	I understand the information.
This fact sheet is filed with the Bureau for Private Postsecon information you may have relating to completion rates, place passage rates, this fact sheet contains the information as ca	ement rates, starting salaries, or license exam
Any questions a student may have regarding this fact sheet the institution may be directed to the Bureau for Private Pos Suite 225, Sacramento, CA 95834, www.bppe.ca.gov, toll-fre (916) 263-1897.	tsecondary Education at 1747 N. Market Blvc
My signature below certifies that I have read and understand School Performance Fact Sheet was reviewed and discusse enrollment agreement.	
Student Name - Print	
Student Signature	Date
School Official	- Date
	Effective: 11/30/202

380 Civic Drive, Suite 300, Pleasant Hill, CA 94523 (925) 609-6650 Website: www.sivc.edu

Definitions

- "Number of Students Who Began the Program" means the number of students who began a program
 who were scheduled to complete the program within 100% of the published program length within
 the reporting calendar year and excludes all students who cancelled during the cancellation period.
- "Students Available for Graduation" is the number of students who began the program minus the number of students who have died, been incarcerated, or been called to active military duty.
- "Number of On-time Graduates" is the number of students who completed the program within 100% of the published program length within the reporting calendar year.
- "On-time Completion Rate" is the number of on-time graduates divided by the number of students available for graduation.
- "150% Graduates" is the number of students who completed the program within 150% of the program length (includes on-time graduates).
- "150% Completion Rate" is the number of students who completed the program in the reported calendar year within 150% of the published program length, including on-time graduates, divided by the number of students available for graduation.
- "Graduates Available for Employment" means the number of graduates minus the number of graduates unavailable for employment.
- "Graduates Unavailable for Employment" means the graduates who, after graduation, die, become incarcerated, are called to active military duty, are international students that leave the United States or do not have a visa allowing employment in the United States, or are continuing their education in an accredited or bureau-approved postsecondary institution.
- "Graduates Employed in the Field" means graduates who beginning within six months after a student completes the applicable educational program are gainfully employed, whose employment has been reported, and for whom the institution has documented verification of employment. For occupations for which the state requires passing an examination, the six months period begins after the announcement of the examination results for the first examination available after a student completes an applicable educational program.
- "Placement Rate Employed in the Field" is calculated by dividing the number of graduates gainfully employed in the field by the number of graduates available for employment.
- "Number of Graduates Taking Exam" is the number of graduates who took the first available exam
 in the reported calendar year.
- "First Available Exam Date" is the date for the first available exam after a student completed a program.
- "Passage Rate" is calculated by dividing the number of graduates who passed the exam by the number of graduates who took the reported licensing exam.
- "Number Who Passed First Available Exam" is the number of graduates who took and passed the first available licensing exam after completing the program.
- "Salary" is as reported by graduate or graduate's employer.





380 Civic Drive, Suite 300, Pleasant Hill, CA 94523 (925) 609-6650

Website: www.sjvc.edu

 "No Salary Information Reported" is the number of graduates for whom, after making reasonable attempts, the school was not able to obtain salary information.



STUDENT'S RIGHT TO CANCEL

Students have the right to cancel the enrollment agreement and obtain a refund of charges paid through attendance at the first class session, or the seventh day after enrollment, whichever is later. If the student has received federal student financial aid funds, the student is entitled to a refund of monies not paid from federal student financial aid program funds.

Cancellation requests must be addressed to the Registrar and presented to Enrollment Services. The notice need not take a particular form but must be signed and dated, show that the applicant no longer wishes to enroll and include the student's contact information (name, address, phone number, email address). Cancellation requests may be hand delivered or submitted by U.S. Mail, email, or fax. If submitted by U.S. Mail, the cancellation is effective on the date postmarked.

Student Name - Print		
Student Signature	Date	
School Official		

Effective: 11/30/2022 © 2022 Carrington College. All rights reserved



SCHOOL PERFORMANCE FACT SHEET

CALENDAR YEARS 2020 & 2021
Dental Assisting - Certificate - (36 Weeks)

On-time Completion Rates (Graduation Rates)

Calendar Year	Number of Students Who Began the Program	Students Available for Graduation	Number of On- Time Graduates	On-Time Completion Rate
2020	131	131	55	42%
2021	113	113	58	51%

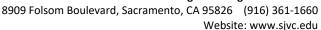
Student's Initials	s: Date: ˌ			
Initial only after	you have had suff	icient time to read and	l understand	the information.

Students Completing Within 150% of Published Program Length

Calendar Year	Number of Students Who Began the Program	Students Available for Graduation	150% Graduates	150% Completion Rate
2020	131	131	78	60%
2021	113	113	76	67%

Student's Initi	als:	Date:	_	
Initial only aft	er you have ha	ad sufficient time to read	l and understand the inform	nation.

Effective: 11/30/2022 ©2022 Carrington College. All rights reserved





Job Placement Rates

Calendar Year	Number of Students Who Began the Program	Number of Graduates	Graduates Available for Employment	Graduates Employed in the Field	Placement Rate % Employed in the Field
2020	131	80	75	61	81%
2021	113	83	75	64	85%

You may obtain from the institution a list of the employment positions determined to be in the field for which a student received education and training. Please refer to college catalog or program brochure. The number of 2021 Graduate(s) Employed in Field in includes 1 Graduate(s) that began their employment with that employer more than six months prior to their graduation date. The number of 2020 Graduate(s) Employed in Field in includes 2 Graduate(s) that began their employment with that employer more than six months prior to their graduation date. In each case the graduate attested a material benefit as a result of the completion of the program.

Gainfully Employed Categories

Part-time vs. Full-Time Employment

Calendar Year	Graduate Employed in the Field 20-29 Hours Per Week	Graduates Employed in the Field at Least 30 Hours Per Week	Total Graduates Employed in the Field
2020	8	53	61
2021	4	60	64

Single Position vs. Concurrent Aggregated Position

Calendar Year	Graduate Employed in the Field in a Single Position	Graduates Employed in the Field in Concurrent Aggregated Positions	Total Graduates Employed in the Field
2020	61	0	61
2021	63	1	64

Effective: 11/30/2022 ©2022 Carrington College. All rights reserved

Self-Employed/Freelance Positions

Calendar Year	Graduates Employed who are Self-Employed or Working Freelance	Total Graduates Employed in the Field
2020	0	61
2021	0	64

Institutional Employment

Calendar Year	Graduates Employed in the Field who are Employed by the Institution, an Employer Owned by the Institution, or an Employer who Shares Ownership with the Institution	Total Graduates Employed in the Field
2020	0	61
2021	0	64

Student's Initials	: Date:			
Initial only after y	ou have had sufficien	t time to read and	d understand	the information.

License Examination Passage Rates

Calendar Year	Number of Graduates Taking Exam	Number Who Passed First Available Exam	Number who Failed First Available Exam	Passage Rate
2020	N/A	N/A	N/A	N/A
2021	N/A	N/A	N/A	N/A

Licensure examination passage data is not available from the state agency administering the examination. We are unable to collect data from 83 graduates.

Student's	Initials	: Date:	
Initial only	after y	ou have had suf	ficient time to read and understand the information.

Salary and Wage Information

Annual Salary and Wages Reported for graduates employed in the field

Calendar Year	2020	2021
Graduates Available for Employment	75	75
Graduates Employed in Field	61	64
\$10,001 - \$15,000	1	0
\$15,001 - \$20,000	4	3
\$20,001 - \$25,000	5	2
\$25,001 - \$30,000	34	29
\$30,001 - \$35,000	16	18
\$35,001 - \$40,000	1	6
\$40,001 - \$45,000	0	0
\$45,001 - \$50,000	0	0
\$50,001 - \$55,000	0	0
\$55,001 - \$60,000	0	0
\$60,001 - \$65,000	0	0
\$65,001 - \$70,000	0	0
\$70,001 - \$75,000	0	0
\$75,001 or More	0	0
Salary Not Reported	0	6

A list of sources used to substantiate salary disclosures is available from the school. To obtain this list, please ask an institutional representative.

Student's Initials:	Date:			
Initial only after yo	u have had sufficient	time to read and	understand t	the information.



Cost of Educational Program

Total Charges for the program for students completing on time in 2020: \$20,402 Total charges may be higher for students that do not complete on time. Total Charges for the program for students completing on time in 2021: \$20,831 Total charges may be higher for students that do not complete on time.

Student's Initials:	_ Date:
Initial only after you have h	ad sufficient time to read and understand the information.





Federal Student Loan Debt

Calendar Year	Most recent three year cohort default rate, as reported by the United States Department of Education. 1	The percentage of enrolled students in 2021 and 2020 receiving federal student loans to pay for this program.		The average amount of federal student loan debt of 2021 and 2020 graduates who took out federal student loans at this institution.
2020	12.9%	78%	95%	\$15,878
2021	3.3%	75%	83%	\$14,757

¹The percentage of students who defaulted on their federal student loans is called the Cohort Default Rate (CDR). It shows the percentage of this school's students who were more than 270 days (9 months) behind on their federal student loans within three years of when the first payment was due. This is the most recent CDR reported by the U.S. Department of Education.

Date:

Initial only after you have had sufficient time to read and	understand the information.
This fact sheet is filed with the Bureau for Private Postsecond information you may have relating to completion rates, place passage rates, this fact sheet contains the information as call	ment rates, starting salaries, or license exam
Any questions a student may have regarding this fact sheet the institution may be directed to the Bureau for Private Post Suite 225, Sacramento, CA 95834, www.bppe.ca.gov, toll-fre (916) 263-1897.	secondary Education at 1747 N. Market Blvd
My signature below certifies that I have read and understand School Performance Fact Sheet was reviewed and discusse enrollment agreement.	
Student Name - Print	
Student Signature	Date
School Official	Date
	Effective: 11/30/202

Student's Initials:



Definitions

- "Number of Students Who Began the Program" means the number of students who began a program who were scheduled to complete the program within 100% of the published program length within the reporting calendar year and excludes all students who cancelled during the cancellation period.
- "Students Available for Graduation" is the number of students who began the program minus the number of students who have died, been incarcerated, or been called to active military duty.
- "Number of On-time Graduates" is the number of students who completed the program within 100% of the published program length within the reporting calendar year.
- "On-time Completion Rate" is the number of on-time graduates divided by the number of students available for graduation.
- "150% Graduates" is the number of students who completed the program within 150% of the program length (includes on-time graduates).
- "150% Completion Rate" is the number of students who completed the program in the reported calendar year within 150% of the published program length, including on-time graduates, divided by the number of students available for graduation.
- "Graduates Available for Employment" means the number of graduates minus the number of graduates unavailable for employment.
- "Graduates Unavailable for Employment" means the graduates who, after graduation, die, become incarcerated, are called to active military duty, are international students that leave the United States or do not have a visa allowing employment in the United States, or are continuing their education in an accredited or bureau-approved postsecondary institution.
- "Graduates Employed in the Field" means graduates who beginning within six months after a student completes the applicable educational program are gainfully employed, whose employment has been reported, and for whom the institution has documented verification of employment. For occupations for which the state requires passing an examination, the six months period begins after the announcement of the examination results for the first examination available after a student completes an applicable educational program.
- "Placement Rate Employed in the Field" is calculated by dividing the number of graduates gainfully employed in the field by the number of graduates available for employment.
- "Number of Graduates Taking Exam" is the number of graduates who took the first available exam
 in the reported calendar year.
- "First Available Exam Date" is the date for the first available exam after a student completed a program.
- "Passage Rate" is calculated by dividing the number of graduates who passed the exam by the number of graduates who took the reported licensing exam.
- "Number Who Passed First Available Exam" is the number of graduates who took and passed the first available licensing exam after completing the program.
- "Salary" is as reported by graduate or graduate's employer.



8909 Folsom Boulevard, Sacramento, CA 95826 (916) 361-1660 Website: www.sjvc.edu

• "No Salary Information Reported" is the number of graduates for whom, after making reasonable attempts, the school was not able to obtain salary information.

Effective: 11/30/2022 ©2022 Carrington College. All rights reserved

CC SAC DA CERT Page 8 of 9



STUDENT'S RIGHT TO CANCEL

Students have the right to cancel the enrollment agreement and obtain a refund of charges paid through attendance at the first class session, or the seventh day after enrollment, whichever is later. If the student has received federal student financial aid funds, the student is entitled to a refund of monies not paid from federal student financial aid program funds.

Cancellation requests must be addressed to the Registrar and presented to Enrollment Services. The notice need not take a particular form but must be signed and dated, show that the applicant no longer wishes to enroll and include the student's contact information (name, address, phone number, email address). Cancellation requests may be hand delivered or submitted by U.S. Mail, email, or fax. If submitted by U.S. Mail, the cancellation is effective on the date postmarked.

Student Name - Print	
Student Signature	 Date
School Official	

Effective: 11/30/2022 © 2022 Carrington College. All rights reserved



SCHOOL PERFORMANCE FACT SHEET

CALENDAR YEARS 2020 & 2021

Dental Assisting (Science Emphasis) - Associate of Science - (100 Weeks)

On-time Completion Rates (Graduation Rates)

Calendar Year	Number of Students Who Began the Program	Students Available for Graduation	Number of On- Time Graduates	On-Time Completion Rate
2020	78	78	40	51%
2021	82	82	42	51%

Student's Initials:	Date: _			
Initial only after vo	u have had suff	icient time to rea	ad and understand	d the information.

Students Completing Within 150% of Published Program Length

Calendar Year	Number of Students Who Began the Program	Students Available for Graduation	150% Graduates	150% Completion Rate
2018	79	77	35	45%
2019	84	84	39	46%
2020	78	78	52	67%
2021	82	82	50	61%

Student's Initials:	Date:			
Initial only after yo	ou have had sufficient	time to read and	understand	the information.

Effective: 11/30/2022 © 2022 Carrington College. All rights reserved



Job Placement Rates

С	alendar Year	Number of Students Who Began the Program	Number of Graduates	Graduates Available for Employment	Graduates Employed in the Field	Placement Rate % Employed in the Field
	2020	78	54	38	31	82%
	2021	82	59	54	39	72%

You may obtain from the institution a list of the employment positions determined to be in the field for which a student received education and training. Please refer to college catalog or program brochure. The number of 2021 Graduate(s) Employed in Field in includes 25 Graduate(s) that began their employment with that employer more than six months prior to their graduation date. The number of 2020 Graduate(s) Employed in Field in includes 24 Graduate(s) that began their employment with that employer more than six months prior to their graduation date. In each case the graduate attested a material benefit as a result of the completion of the program.

Gainfully Employed Categories

Part-time vs. Full-Time Employment

Calendar Year	Graduate Employed in the Field 20-29 Hours Per Week	Graduates Employed in the Field at Least 30 Hours Per Week	Total Graduates Employed in the Field
2020	5	26	31
2021	8	31	39

Single Position vs. Concurrent Aggregated Position

Calendar Year	Graduate Employed in the Field in a Single Position	Graduates Employed in the Field in Concurrent Aggregated Positions	Total Graduates Employed in the Field
2020	31	0	31
2021	37	2	39

Effective: 11/30/2022 ©2022 Carrington College. All rights reserved



Self-Employed/Freelance Positions

Calendar Year	Graduates Employed who are Self-Employed or Working Freelance	Total Graduates Employed in the Field	
2020	0	31	
2021	0	39	

Institutional Employment

Calendar Year	Graduates Employed in the Field who are Employed by the Institution, an Employer Owned by the Institution, or an Employer who Shares Ownership with the Institution	Total Graduates Employed in the Field
2020	0	31
2021	0	39

Student's Initials	: Date:			
Initial only after y	ou have had sufficien	t time to read an	d understand	the information.

License Examination Passage Rates

Calendar Year	Number of Graduates Taking Exam	Number Who Passed First Available Exam	Number who Failed First Available Exam	Passage Rate
2020	N/A	N/A	N/A	N/A
2021	N/A	N/A	N/A	N/A

Licensure examination passage data is not available from the state agency administering the examination. We are unable to collect data from 59 graduates.

Student's	Initials	: Date:	
Initial only	after y	ou have had suff	icient time to read and understand the information.

Salary and Wage Information

Annual Salary and Wages Reported for graduates employed in the field

Calendar Year	2020	2021
Graduates Available for Employment	38	54
Graduates Employed in Field	31	39
\$10,001 - \$15,000	1	0
\$15,001 - \$20,000	1	2
\$20,001 - \$25,000	1	1
\$25,001 - \$30,000	2	2
\$30,001 - \$35,000	6	1
\$35,001 - \$40,000	2	6
\$40,001 - \$45,000	1	2
\$45,001 - \$50,000	1	2
\$50,001 - \$55,000	0	2
\$55,001 - \$60,000	0	0
\$60,001 - \$65,000	0	0
\$65,001 - \$70,000	0	0
\$70,001 - \$75,000	0	0
\$75,001 or More	0	0
Salary Not Reported	16	21

A list of sources used to substantiate salary disclosures is available from the school. To obtain this list, please ask an institutional representative.

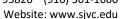
Student's Initials:	Date:	
Initial only after you	have had sufficient f	time to read and understand the information.

Effective: 11/30/2022 ©2022 Carrington College. All rights reserved



Cost of Educational Program

Student's Initials: Initial only after you have	Date:e had sufficient time to read and understand the information.	
0 1 0	ram for students completing on time in 2021: \$25,513 er for students that do not complete on time.	
Total charges may be higher	er for students that do not complete on time.	
Total Charges for the progra	ram for students completing on time in 2020: \$45,644	





Student's Initials: _____ Date: ____

Federal Student Loan Debt

Calendar Year	Most recent three year cohort default rate, as reported by the United States Department of Education. 1	The percentage of enrolled students in 2021 and 2020 receiving federal student loans to pay for this program.		The average amount of federal student loan debt of 2021 and 2020 graduates who took out federal student loans at this institution.
2020	12.9%	61%	87%	\$15,878
2021	3.3%	70%	85%	\$14,757

¹The percentage of students who defaulted on their federal student loans is called the Cohort Default Rate (CDR). It shows the percentage of this school's students who were more than 270 days (9 months) behind on their federal student loans within three years of when the first payment was due. This is the most recent CDR reported by the U.S. Department of Education.

Initial only after you have had sufficient time to read and	understand the information.
This fact sheet is filed with the Bureau for Private Postsecon- information you may have relating to completion rates, place passage rates, this fact sheet contains the information as cal	ment rates, starting salaries, or license exam
Any questions a student may have regarding this fact sheet the institution may be directed to the Bureau for Private Post Suite 225, Sacramento, CA 95834, www.bppe.ca.gov, toll-fre (916) 263-1897.	tsecondary Education at 1747 N. Market Blvd
My signature below certifies that I have read and understand School Performance Fact Sheet was reviewed and discusse enrollment agreement.	
Student Name - Print	
Student Signature	Date
School Official	Date
	Effective: 11/30/202



Definitions

- "Number of Students Who Began the Program" means the number of students who began a program who were scheduled to complete the program within 100% of the published program length within the reporting calendar year and excludes all students who cancelled during the cancellation period.
- "Students Available for Graduation" is the number of students who began the program minus the number of students who have died, been incarcerated, or been called to active military duty.
- "Number of On-time Graduates" is the number of students who completed the program within 100% of the published program length within the reporting calendar year.
- "On-time Completion Rate" is the number of on-time graduates divided by the number of students available for graduation.
- "150% Graduates" is the number of students who completed the program within 150% of the program length (includes on-time graduates).
- "150% Completion Rate" is the number of students who completed the program in the reported calendar year within 150% of the published program length, including on-time graduates, divided by the number of students available for graduation.
- "Graduates Available for Employment" means the number of graduates minus the number of graduates unavailable for employment.
- "Graduates Unavailable for Employment" means the graduates who, after graduation, die, become incarcerated, are called to active military duty, are international students that leave the United States or do not have a visa allowing employment in the United States, or are continuing their education in an accredited or bureau-approved postsecondary institution.
- "Graduates Employed in the Field" means graduates who beginning within six months after a student completes the applicable educational program are gainfully employed, whose employment has been reported, and for whom the institution has documented verification of employment. For occupations for which the state requires passing an examination, the six months period begins after the announcement of the examination results for the first examination available after a student completes an applicable educational program.
- "Placement Rate Employed in the Field" is calculated by dividing the number of graduates gainfully employed in the field by the number of graduates available for employment.
- "Number of Graduates Taking Exam" is the number of graduates who took the first available exam in the reported calendar year.
- "First Available Exam Date" is the date for the first available exam after a student completed a program.
- "Passage Rate" is calculated by dividing the number of graduates who passed the exam by the number of graduates who took the reported licensing exam.
- "Number Who Passed First Available Exam" is the number of graduates who took and passed the first available licensing exam after completing the program.
- "Salary" is as reported by graduate or graduate's employer.



8909 Folsom Boulevard, Sacramento, CA 95826 (916) 361-1660 Website: www.sjvc.edu

• "No Salary Information Reported" is the number of graduates for whom, after making reasonable attempts, the school was not able to obtain salary information.

Effective: 11/30/2022 ©2022 Carrington College. All rights reserved

CC SAC DA SE AS Page 8 of 9



STUDENT'S RIGHT TO CANCEL

Students have the right to cancel the enrollment agreement and obtain a refund of charges paid through attendance at the first class session, or the seventh day after enrollment, whichever is later. If the student has received federal student financial aid funds, the student is entitled to a refund of monies not paid from federal student financial aid program funds.

Cancellation requests must be addressed to the Registrar and presented to Enrollment Services. The notice need not take a particular form but must be signed and dated, show that the applicant no longer wishes to enroll and include the student's contact information (name, address, phone number, email address). Cancellation requests may be hand delivered or submitted by U.S. Mail, email, or fax. If submitted by U.S. Mail, the cancellation is effective on the date postmarked.

Student Name - Print	
Student Signature	Date
School Official	

Effective: 11/30/2022 © 2022 Carrington College. All rights reserved



SCHOOL PERFORMANCE FACT SHEET

CALENDAR YEARS 2020 & 2021

Dental Hygiene - Associate of Science - (64 Weeks)

On-time Completion Rates (Graduation Rates)

Calendar Year	Number of Students Who Began the Program	Students Available for Graduation	Number of On- Time Graduates	On-Time Completion Rate
2020	60	60	5	8%
2021	30	30	0	0%

Student's Initials: _	Date:			
Initial only after vou	u have had sufficient	time to read and	understand	the information.

Students Completing Within 150% of Published Program Length

Calendar Year	Number of Students Who Began the Program	Students Available for Graduation	150% Graduates	150% Completion Rate
2018	59	59	52	88%
2019	31	31	25	81%
2020	60	60	55	92%
2021	30	30	26	87%

Student's Initials:	: Date:			
Initial only after y	ou have had sufficient	time to read and	understand th	ne information.



Job Placement Rates

Calendar Year	Number of Students Who Began the Program	Number of Graduates	Graduates Available for Employment	Graduates Employed in the Field	Placement Rate % Employed in the Field
2020	60	28	28	20	71%
2021	30	54	53	31	58%

You may obtain from the institution a list of the employment positions determined to be in the field for which a student received education and training. Please refer to college catalog or program brochure.

Gainfully Employed Categories

Part-time vs. Full-Time Employment

Calendar Year	Graduate Employed in the Field 20-29 Hours Per Week	Graduates Employed in the Field at Least 30 Hours Per Week	Total Graduates Employed in the Field
2020	5	15	20
2021	7	24	31

Single Position vs. Concurrent Aggregated Position

Calendar Year	Graduate Employed in the Field in a Single Position	Graduates Employed in the Field in Concurrent Aggregated Positions	Total Graduates Employed in the Field
2020	17	3	20
2021	30	1	31

Self-Employed/Freelance Positions

Calendar Year	Graduates Employed who are Self-Employed or Working Freelance	Total Graduates Employed in the Field
2020	0	20
2021	0	31

Institutional Employment

Calendar Year	Graduates Employed in the Field who are Employed by the Institution, an Employer Owned by the Institution, or an Employer who Shares Ownership with the Institution	Total Graduates Employed in the Field
2020	0	20
2021	0	31

Student's Initials	: Date:			
Initial only after y	ou have had sufficien	t time to read an	d understand	the information.

License Examination Passage Rates

Calendar Year	Number of Graduates Taking Exam	Number Who Passed First Available Exam	Number who Failed First Available Exam	Passage Rate
2020	29	25	4	86%
2021	42	38	4	90%

Student's	Initials	:	_ Date:						
Initial only	after y	ou have h	ad sufficien	t time to	read and	understand	the i	nformation	

Salary and Wage Information

Annual Salary and Wages Reported for graduates employed in the field

Calendar Year	2020	2021
Graduates Available for Employment	28	53
Graduates Employed in Field	20	31
\$10,001 - \$15,000	0	0
\$15,001 - \$20,000	0	0
\$20,001 - \$25,000	0	0
\$25,001 - \$30,000	0	0
\$30,001 - \$35,000	0	0
\$35,001 - \$40,000	0	0
\$40,001 - \$45,000	0	0
\$45,001 - \$50,000	3	0
\$50,001 - \$55,000	2	5
\$55,001 - \$60,000	0	2
\$60,001 - \$65,000	0	0
\$65,001 - \$70,000	0	0
\$70,001 - \$75,000	0	0
\$75,001 or More	15	19
Salary Not Reported	0	5

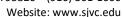
A list of sources used to substantiate salary disclosures is available from the school. To obtain this list, please ask an institutional representative.

Student's Initials:	Date:	
Initial only after you	have had sufficient f	time to read and understand the information.



Cost of Educational Program

Initial only after you hav	ve had sufficient time to read and understand the	nformation.
Student's Initials:	Date:	
Total charges may be high	gher for students that do not complete on time.	
Total Charges for the prog	gram for students completing on time in 2021: \$64,28	8
Total charges may be high	her for students that do not complete on time.	
Total Charges for the prog	gram for students completing on time in 2020: \$61,97	5





Student's Initials:

Federal Student Loan Debt

Calendar Year	Most recent three year cohort default rate, as reported by the United States Department of Education. 1	The percentage of enrolled students in 2021 and 2020 receiving federal student loans to pay for this program.		The average amount of federal student loan debt of 2021 and 2020 graduates who took out federal student loans at this institution.
2020	12.9%	91%	93%	\$15,878
2021	3.3%	53%	93%	\$14,757

¹The percentage of students who defaulted on their federal student loans is called the Cohort Default Rate (CDR). It shows the percentage of this school's students who were more than 270 days (9 months) behind on their federal student loans within three years of when the first payment was due. This is the most recent CDR reported by the U.S. Department of Education.

Date:

Initial only after you have had sufficient time to read and	understand the information.
This fact sheet is filed with the Bureau for Private Postsecond information you may have relating to completion rates, place passage rates, this fact sheet contains the information as call	ment rates, starting salaries, or license exam
Any questions a student may have regarding this fact sheet the institution may be directed to the Bureau for Private Post Suite 225, Sacramento, CA 95834, www.bppe.ca.gov, toll-fre (916) 263-1897.	secondary Education at 1747 N. Market Blvd
My signature below certifies that I have read and understand School Performance Fact Sheet was reviewed and discussed enrollment agreement.	
Student Name - Print	
Student Signature	Date
School Official	Date
	Effective: 11/30/202



Definitions

- "Number of Students Who Began the Program" means the number of students who began a program who were scheduled to complete the program within 100% of the published program length within the reporting calendar year and excludes all students who cancelled during the cancellation period.
- "Students Available for Graduation" is the number of students who began the program minus the number of students who have died, been incarcerated, or been called to active military duty.
- "Number of On-time Graduates" is the number of students who completed the program within 100% of the published program length within the reporting calendar year.
- "On-time Completion Rate" is the number of on-time graduates divided by the number of students available for graduation.
- "150% Graduates" is the number of students who completed the program within 150% of the program length (includes on-time graduates).
- "150% Completion Rate" is the number of students who completed the program in the reported calendar year within 150% of the published program length, including on-time graduates, divided by the number of students available for graduation.
- "Graduates Available for Employment" means the number of graduates minus the number of graduates unavailable for employment.
- "Graduates Unavailable for Employment" means the graduates who, after graduation, die, become incarcerated, are called to active military duty, are international students that leave the United States or do not have a visa allowing employment in the United States, or are continuing their education in an accredited or bureau-approved postsecondary institution.
- "Graduates Employed in the Field" means graduates who beginning within six months after a student completes the applicable educational program are gainfully employed, whose employment has been reported, and for whom the institution has documented verification of employment. For occupations for which the state requires passing an examination, the six months period begins after the announcement of the examination results for the first examination available after a student completes an applicable educational program.
- "Placement Rate Employed in the Field" is calculated by dividing the number of graduates gainfully employed in the field by the number of graduates available for employment.
- "Number of Graduates Taking Exam" is the number of graduates who took the first available exam
 in the reported calendar year.
- "First Available Exam Date" is the date for the first available exam after a student completed a program.
- "Passage Rate" is calculated by dividing the number of graduates who passed the exam by the number of graduates who took the reported licensing exam.
- "Number Who Passed First Available Exam" is the number of graduates who took and passed the first available licensing exam after completing the program.
- "Salary" is as reported by graduate or graduate's employer.

Effective: 11/30/2022



8909 Folsom Boulevard, Sacramento, CA 95826 (916) 361-1660 Website: www.sjvc.edu

 "No Salary Information Reported" is the number of graduates for whom, after making reasonable attempts, the school was not able to obtain salary information.



STUDENT'S RIGHT TO CANCEL

Students have the right to cancel the enrollment agreement and obtain a refund of charges paid through attendance at the first class session, or the seventh day after enrollment, whichever is later. If the student has received federal student financial aid funds, the student is entitled to a refund of monies not paid from federal student financial aid program funds.

Cancellation requests must be addressed to the Registrar and presented to Enrollment Services. The notice need not take a particular form but must be signed and dated, show that the applicant no longer wishes to enroll and include the student's contact information (name, address, phone number, email address). Cancellation requests may be hand delivered or submitted by U.S. Mail, email, or fax. If submitted by U.S. Mail, the cancellation is effective on the date postmarked.

Student Name - Print		
Student Signature	 Date	
School Official	 	



SCHOOL PERFORMANCE FACT SHEET

CALENDAR YEARS 2020 & 2021
Health Studies - Associate of Science - (42 Weeks)

On-time Completion Rates (Graduation Rates)

Calendar Year	Number of Students Who Began the Program	Students Available for Graduation	Number of On- Time Graduates	On-Time Completion Rate
2020	64	64	31	48%
2021	62	62	35	56%

Student's Initials: _	Date:			
Initial only after vou	u have had sufficient	time to read and	understand	the information.

Students Completing Within 150% of Published Program Length

Calendar Year	Number of Students Who Began the Program	Students Available for Graduation	150% Graduates	150% Completion Rate
2020	64	64	34	53%
2021	62	62	41	66%

Student's Initials	s: Date:		
Initial only after	you have had sufficient ti	ime to read and understand the infor	mation.



Job Placement Rates

Calendar Year	Number of Students Who Began the Program	Number of Graduates	Graduates Available for Employment	Graduates Employed in the Field	Placement Rate % Employed in the Field
2020	64	36	32	17	53%
2021	62	38	35	23	66%

You may obtain from the institution a list of the employment positions determined to be in the field for which a student received education and training. Please refer to college catalog or program brochure. The number of 2021 Graduate(s) Employed in Field in includes 8 Graduate(s) that began their employment with that employer more than six months prior to their graduation date. The number of 2020 Graduate(s) Employed in Field in includes 11 Graduate(s) that began their employment with that employer more than six months prior to their graduation date. In each case the graduate attested a material benefit as a result of the completion of the program.

Gainfully Employed Categories

Part-time vs. Full-Time Employment

Calendar Year	Graduate Employed in the Field 20-29 Hours Per Week	Graduates Employed in the Field at Least 30 Hours Per Week	Total Graduates Employed in the Field
2020	0	17	17
2021	2	21	23

Single Position vs. Concurrent Aggregated Position

Calendar Year	Graduate Employed in the Field in a Single Position	Graduates Employed in the Field in Concurrent Aggregated Positions	Total Graduates Employed in the Field
2020	17	0	17
2021	21	2	23



Self-Employed/Freelance Positions

Calendar Year	Graduates Employed who are Self-Employed or Working Freelance	Total Graduates Employed in the Field
2020	0	17
2021	0	23

Institutional Employment

Calendar Year	Graduates Employed in the Field who are Employed by the Institution, an Employer Owned by the Institution, or an Employer who Shares Ownership with the Institution	Total Graduates Employed in the Field
2020	1	17
2021	0	23

Student's Initials	: Date:			
Initial only after y	ou have had sufficien	t time to read and	d understand	the information.

License Examination Passage Rates

Calendar Year	Number of Graduates Taking Exam	Number Who Passed First Available Exam	Number who Failed First Available Exam	Passage Rate
2020	N/A	N/A	N/A	N/A
2021	N/A	N/A	N/A	N/A

Licensure examination passage data is not available from the state agency administering the examination. We are unable to collect data from 38 graduates.

Student's	Initials	: Date:	
Initial only	after y	ou have had suf	ficient time to read and understand the information.

Salary and Wage Information

Annual Salary and Wages Reported for graduates employed in the field

Calendar Year	2020	2021
Graduates Available for Employment	32	35
Graduates Employed in Field	17	23
\$10,001 - \$15,000	0	0
\$15,001 - \$20,000	0	0
\$20,001 - \$25,000	1	0
\$25,001 - \$30,000	2	8
\$30,001 - \$35,000	4	4
\$35,001 - \$40,000	3	3
\$40,001 - \$45,000	1	1
\$45,001 - \$50,000	2	0
\$50,001 - \$55,000	0	0
\$55,001 - \$60,000	0	0
\$60,001 - \$65,000	1	2
\$65,001 - \$70,000	0	0
\$70,001 - \$75,000	0	0
\$75,001 or More	1	0
Salary Not Reported	2	5

A list of sources used to substantiate salary disclosures is available from the school. To obtain this list, please ask an institutional representative.

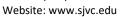
Student's Initials	: Date:	
Initial only after y	ou have had sufficient time	to read and understand the information.



Cost of Educational Program

Total Charges for the program for students completing on time in 2020: \$14,596 Total charges may be higher for students that do not complete on time. Total Charges for the program for students completing on time in 2021: \$14,813 Total charges may be higher for students that do not complete on time.

Student's Initials:	: Date:	
Initial only after y	ou have had sufficient	time to read and understand the information.





Student's Initials:

Federal Student Loan Debt

Calendar Year	Most recent three year cohort default rate, as reported by the United States Department of Education. 1	The percentage of enrolled students in 2021 and 2020 receiving federal student loans to pay for this program.		The average amount of federal student loan debt of 2021 and 2020 graduates who took out federal student loans at this institution.
2020	12.9%	70%	94%	\$15,878
2021	3.3%	63%	95%	\$14,757

¹The percentage of students who defaulted on their federal student loans is called the Cohort Default Rate (CDR). It shows the percentage of this school's students who were more than 270 days (9 months) behind on their federal student loans within three years of when the first payment was due. This is the most recent CDR reported by the U.S. Department of Education.

Date:

Initial only after you have had sufficient time to read and	understand the information.
This fact sheet is filed with the Bureau for Private Postsecond information you may have relating to completion rates, place passage rates, this fact sheet contains the information as call	ment rates, starting salaries, or license exam
Any questions a student may have regarding this fact sheet the institution may be directed to the Bureau for Private Post Suite 225, Sacramento, CA 95834, www.bppe.ca.gov, toll-fre (916) 263-1897.	secondary Education at 1747 N. Market Blvd
My signature below certifies that I have read and understand School Performance Fact Sheet was reviewed and discusse enrollment agreement.	
Student Name - Print	
Student Signature	Date
School Official	Date
	Effective: 11/30/202

Page 6 of 9

Definitions

- "Number of Students Who Began the Program" means the number of students who began a program
 who were scheduled to complete the program within 100% of the published program length within
 the reporting calendar year and excludes all students who cancelled during the cancellation period.
- "Students Available for Graduation" is the number of students who began the program minus the number of students who have died, been incarcerated, or been called to active military duty.
- "Number of On-time Graduates" is the number of students who completed the program within 100% of the published program length within the reporting calendar year.
- "On-time Completion Rate" is the number of on-time graduates divided by the number of students available for graduation.
- "150% Graduates" is the number of students who completed the program within 150% of the program length (includes on-time graduates).
- "150% Completion Rate" is the number of students who completed the program in the reported calendar year within 150% of the published program length, including on-time graduates, divided by the number of students available for graduation.
- "Graduates Available for Employment" means the number of graduates minus the number of graduates unavailable for employment.
- "Graduates Unavailable for Employment" means the graduates who, after graduation, die, become incarcerated, are called to active military duty, are international students that leave the United States or do not have a visa allowing employment in the United States, or are continuing their education in an accredited or bureau-approved postsecondary institution.
- "Graduates Employed in the Field" means graduates who beginning within six months after a student completes the applicable educational program are gainfully employed, whose employment has been reported, and for whom the institution has documented verification of employment. For occupations for which the state requires passing an examination, the six months period begins after the announcement of the examination results for the first examination available after a student completes an applicable educational program.
- "Placement Rate Employed in the Field" is calculated by dividing the number of graduates gainfully employed in the field by the number of graduates available for employment.
- "Number of Graduates Taking Exam" is the number of graduates who took the first available exam
 in the reported calendar year.
- "First Available Exam Date" is the date for the first available exam after a student completed a program.
- "Passage Rate" is calculated by dividing the number of graduates who passed the exam by the number of graduates who took the reported licensing exam.
- "Number Who Passed First Available Exam" is the number of graduates who took and passed the first available licensing exam after completing the program.
- "Salary" is as reported by graduate or graduate's employer.



8909 Folsom Boulevard, Sacramento, CA 95826 (916) 361-1660 Website: www.sjvc.edu

• "No Salary Information Reported" is the number of graduates for whom, after making reasonable attempts, the school was not able to obtain salary information.



STUDENT'S RIGHT TO CANCEL

Students have the right to cancel the enrollment agreement and obtain a refund of charges paid through attendance at the first class session, or the seventh day after enrollment, whichever is later. If the student has received federal student financial aid funds, the student is entitled to a refund of monies not paid from federal student financial aid program funds.

Cancellation requests must be addressed to the Registrar and presented to Enrollment Services. The notice need not take a particular form but must be signed and dated, show that the applicant no longer wishes to enroll and include the student's contact information (name, address, phone number, email address). Cancellation requests may be hand delivered or submitted by U.S. Mail, email, or fax. If submitted by U.S. Mail, the cancellation is effective on the date postmarked.

Student Name - Print		
Student Signature	 Date	
School Official		



SCHOOL PERFORMANCE FACT SHEET

CALENDAR YEARS 2020 & 2021 LVN to ADN - Associate of Science - (32 Weeks)

On-time Completion Rates (Graduation Rates)

Calendar Year	Number of Students Who Began the Program	Students Available for Graduation	Number of On- Time Graduates	On-Time Completion Rate
2020	71	71	0	0%
2021	48	48	48	100%

Student's Initials	s: Date: ˌ			
Initial only after	you have had suff	icient time to read and	l understand	the information.

Students Completing Within 150% of Published Program Length

Calendar Year	Number of Students Who Began the Program	Students Available for Graduation	150% Graduates	150% Completion Rate
2020	71	71	57	80%
2021	48	48	48	100%

Student's Initi	als:	Date:	_	
Initial only aft	er you have ha	ad sufficient time to read	l and understand the inform	nation.



Job Placement Rates

Calendar Year	Number of Students Who Began the Program	Number of Graduates	Graduates Available for Employment	Graduates Employed in the Field	Placement Rate % Employed in the Field
2020	71	71	64	35	55%
2021	48	48	47	35	74%

You may obtain from the institution a list of the employment positions determined to be in the field for which a student received education and training. Please refer to college catalog or program brochure. The number of 2021 Graduate(s) Employed in Field in includes 9 Graduate(s) that began their employment with that employer more than six months prior to their graduation date. The number of 2020 Graduate(s) Employed in Field in includes 11 Graduate(s) that began their employment with that employer more than six months prior to their graduation date. In each case the graduate attested a material benefit as a result of the completion of the program.

Gainfully Employed Categories

Part-time vs. Full-Time Employment

Calendar Year	Graduate Employed in the Field 20-29 Hours Per Week	Graduates Employed in the Field at Least 30 Hours Per Week	Total Graduates Employed in the Field
2020	4	31	35
2021	4	31	35

Single Position vs. Concurrent Aggregated Position

Calendar Year	Graduate Employed in the Field in a Single Position	Graduates Employed in the Field in Concurrent Aggregated Positions	Total Graduates Employed in the Field
2020	34	1	35
2021	35	0	35

Self-Employed/Freelance Positions

Calendar Year	Graduates Employed who are Self-Employed or Working Freelance	Total Graduates Employed in the Field
2020	0	35
2021	0	35

Institutional Employment

Calendar Year	Graduates Employed in the Field who are Employed by the Institution, an Employer Owned by the Institution, or an Employer who Shares Ownership with the Institution	Total Graduates Employed in the Field
2020	0	35
2021	0	35

Student's Initials	: Date:			
Initial only after y	ou have had sufficien	t time to read and	d understand	the information.

License Examination Passage Rates

Calendar Year	Number of Graduates Taking Exam	Number Who Passed First Available Exam	Number who Failed First Available Exam	Passage Rate
2020	56	39	17	69%
2021	77	60	17	78%

Student's	Initials): l	Date:					
Initial only	after y	you have ha	d sufficient	time to re	ad and ı	understan	d the i	nformation.

Salary and Wage Information

Annual Salary and Wages Reported for graduates employed in the field

Calendar Year	2020	2021
Graduates Available for Employment	64	47
Graduates Employed in Field	35	35
\$10,001 - \$15,000	0	0
\$15,001 - \$20,000	0	0
\$20,001 - \$25,000	0	0
\$25,001 - \$30,000	0	0
\$30,001 - \$35,000	0	0
\$35,001 - \$40,000	0	0
\$40,001 - \$45,000	2	0
\$45,001 - \$50,000	2	0
\$50,001 - \$55,000	1	0
\$55,001 - \$60,000	0	0
\$60,001 - \$65,000	0	0
\$65,001 - \$70,000	1	0
\$70,001 - \$75,000	7	2
\$75,001 or More	20	8
Salary Not Reported	2	25

A list of sources used to substantiate salary disclosures is available from the school. To obtain this list, please ask an institutional representative.


Student's Initials:	Date:			
Initial only after yo	u have had sufficient	time to read and	understand t	the information.



Cost of Educational Program

Total Charges for the program for students completing on time in 2020: \$37,961 Total charges may be higher for students that do not complete on time. Total Charges for the program for students completing on time in 2021: \$41,733 Total charges may be higher for students that do not complete on time.

Student's Initials:	_ Date:
Initial only after you have h	ad sufficient time to read and understand the information.





Student's Initials:

Federal Student Loan Debt

Calendar Year	Most recent three year cohort default rate, as reported by the United States Department of Education. 1	The percentage of enrolled students in 2021 and 2020 receiving federal student loans to pay for this program.		The average amount of federal student loan debt of 2021 and 2020 graduates who took out federal student loans at this institution.
2020	12.9%	47%	87%	\$15,878
2021	3.3%	87%	90%	\$14,757

¹The percentage of students who defaulted on their federal student loans is called the Cohort Default Rate (CDR). It shows the percentage of this school's students who were more than 270 days (9 months) behind on their federal student loans within three years of when the first payment was due. This is the most recent CDR reported by the U.S. Department of Education.

Date:

Initial only after you have had s	ufficient time to read and u	inderstand the information.
This fact sheet is filed with the Buinformation you may have relating passage rates, this fact sheet con	to completion rates, placem	ent rates, starting salaries, or license exam
the institution may be directed to t	the Bureau for Private Posts	nat have not been satisfactorily answered by econdary Education at 1747 N. Market Blvd telephone number (888) 370-7589 or by fax
, ,		his School Performance Fact Sheet. The with a school official prior to signing an
Student Name - Print	·	
Student Signature		Date
School Official	·	Date
CC SAC LVNRN AS	Page 6 of 9	Effective: 11/30/202 ©2022 Carrington College. All rights reserve



Definitions

- "Number of Students Who Began the Program" means the number of students who began a program
 who were scheduled to complete the program within 100% of the published program length within
 the reporting calendar year and excludes all students who cancelled during the cancellation period.
- "Students Available for Graduation" is the number of students who began the program minus the number of students who have died, been incarcerated, or been called to active military duty.
- "Number of On-time Graduates" is the number of students who completed the program within 100% of the published program length within the reporting calendar year.
- "On-time Completion Rate" is the number of on-time graduates divided by the number of students available for graduation.
- "150% Graduates" is the number of students who completed the program within 150% of the program length (includes on-time graduates).
- "150% Completion Rate" is the number of students who completed the program in the reported calendar year within 150% of the published program length, including on-time graduates, divided by the number of students available for graduation.
- "Graduates Available for Employment" means the number of graduates minus the number of graduates unavailable for employment.
- "Graduates Unavailable for Employment" means the graduates who, after graduation, die, become incarcerated, are called to active military duty, are international students that leave the United States or do not have a visa allowing employment in the United States, or are continuing their education in an accredited or bureau-approved postsecondary institution.
- "Graduates Employed in the Field" means graduates who beginning within six months after a student completes the applicable educational program are gainfully employed, whose employment has been reported, and for whom the institution has documented verification of employment. For occupations for which the state requires passing an examination, the six months period begins after the announcement of the examination results for the first examination available after a student completes an applicable educational program.
- "Placement Rate Employed in the Field" is calculated by dividing the number of graduates gainfully employed in the field by the number of graduates available for employment.
- "Number of Graduates Taking Exam" is the number of graduates who took the first available exam
 in the reported calendar year.
- "First Available Exam Date" is the date for the first available exam after a student completed a program.
- "Passage Rate" is calculated by dividing the number of graduates who passed the exam by the number of graduates who took the reported licensing exam.
- "Number Who Passed First Available Exam" is the number of graduates who took and passed the first available licensing exam after completing the program.
- "Salary" is as reported by graduate or graduate's employer.



8909 Folsom Boulevard, Sacramento, CA 95826 (916) 361-1660

Website: www.sjvc.edu

 "No Salary Information Reported" is the number of graduates for whom, after making reasonable attempts, the school was not able to obtain salary information.



STUDENT'S RIGHT TO CANCEL

Students have the right to cancel the enrollment agreement and obtain a refund of charges paid through attendance at the first class session, or the seventh day after enrollment, whichever is later. If the student has received federal student financial aid funds, the student is entitled to a refund of monies not paid from federal student financial aid program funds.

Cancellation requests must be addressed to the Registrar and presented to Enrollment Services. The notice need not take a particular form but must be signed and dated, show that the applicant no longer wishes to enroll and include the student's contact information (name, address, phone number, email address). Cancellation requests may be hand delivered or submitted by U.S. Mail, email, or fax. If submitted by U.S. Mail, the cancellation is effective on the date postmarked.

Student Name - Print	
Student Signature	 Date
School Official	



SCHOOL PERFORMANCE FACT SHEET

CALENDAR YEARS 2020 & 2021 LVN to ADN - Certificate - (32 Weeks)

On-time Completion Rates (Graduation Rates)

Calendar Year	Number of Students Who Began the Program	Students Available for Graduation	Number of On- Time Graduates	On-Time Completion Rate
2020	0	N/A	N/A	N/A
2021	0	N/A	N/A	N/A

Student's Initials	s: Date: ˌ			
Initial only after	you have had suff	icient time to read and	l understand	the information.

Students Completing Within 150% of Published Program Length

Calendar Year	Number of Students Who Began the Program	Students Available for Graduation	150% Graduates	150% Completion Rate
2020	0	N/A	N/A	N/A
2021	0	N/A	N/A	N/A

Student's Initi	als:	Date:	_	
Initial only aft	er you have ha	ad sufficient time to read	l and understand the inform	nation.



Job Placement Rates

Calendar Year	Number of Students Who Began the Program	Number of Graduates	Graduates Available for Employment	Graduates Employed in the Field	Placement Rate % Employed in the Field
2020	0	0	N/A	N/A	N/A
2021	0	0	N/A	N/A	N/A

You may obtain from the institution a list of the employment positions determined to be in the field for which a student received education and training. Please refer to college catalog or program brochure.

Gainfully Employed Categories

Part-time vs. Full-Time Employment

Calendar Year	Graduate Employed in the Field 20-29 Hours Per Week	Graduates Employed in the Field at Least 30 Hours Per Week	Total Graduates Employed in the Field
2020	N/A	N/A	N/A
2021	N/A	N/A	N/A

Single Position vs. Concurrent Aggregated Position

Calendar Year	Graduate Employed in the Field in a Single Position	Graduates Employed in the Field in Concurrent Aggregated Positions	Total Graduates Employed in the Field
2020	N/A	N/A	N/A
2021	N/A	N/A	N/A



Self-Employed/Freelance Positions

Calendar Year	Graduates Employed who are Self-Employed or Working Freelance	Total Graduates Employed in the Field
2020	N/A	N/A
2021	N/A	N/A

Institutional Employment

Calendar Year	Graduates Employed in the Field who are Employed by the Institution, an Employer Owned by the Institution, or an Employer who Shares Ownership with the Institution	Total Graduates Employed in the Field
2020	N/A	N/A
2021	N/A	N/A

Student's Initials	: Date:			
Initial only after y	ou have had sufficien	t time to read and	d understand	the information.

License Examination Passage Rates

Calendar Year	Number of Graduates Taking Exam	Number Who Passed First Available Exam	Number who Failed First Available Exam	Passage Rate
2020	N/A	N/A	N/A	N/A
2021	N/A	N/A	N/A	N/A

Licensure examination passage data is not available from the state agency administering the examination. We are unable to collect data from 0 graduates.

Student's	Initials	: Date:	
Initial only	after y	ou have had suff	icient time to read and understand the information.



Salary and Wage Information

Annual Salary and Wages Reported for graduates employed in the field

Calendar Year	2020	2021
Graduates Available for Employment	N/A	N/A
Graduates Employed in Field	N/A	N/A
\$10,001 - \$15,000	N/A	N/A
\$15,001 - \$20,000	N/A	N/A
\$20,001 - \$25,000	N/A	N/A
\$25,001 - \$30,000	N/A	N/A
\$30,001 - \$35,000	N/A	N/A
\$35,001 - \$40,000	N/A	N/A
\$40,001 - \$45,000	N/A	N/A
\$45,001 - \$50,000	N/A	N/A
\$50,001 - \$55,000	N/A	N/A
\$55,001 - \$60,000	N/A	N/A
\$60,001 - \$65,000	N/A	N/A
\$65,001 - \$70,000	N/A	N/A
\$70,001 - \$75,000	N/A	N/A
\$75,001 or More	N/A	N/A
Salary Not Reported	N/A	N/A

A list of sources used to substantiate salary disclosures is available from the school. To obtain this list, please ask an institutional representative.

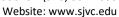
Student's Initials	: Date:	
Initial only after y	ou have had sufficient time	to read and understand the information.



Cost of Educational Program

Total Charges for the program for students completing on time in 2020: \$37,961 Total charges may be higher for students that do not complete on time. Total Charges for the program for students completing on time in 2021: \$41,733 Total charges may be higher for students that do not complete on time.

Student's Initials:	Date:
Initial only after you have ha	ad sufficient time to read and understand the information.





Federal Student Loan Debt

Calendar Year	Most recent three year cohort default rate, as reported by the United States Department of Education. 1	The percentage of enrolled students in 2021 and 2020 receiving federal student loans to pay for this program.		The average amount of federal student loan debt of 2021 and 2020 graduates who took out federal student loans at this institution.
2020	12.9%	N/A	N/A	\$15,878
2021	3.3%	N/A	N/A	\$14,757

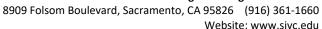
¹The percentage of students who defaulted on their federal student loans is called the Cohort Default Rate (CDR). It shows the percentage of this school's students who were more than 270 days (9 months) behind on their federal student loans within three years of when the first payment was due. This is the most recent CDR reported by the U.S. Department of Education.

Date:

Initial only after you have had sufficient time to read and	d understand the information.
This fact sheet is filed with the Bureau for Private Postsecon information you may have relating to completion rates, place passage rates, this fact sheet contains the information as care	ement rates, starting salaries, or license exam
Any questions a student may have regarding this fact sheet the institution may be directed to the Bureau for Private Pos Suite 225, Sacramento, CA 95834, www.bppe.ca.gov, toll-fre (916) 263-1897.	tsecondary Education at 1747 N. Market Blvd
My signature below certifies that I have read and understand School Performance Fact Sheet was reviewed and discusse enrollment agreement.	
Student Name - Print	-
Student Signature	Date
School Official	- Date
	Effective: 11/30/202

©2022 Carrington College. All rights reserved

Student's Initials:





Definitions

- "Number of Students Who Began the Program" means the number of students who began a program who were scheduled to complete the program within 100% of the published program length within the reporting calendar year and excludes all students who cancelled during the cancellation period.
- "Students Available for Graduation" is the number of students who began the program minus the number of students who have died, been incarcerated, or been called to active military duty.
- "Number of On-time Graduates" is the number of students who completed the program within 100% of the published program length within the reporting calendar year.
- "On-time Completion Rate" is the number of on-time graduates divided by the number of students available for graduation.
- "150% Graduates" is the number of students who completed the program within 150% of the program length (includes on-time graduates).
- "150% Completion Rate" is the number of students who completed the program in the reported calendar year within 150% of the published program length, including on-time graduates, divided by the number of students available for graduation.
- "Graduates Available for Employment" means the number of graduates minus the number of graduates unavailable for employment.
- "Graduates Unavailable for Employment" means the graduates who, after graduation, die, become incarcerated, are called to active military duty, are international students that leave the United States or do not have a visa allowing employment in the United States, or are continuing their education in an accredited or bureau-approved postsecondary institution.
- "Graduates Employed in the Field" means graduates who beginning within six months after a student completes the applicable educational program are gainfully employed, whose employment has been reported, and for whom the institution has documented verification of employment. For occupations for which the state requires passing an examination, the six months period begins after the announcement of the examination results for the first examination available after a student completes an applicable educational program.
- "Placement Rate Employed in the Field" is calculated by dividing the number of graduates gainfully employed in the field by the number of graduates available for employment.
- "Number of Graduates Taking Exam" is the number of graduates who took the first available exam in the reported calendar year.
- "First Available Exam Date" is the date for the first available exam after a student completed a program.
- "Passage Rate" is calculated by dividing the number of graduates who passed the exam by the number of graduates who took the reported licensing exam.
- "Number Who Passed First Available Exam" is the number of graduates who took and passed the first available licensing exam after completing the program.
- "Salary" is as reported by graduate or graduate's employer.



8909 Folsom Boulevard, Sacramento, CA 95826 (916) 361-1660

Website: www.sjvc.edu

 "No Salary Information Reported" is the number of graduates for whom, after making reasonable attempts, the school was not able to obtain salary information.



STUDENT'S RIGHT TO CANCEL

Students have the right to cancel the enrollment agreement and obtain a refund of charges paid through attendance at the first class session, or the seventh day after enrollment, whichever is later. If the student has received federal student financial aid funds, the student is entitled to a refund of monies not paid from federal student financial aid program funds.

Cancellation requests must be addressed to the Registrar and presented to Enrollment Services. The notice need not take a particular form but must be signed and dated, show that the applicant no longer wishes to enroll and include the student's contact information (name, address, phone number, email address). Cancellation requests may be hand delivered or submitted by U.S. Mail, email, or fax. If submitted by U.S. Mail, the cancellation is effective on the date postmarked.

Student Name - Print	
Student Signature	 Date
School Official	



SCHOOL PERFORMANCE FACT SHEET

CALENDAR YEARS 2020 & 2021
Medical Assisting - Certificate - (36 Weeks)

On-time Completion Rates (Graduation Rates)

Calendar Year	Number of Students Who Began the Program	Students Available for Graduation	Number of On- Time Graduates	On-Time Completion Rate
2020	135	135	53	39%
2021	176	176	75	43%

Student's Initials	s: Date: ˌ			
Initial only after	you have had suff	icient time to read and	l understand	the information.

Students Completing Within 150% of Published Program Length

Calendar Year	Number of Students Who Began the Program	Students Available for Graduation	150% Graduates	150% Completion Rate
2020	135	135	74	55%
2021	176	176	105	60%

Student's Initi	als:	Date:	_	
Initial only aft	er you have ha	ad sufficient time to read	l and understand the inform	nation.

Job Placement Rates

Calendar Year	Number of Students Who Began the Program	Number of Graduates	Graduates Available for Employment	Graduates Employed in the Field	Placement Rate % Employed in the Field
2020	135	82	77	60	78%
2021	176	108	101	83	82%

You may obtain from the institution a list of the employment positions determined to be in the field for which a student received education and training. Please refer to college catalog or program brochure. The number of 2021 Graduate(s) Employed in Field in includes 2 Graduate(s) that began their employment with that employer more than six months prior to their graduation date. In each case the graduate attested a material benefit as a result of the completion of the program.

Gainfully Employed Categories

Part-time vs. Full-Time Employment

Calendar Year	Graduate Employed in the Field 20-29 Hours Per Week	Graduates Employed in the Field at Least 30 Hours Per Week	Total Graduates Employed in the Field
2020	8	52	60
2021	11	72	83

Single Position vs. Concurrent Aggregated Position

	Calendar Year	Graduate Employed in the Field in a Single Position	Graduates Employed in the Field in Concurrent Aggregated Positions	Total Graduates Employed in the Field
Ī	2020	59	1	60
	2021	81	2	83



Self-Employed/Freelance Positions

Calendar Year	Graduates Employed who are Self-Employed or Working Freelance	Total Graduates Employed in the Field
2020	0	60
2021	0	83

Institutional Employment

Calendar Year	Graduates Employed in the Field who are Employed by the Institution, an Employer Owned by the Institution, or an Employer who Shares Ownership with the Institution	Total Graduates Employed in the Field
2020	0	60
2021	0	83

Student's Initials	: Date:			
Initial only after y	ou have had sufficien	t time to read and	d understand	the information.

License Examination Passage Rates

Calendar Year	Number of Graduates Taking Exam	Number Who Passed First Available Exam	Number who Failed First Available Exam	Passage Rate
2020	N/A	N/A	N/A	N/A
2021	N/A	N/A	N/A	N/A

Licensure examination passage data is not available from the state agency administering the examination. We are unable to collect data from 108 graduates.

Student's	Initials	: Date:	
Initial only	after y	ou have had suf	ficient time to read and understand the information.

Salary and Wage Information

Annual Salary and Wages Reported for graduates employed in the field

Calendar Year	2020	2021
Graduates Available for Employment	77	101
Graduates Employed in Field	60	83
\$10,001 - \$15,000	4	2
\$15,001 - \$20,000	2	5
\$20,001 - \$25,000	10	3
\$25,001 - \$30,000	30	31
\$30,001 - \$35,000	8	27
\$35,001 - \$40,000	6	9
\$40,001 - \$45,000	0	3
\$45,001 - \$50,000	0	0
\$50,001 - \$55,000	0	1
\$55,001 - \$60,000	0	1
\$60,001 - \$65,000	0	0
\$65,001 - \$70,000	0	0
\$70,001 - \$75,000	0	0
\$75,001 or More	0	0
Salary Not Reported	0	1

A list of sources used to substantiate salary disclosures is available from the school. To obtain this list, please ask an institutional representative.

Student's Initials	: Date:	
Initial only after y	ou have had sufficient time	to read and understand the information.



Cost of Educational Program

Total Charges for the program for students completing on time in 2020: \$18,858 Total charges may be higher for students that do not complete on time. Total Charges for the program for students completing on time in 2021: \$19,918 Total charges may be higher for students that do not complete on time.

Student's Initials:	Date:
Initial only after you have ha	ad sufficient time to read and understand the information.





Student's Initials:

Federal Student Loan Debt

Calendar Year	Most recent three year cohort default rate, as reported by the United States Department of Education. 1	The percentage of enrolled students in 2021 and 2020 receiving federal student loans to pay for this program.		The average amount of federal student loan debt of 2021 and 2020 graduates who took out federal student loans at this institution.
2020	12.9%	69%	89%	\$15,878
2021	3.3%	68%	90%	\$14,757

¹The percentage of students who defaulted on their federal student loans is called the Cohort Default Rate (CDR). It shows the percentage of this school's students who were more than 270 days (9 months) behind on their federal student loans within three years of when the first payment was due. This is the most recent CDR reported by the U.S. Department of Education.

Initial only after you have had sufficient time to read and	understand the information.
This fact sheet is filed with the Bureau for Private Postsecond information you may have relating to completion rates, place passage rates, this fact sheet contains the information as call	ment rates, starting salaries, or license exam
Any questions a student may have regarding this fact sheet the institution may be directed to the Bureau for Private Post Suite 225, Sacramento, CA 95834, www.bppe.ca.gov, toll-fre (916) 263-1897.	secondary Education at 1747 N. Market Blvd
My signature below certifies that I have read and understand School Performance Fact Sheet was reviewed and discusse enrollment agreement.	
Student Name - Print	
Student Signature	Date
School Official	Date
	Effective: 11/30/202

Effective: 11/30/2022 ©2022 Carrington College. All rights reserved

Date:



Definitions

- "Number of Students Who Began the Program" means the number of students who began a program who were scheduled to complete the program within 100% of the published program length within the reporting calendar year and excludes all students who cancelled during the cancellation period.
- "Students Available for Graduation" is the number of students who began the program minus the number of students who have died, been incarcerated, or been called to active military duty.
- "Number of On-time Graduates" is the number of students who completed the program within 100% of the published program length within the reporting calendar year.
- "On-time Completion Rate" is the number of on-time graduates divided by the number of students available for graduation.
- "150% Graduates" is the number of students who completed the program within 150% of the program length (includes on-time graduates).
- "150% Completion Rate" is the number of students who completed the program in the reported calendar year within 150% of the published program length, including on-time graduates, divided by the number of students available for graduation.
- "Graduates Available for Employment" means the number of graduates minus the number of graduates unavailable for employment.
- "Graduates Unavailable for Employment" means the graduates who, after graduation, die, become incarcerated, are called to active military duty, are international students that leave the United States or do not have a visa allowing employment in the United States, or are continuing their education in an accredited or bureau-approved postsecondary institution.
- "Graduates Employed in the Field" means graduates who beginning within six months after a student completes the applicable educational program are gainfully employed, whose employment has been reported, and for whom the institution has documented verification of employment. For occupations for which the state requires passing an examination, the six months period begins after the announcement of the examination results for the first examination available after a student completes an applicable educational program.
- "Placement Rate Employed in the Field" is calculated by dividing the number of graduates gainfully employed in the field by the number of graduates available for employment.
- "Number of Graduates Taking Exam" is the number of graduates who took the first available exam
 in the reported calendar year.
- "First Available Exam Date" is the date for the first available exam after a student completed a program.
- "Passage Rate" is calculated by dividing the number of graduates who passed the exam by the number of graduates who took the reported licensing exam.
- "Number Who Passed First Available Exam" is the number of graduates who took and passed the first available licensing exam after completing the program.
- "Salary" is as reported by graduate or graduate's employer.



8909 Folsom Boulevard, Sacramento, CA 95826 (916) 361-1660 Website: www.sjvc.edu

• "No Salary Information Reported" is the number of graduates for whom, after making reasonable attempts, the school was not able to obtain salary information.



STUDENT'S RIGHT TO CANCEL

Students have the right to cancel the enrollment agreement and obtain a refund of charges paid through attendance at the first class session, or the seventh day after enrollment, whichever is later. If the student has received federal student financial aid funds, the student is entitled to a refund of monies not paid from federal student financial aid program funds.

Cancellation requests must be addressed to the Registrar and presented to Enrollment Services. The notice need not take a particular form but must be signed and dated, show that the applicant no longer wishes to enroll and include the student's contact information (name, address, phone number, email address). Cancellation requests may be hand delivered or submitted by U.S. Mail, email, or fax. If submitted by U.S. Mail, the cancellation is effective on the date postmarked.

Student Name - Print	
Student Signature	 Date
School Official	



SCHOOL PERFORMANCE FACT SHEET

CALENDAR YEARS 2020 & 2021

Medical Administrative Assistant - Certificate - (36 Weeks)

On-time Completion Rates (Graduation Rates)

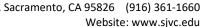
Calendar Year	Number of Students Who Began the Program	Students Available for Graduation	Number of On- Time Graduates	On-Time Completion Rate
2020	99	99	37	37%
2021	221	221	80	36%

Student's Initials	s: Date: _	
Initial only after y	you have had suffi	cient time to read and understand the information.

Students Completing Within 150% of Published Program Length

Calendar Year	Number of Students Who Began the Program	Students Available for Graduation	150% Graduates	150% Completion Rate
2020	99	99	44	44%
2021	221	221	108	49%

Student's Initi	als:	Date:	_	
Initial only aft	er you have ha	ad sufficient time to read	l and understand the inform	nation.





Job Placement Rates

Calendar Year	Number of Students Who Began the Program	Number of Graduates	Graduates Available for Employment	Graduates Employed in the Field	Placement Rate % Employed in the Field
2020	99	46	36	7	19%
2021	221	111	93	45	48%

You may obtain from the institution a list of the employment positions determined to be in the field for which a student received education and training. Please refer to college catalog or program brochure. The number of 2021 Graduate(s) Employed in Field in includes 4 Graduate(s) that began their employment with that employer more than six months prior to their graduation date. The number of 2020 Graduate(s) Employed in Field in includes 2 Graduate(s) that began their employment with that employer more than six months prior to their graduation date. In each case the graduate attested a material benefit as a result of the completion of the program.

Gainfully Employed Categories

Part-time vs. Full-Time Employment

Calendar Year	Graduate Employed in the Field 20-29 Hours Per Week	Graduates Employed in the Field at Least 30 Hours Per Week	Total Graduates Employed in the Field
2020	0	7	7
2021	1	44	45

Single Position vs. Concurrent Aggregated Position

Calendar Year	Graduate Employed in the Field in a Single Position	Graduates Employed in the Field in Concurrent Aggregated Positions	Total Graduates Employed in the Field
2020	7	0	7
2021	43	2	45

Self-Employed/Freelance Positions

Calendar Year	Graduates Employed who are Self-Employed or Working Freelance	Total Graduates Employed in the Field
2020	0	7
2021	0	45

Institutional Employment

Calendar Year	Graduates Employed in the Field who are Employed by the Institution, an Employer Owned by the Institution, or an Employer who Shares Ownership with the Institution	Total Graduates Employed in the Field
2020	0	7
2021	0	45

Student's Initials	: Date:			
Initial only after y	ou have had sufficien	t time to read and	d understand	the information.

License Examination Passage Rates

Calendar Year	Number of Graduates Taking Exam	Number Who Passed First Available Exam	Number who Failed First Available Exam	Passage Rate
2020	N/A	N/A	N/A	N/A
2021	N/A	N/A	N/A	N/A

Licensure examination passage data is not available from the state agency administering the examination. We are unable to collect data from 111 graduates.

Student's	Initials	: Date:	
Initial only	after y	ou have had suf	ficient time to read and understand the information.

Salary and Wage Information

Annual Salary and Wages Reported for graduates employed in the field

Calendar Year	2020	2021
Graduates Available for Employment	36	93
Graduates Employed in Field	7	45
\$10,001 - \$15,000	0	0
\$15,001 - \$20,000	0	0
\$20,001 - \$25,000	0	0
\$25,001 - \$30,000	3	9
\$30,001 - \$35,000	1	10
\$35,001 - \$40,000	0	1
\$40,001 - \$45,000	0	0
\$45,001 - \$50,000	0	0
\$50,001 - \$55,000	0	0
\$55,001 - \$60,000	0	0
\$60,001 - \$65,000	0	1
\$65,001 - \$70,000	0	0
\$70,001 - \$75,000	0	0
\$75,001 or More	0	0
Salary Not Reported	3	24

A list of sources used to substantiate salary disclosures is available from the school. To obtain this list, please ask an institutional representative.

Student's Initials	s: Date:	
Initial only after	you have had sufficient time to re	ad and understand the information.



Cost of Educational Program

Total Charges for the program for students completing on time in 2020: \$14,895 Total charges may be higher for students that do not complete on time. Total Charges for the program for students completing on time in 2021: \$15,608 Total charges may be higher for students that do not complete on time.

Student's Initials:	Date:
Initial only after you have ha	ad sufficient time to read and understand the information.





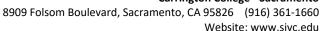
Student's Initials: _____ Date: ____

Federal Student Loan Debt

Calendar Year	Most recent three year cohort default rate, as reported by the United States Department of Education. 1	The percentage of enrolled students in 2021 and 2020 receiving federal student loans to pay for this program.		The average amount of federal student loan debt of 2021 and 2020 graduates who took out federal student loans at this institution.
2020	12.9%	66%	87%	\$15,878
2021	3.3%	73%	97%	\$14,757

¹The percentage of students who defaulted on their federal student loans is called the Cohort Default Rate (CDR). It shows the percentage of this school's students who were more than 270 days (9 months) behind on their federal student loans within three years of when the first payment was due. This is the most recent CDR reported by the U.S. Department of Education.

Initial only after you have had sufficient time to read and	understand the information.
This fact sheet is filed with the Bureau for Private Postsecon information you may have relating to completion rates, place passage rates, this fact sheet contains the information as ca	ment rates, starting salaries, or license exam
Any questions a student may have regarding this fact sheet the institution may be directed to the Bureau for Private Pos Suite 225, Sacramento, CA 95834, www.bppe.ca.gov, toll-fre (916) 263-1897.	tsecondary Education at 1747 N. Market Blvd
My signature below certifies that I have read and understand School Performance Fact Sheet was reviewed and discusse enrollment agreement.	
Student Name - Print	
Student Signature	Date
School Official	Date
	Effective: 11/30/202





Definitions

- "Number of Students Who Began the Program" means the number of students who began a program who were scheduled to complete the program within 100% of the published program length within the reporting calendar year and excludes all students who cancelled during the cancellation period.
- "Students Available for Graduation" is the number of students who began the program minus the number of students who have died, been incarcerated, or been called to active military duty.
- "Number of On-time Graduates" is the number of students who completed the program within 100% of the published program length within the reporting calendar year.
- "On-time Completion Rate" is the number of on-time graduates divided by the number of students available for graduation.
- "150% Graduates" is the number of students who completed the program within 150% of the program length (includes on-time graduates).
- "150% Completion Rate" is the number of students who completed the program in the reported calendar year within 150% of the published program length, including on-time graduates, divided by the number of students available for graduation.
- "Graduates Available for Employment" means the number of graduates minus the number of graduates unavailable for employment.
- "Graduates Unavailable for Employment" means the graduates who, after graduation, die, become incarcerated, are called to active military duty, are international students that leave the United States or do not have a visa allowing employment in the United States, or are continuing their education in an accredited or bureau-approved postsecondary institution.
- "Graduates Employed in the Field" means graduates who beginning within six months after a student completes the applicable educational program are gainfully employed, whose employment has been reported, and for whom the institution has documented verification of employment. For occupations for which the state requires passing an examination, the six months period begins after the announcement of the examination results for the first examination available after a student completes an applicable educational program.
- "Placement Rate Employed in the Field" is calculated by dividing the number of graduates gainfully employed in the field by the number of graduates available for employment.
- "Number of Graduates Taking Exam" is the number of graduates who took the first available exam in the reported calendar year.
- "First Available Exam Date" is the date for the first available exam after a student completed a program.
- "Passage Rate" is calculated by dividing the number of graduates who passed the exam by the number of graduates who took the reported licensing exam.
- "Number Who Passed First Available Exam" is the number of graduates who took and passed the first available licensing exam after completing the program.
- "Salary" is as reported by graduate or graduate's employer.



8909 Folsom Boulevard, Sacramento, CA 95826 (916) 361-1660

Website: www.sjvc.edu

• "No Salary Information Reported" is the number of graduates for whom, after making reasonable attempts, the school was not able to obtain salary information.



STUDENT'S RIGHT TO CANCEL

Students have the right to cancel the enrollment agreement and obtain a refund of charges paid through attendance at the first class session, or the seventh day after enrollment, whichever is later. If the student has received federal student financial aid funds, the student is entitled to a refund of monies not paid from federal student financial aid program funds.

Cancellation requests must be addressed to the Registrar and presented to Enrollment Services. The notice need not take a particular form but must be signed and dated, show that the applicant no longer wishes to enroll and include the student's contact information (name, address, phone number, email address). Cancellation requests may be hand delivered or submitted by U.S. Mail, email, or fax. If submitted by U.S. Mail, the cancellation is effective on the date postmarked.

Student Name - Print	
Student Signature	Date
School Official	



SCHOOL PERFORMANCE FACT SHEET

CALENDAR YEARS 2020 & 2021 Medical Assisting - Certificate - (36 Weeks)

*This program is new. Therefore, the number of students who graduate, the number of students who are placed, or the starting salary you can earn after finishing the educational program are unknown at this time. Information regarding general salary and placement statistics may be available fromgovernment sources or from the institution, but is not equivalent to actual performance data.

This program began on 10/12/2021. As of 12/1/2024, two full years of data for this program will be available.

On-time Completion Rates (Graduation Rates)

Calenda Year	Number of Students Who Began the Program	Students Available for Graduation	Number of On- Time Graduates	On-Time Completion Rate
2020	N/A	N/A	N/A	N/A
2021	N/A	N/A	N/A	N/A

Student's Initials:	Date:			
Initial only after you have	e had sufficient time	to read and	understand	the information.

Students Completing Within 150% of Published Program Length

Calendar Year	Number of Students Who Began the Program	Students Available for Graduation	150% Graduates	150% Completion Rate
2020	N/A	N/A	N/A	N/A
2021	N/A	N/A	N/A	N/A

Student's Initials:	Date: _	
Initial only after ye	ou have had suff	cient time to read and understand the information.



Job Placement Rates

Calendar Year	Number of Students Who Began the Program	Number of Graduates	Graduates Available for Employment	Graduates Employed in the Field	Placement Rate % Employed in the Field
2020	N/A	N/A	N/A	N/A	N/A
2021	N/A	N/A	N/A	N/A	N/A

You may obtain from the institution a list of the employment positions determined to be in the field for which a student received education and training. Please refer to college catalog or program brochure.

Gainfully Employed Categories

Part-time vs. Full-Time Employment

Calendar Year	Graduate Employed in the Field 20-29 Hours Per Week	Graduates Employed in the Field at Least 30 Hours Per Week	Total Graduates Employed in the Field
2020	N/A	N/A	N/A
2021	N/A	N/A	N/A

Single Position vs. Concurrent Aggregated Position

Calendar Year	Graduate Employed in the Field in a Single Position	Graduates Employed in the Field in Concurrent Aggregated Positions	Total Graduates Employed in the Field
2020	N/A	N/A	N/A
2021	N/A	N/A	N/A

Self-Employed/Freelance Positions

Calendar Year	Graduates Employed who are Self-Employed or Working Freelance	Total Graduates Employed in the Field
2020	N/A	N/A
2021	N/A	N/A

Institutional Employment

Calendar Year	Graduates Employed in the Field who are Employed by the Institution, an Employer Owned by the Institution, or an Employer who Shares Ownership with the Institution	Total Graduates Employed in the Field
2020	N/A	N/A
2021	N/A	N/A

Student's Initials	: Date:			
Initial only after y	ou have had sufficien	t time to read and	d understand	the information.

License Examination Passage Rates

Calendar Year	Number of Graduates Taking Exam	Number Who Passed First Available Exam	Number who Failed First Available Exam	Passage Rate
2020	N/A	N/A	N/A	N/A
2021	N/A	N/A	N/A	N/A

Licensure examination passage data is not available from the state agency administering the examination. We are unable to collect data from 0 graduates.

Student's	Initials	: Date:	
Initial only	after y	ou have had suf	ficient time to read and understand the information.

Salary and Wage Information

Annual Salary and Wages Reported for graduates employed in the field

Calendar Year	2020	2021
Graduates Available for Employment	N/A	N/A
Graduates Employed in Field	N/A	N/A
\$10,001 - \$15,000	N/A	N/A
\$15,001 - \$20,000	N/A	N/A
\$20,001 - \$25,000	N/A	N/A
\$25,001 - \$30,000	N/A	N/A
\$30,001 - \$35,000	N/A	N/A
\$35,001 - \$40,000	N/A	N/A
\$40,001 - \$45,000	N/A	N/A
\$45,001 - \$50,000	N/A	N/A
\$50,001 - \$55,000	N/A	N/A
\$55,001 - \$60,000	N/A	N/A
\$60,001 - \$65,000	N/A	N/A
\$65,001 - \$70,000	N/A	N/A
\$70,001 - \$75,000	N/A	N/A
\$75,001 or More	N/A	N/A
Salary Not Reported	N/A	N/A

A list of sources used to substantiate salary disclosures is available from the school. To obtain this list, please ask an institutional representative.

Student's	Initials	:: Date:	
Initial only	after y	ou have had suff	ficient time to read and understand the information.



8909 Folsom Boulevard, Sacramento, CA 95826 (916) 361-1660 Website: www.sjvc.edu

Cost of Educational Program

Total Charges for the program for students completing on time in 2020: \$19,918 Total charges may be higher for students that do not complete on time. Total Charges for the program for students completing on time in 2021: \$19,918 Total charges may be higher for students that do not complete on time.

Student's Initials:	Date:
Initial only after you have ha	ad sufficient time to read and understand the information.





Student's Initials:

Federal Student Loan Debt

Calendar Year	Most recent three year cohort default rate, as reported by the United States Department of Education. 1	The percentage of enrolled students in 2021 and 2020 receiving federal student loans to pay for this program.		The average amount of federal student loan debt of 2021 and 2020 graduates who took out federal student loans at this institution.
2020	12.9%	N/A	N/A	\$15,878
2021	3.3%	N/A	N/A	\$14,757

¹The percentage of students who defaulted on their federal student loans is called the Cohort Default Rate (CDR). It shows the percentage of this school's students who were more than 270 days (9 months) behind on their federal student loans within three years of when the first payment was due. This is the most recent CDR reported by the U.S. Department of Education.

Date:

Initial only after you have had sufficient time to read and	d understand the information.
This fact sheet is filed with the Bureau for Private Postsecon information you may have relating to completion rates, place passage rates, this fact sheet contains the information as care	ement rates, starting salaries, or license exam
Any questions a student may have regarding this fact sheet the institution may be directed to the Bureau for Private Pos Suite 225, Sacramento, CA 95834, www.bppe.ca.gov, toll-fre (916) 263-1897.	tsecondary Education at 1747 N. Market Blvd
My signature below certifies that I have read and understand School Performance Fact Sheet was reviewed and discusse enrollment agreement.	
Student Name - Print	-
Student Signature	Date
School Official	- Date
	Effective: 11/30/202

©2022 Carrington College. All rights reserved

Definitions

- "Number of Students Who Began the Program" means the number of students who began a program
 who were scheduled to complete the program within 100% of the published program length within
 the reporting calendar year and excludes all students who cancelled during the cancellation period.
- "Students Available for Graduation" is the number of students who began the program minus the number of students who have died, been incarcerated, or been called to active military duty.
- "Number of On-time Graduates" is the number of students who completed the program within 100% of the published program length within the reporting calendar year.
- "On-time Completion Rate" is the number of on-time graduates divided by the number of students available for graduation.
- "150% Graduates" is the number of students who completed the program within 150% of the program length (includes on-time graduates).
- "150% Completion Rate" is the number of students who completed the program in the reported calendar year within 150% of the published program length, including on-time graduates, divided by the number of students available for graduation.
- "Graduates Available for Employment" means the number of graduates minus the number of graduates unavailable for employment.
- "Graduates Unavailable for Employment" means the graduates who, after graduation, die, become incarcerated, are called to active military duty, are international students that leave the United States or do not have a visa allowing employment in the United States, or are continuing their education in an accredited or bureau-approved postsecondary institution.
- "Graduates Employed in the Field" means graduates who beginning within six months after a student completes the applicable educational program are gainfully employed, whose employment has been reported, and for whom the institution has documented verification of employment. For occupations for which the state requires passing an examination, the six months period begins after the announcement of the examination results for the first examination available after a student completes an applicable educational program.
- "Placement Rate Employed in the Field" is calculated by dividing the number of graduates gainfully employed in the field by the number of graduates available for employment.
- "Number of Graduates Taking Exam" is the number of graduates who took the first available exam
 in the reported calendar year.
- "First Available Exam Date" is the date for the first available exam after a student completed a program.
- "Passage Rate" is calculated by dividing the number of graduates who passed the exam by the number of graduates who took the reported licensing exam.
- "Number Who Passed First Available Exam" is the number of graduates who took and passed the first available licensing exam after completing the program.
- "Salary" is as reported by graduate or graduate's employer.



8909 Folsom Boulevard, Sacramento, CA 95826 (916) 361-1660

Website: www.sjvc.edu

 "No Salary Information Reported" is the number of graduates for whom, after making reasonable attempts, the school was not able to obtain salary information.



STUDENT'S RIGHT TO CANCEL

Students have the right to cancel the enrollment agreement and obtain a refund of charges paid through attendance at the first class session, or the seventh day after enrollment, whichever is later. If the student has received federal student financial aid funds, the student is entitled to a refund of monies not paid from federal student financial aid program funds.

Cancellation requests must be addressed to the Registrar and presented to Enrollment Services. The notice need not take a particular form but must be signed and dated, show that the applicant no longer wishes to enroll and include the student's contact information (name, address, phone number, email address). Cancellation requests may be hand delivered or submitted by U.S. Mail, email, or fax. If submitted by U.S. Mail, the cancellation is effective on the date postmarked.

Student Name - Print	
Student Signature	 Date
School Official	



SCHOOL PERFORMANCE FACT SHEET

CALENDAR YEARS 2020 & 2021

Medical Billing and Coding - Certificate - (36 Weeks)

On-time Completion Rates (Graduation Rates)

Calendar Year	Number of Students Who Began the Program	Students Available for Graduation	Number of On- Time Graduates	On-Time Completion Rate
2020	42	42	16	38%
2021	34	34	18	53%

Student's Initia	ls:	Date:			
Initial only after	you have ha	d sufficient t	ime to read	and understand	the information.

Students Completing Within 150% of Published Program Length

Calendar Year	Number of Students Who Began the Program	Students Available for Graduation	150% Graduates	150% Completion Rate
2020	42	42	25	60%
2021	34	34	23	68%

Student's Initi	als:	Date:	_	
Initial only aft	er you have ha	ad sufficient time to read	l and understand the inform	nation.

Job Placement Rates

Calendar Year	Number of Students Who Began the Program	Number of Graduates	Graduates Available for Employment	Graduates Employed in the Field	Placement Rate % Employed in the Field
2020	42	24	24	12	50%
2021	34	24	22	13	59%

You may obtain from the institution a list of the employment positions determined to be in the field for which a student received education and training. Please refer to college catalog or program brochure.

Gainfully Employed Categories

Part-time vs. Full-Time Employment

Calendar Year	Graduate Employed in the Field 20-29 Hours Per Week	Graduates Employed in the Field at Least 30 Hours Per Week	Total Graduates Employed in the Field
2020	2	10	12
2021	0	13	13

Single Position vs. Concurrent Aggregated Position

Calendar Year	Graduate Employed in the Field in a Single Position	Graduates Employed in the Field in Concurrent Aggregated Positions	Total Graduates Employed in the Field
2020	12	0	12
2021	13	0	13



Self-Employed/Freelance Positions

Calendar Year	Graduates Employed who are Self-Employed or Working Freelance	Total Graduates Employed in the Field	
2020	0	12	
2021	0	13	

Institutional Employment

Calendar Year	Graduates Employed in the Field who are Employed by the Institution, an Employer Owned by the Institution, or an Employer who Shares Ownership with the Institution	Total Graduates Employed in the Field
2020	0	12
2021	0	13

Student's Initials	: Date:			
Initial only after y	ou have had sufficien	t time to read and	d understand	the information.

License Examination Passage Rates

Calendar Year	Number of Graduates Taking Exam	Number Who Passed First Available Exam	Number who Failed First Available Exam	Passage Rate
2020	N/A	N/A	N/A	N/A
2021	N/A	N/A	N/A	N/A

Licensure examination passage data is not available from the state agency administering the examination. We are unable to collect data from 24 graduates.

Student's	Initials	: Date:	
Initial only	after y	ou have had suf	ficient time to read and understand the information.



Salary and Wage Information

Annual Salary and Wages Reported for graduates employed in the field

Calendar Year	2020	2021
Graduates Available for Employment	24	22
Graduates Employed in Field	12	13
\$10,001 - \$15,000	0	0
\$15,001 - \$20,000	1	0
\$20,001 - \$25,000	0	1
\$25,001 - \$30,000	2	2
\$30,001 - \$35,000	0	2
\$35,001 - \$40,000	0	0
\$40,001 - \$45,000	0	0
\$45,001 - \$50,000	0	0
\$50,001 - \$55,000	0	0
\$55,001 - \$60,000	0	0
\$60,001 - \$65,000	0	0
\$65,001 - \$70,000	0	0
\$70,001 - \$75,000	0	0
\$75,001 or More	0	0
Salary Not Reported	9	8

A list of sources used to substantiate salary disclosures is available from the school. To obtain this list, please ask an institutional representative.

Student's Initials	: Date:	
Initial only after y	ou have had sufficient time	to read and understand the information.

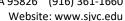


Cost of Educational Program

Total Charges for the program for students completing on time in 2020: \$19,579 Total charges may be higher for students that do not complete on time. Total Charges for the program for students completing on time in 2021: \$19,918 Total charges may be higher for students that do not complete on time.

Student's Initials:	Date:
Initial only after you have ha	ad sufficient time to read and understand the information.

Page 5 of 9





Student's Initials: _____ Date: ____

Federal Student Loan Debt

Calendar Year	Most recent three year cohort default rate, as reported by the United States Department of Education. 1	The percentage of enrolled students in 2021 and 2020 receiving federal student loans to pay for this program.		The average amount of federal student loan debt of 2021 and 2020 graduates who took out federal student loans at this institution.
2020	12.9%	78%	96%	\$15,878
2021	3.3%	81%	88%	\$14,757

¹The percentage of students who defaulted on their federal student loans is called the Cohort Default Rate (CDR). It shows the percentage of this school's students who were more than 270 days (9 months) behind on their federal student loans within three years of when the first payment was due. This is the most recent CDR reported by the U.S. Department of Education.

Initial only after you have had sufficient time to read and	understand the information.
This fact sheet is filed with the Bureau for Private Postsecond information you may have relating to completion rates, placed passage rates, this fact sheet contains the information as call	ment rates, starting salaries, or license exam
Any questions a student may have regarding this fact sheet the institution may be directed to the Bureau for Private Post Suite 225, Sacramento, CA 95834, www.bppe.ca.gov, toll-fre (916) 263-1897.	secondary Education at 1747 N. Market Blvd
My signature below certifies that I have read and understand School Performance Fact Sheet was reviewed and discussed enrollment agreement.	
Student Name - Print	
Student Signature	Date
School Official	Date
COCACAMPO CEPT	Effective: 11/30/202



Definitions

- "Number of Students Who Began the Program" means the number of students who began a program who were scheduled to complete the program within 100% of the published program length within the reporting calendar year and excludes all students who cancelled during the cancellation period.
- "Students Available for Graduation" is the number of students who began the program minus the number of students who have died, been incarcerated, or been called to active military duty.
- "Number of On-time Graduates" is the number of students who completed the program within 100% of the published program length within the reporting calendar year.
- "On-time Completion Rate" is the number of on-time graduates divided by the number of students available for graduation.
- "150% Graduates" is the number of students who completed the program within 150% of the program length (includes on-time graduates).
- "150% Completion Rate" is the number of students who completed the program in the reported calendar year within 150% of the published program length, including on-time graduates, divided by the number of students available for graduation.
- "Graduates Available for Employment" means the number of graduates minus the number of graduates unavailable for employment.
- "Graduates Unavailable for Employment" means the graduates who, after graduation, die, become incarcerated, are called to active military duty, are international students that leave the United States or do not have a visa allowing employment in the United States, or are continuing their education in an accredited or bureau-approved postsecondary institution.
- "Graduates Employed in the Field" means graduates who beginning within six months after a student completes the applicable educational program are gainfully employed, whose employment has been reported, and for whom the institution has documented verification of employment. For occupations for which the state requires passing an examination, the six months period begins after the announcement of the examination results for the first examination available after a student completes an applicable educational program.
- "Placement Rate Employed in the Field" is calculated by dividing the number of graduates gainfully employed in the field by the number of graduates available for employment.
- "Number of Graduates Taking Exam" is the number of graduates who took the first available exam
 in the reported calendar year.
- "First Available Exam Date" is the date for the first available exam after a student completed a program.
- "Passage Rate" is calculated by dividing the number of graduates who passed the exam by the number of graduates who took the reported licensing exam.
- "Number Who Passed First Available Exam" is the number of graduates who took and passed the first available licensing exam after completing the program.
- "Salary" is as reported by graduate or graduate's employer.



8909 Folsom Boulevard, Sacramento, CA 95826 (916) 361-1660

Website: www.sjvc.edu

 "No Salary Information Reported" is the number of graduates for whom, after making reasonable attempts, the school was not able to obtain salary information.

Page 8 of 9



STUDENT'S RIGHT TO CANCEL

Students have the right to cancel the enrollment agreement and obtain a refund of charges paid through attendance at the first class session, or the seventh day after enrollment, whichever is later. If the student has received federal student financial aid funds, the student is entitled to a refund of monies not paid from federal student financial aid program funds.

Cancellation requests must be addressed to the Registrar and presented to Enrollment Services. The notice need not take a particular form but must be signed and dated, show that the applicant no longer wishes to enroll and include the student's contact information (name, address, phone number, email address). Cancellation requests may be hand delivered or submitted by U.S. Mail, email, or fax. If submitted by U.S. Mail, the cancellation is effective on the date postmarked.

Student Name - Print	
Student Signature	 Date
School Official	



SCHOOL PERFORMANCE FACT SHEET

CALENDAR YEARS 2020 & 2021

Medical Billing and Coding - Certificate - (36 Weeks)

On-time Completion Rates (Graduation Rates)

Calendar Year	Number of Students Who Began the Program	Students Available for Graduation	Number of On- Time Graduates	On-Time Completion Rate
2020	249	249	81	33%
2021	550	550	269	49%

Student's Initials	s: Date: ˌ			
Initial only after	you have had suff	icient time to read and	l understand	the information.

Students Completing Within 150% of Published Program Length

Calendar Year	Number of Students Who Began the Program	Students Available for Graduation	150% Graduates	150% Completion Rate
2020	249	249	109	44%
2021	550	550	320	58%

Student's Initials	s: Date:		
Initial only after	you have had sufficient ti	ime to read and understand the infor	mation.



Job Placement Rates

Calend		Number of Students Who Began the Program	Number of Graduates	Graduates Available for Employment	Graduates Employed in the Field	Placement Rate % Employed in the Field
2020)	249	119	103	24	23%
2021		550	341	303	138	46%

You may obtain from the institution a list of the employment positions determined to be in the field for which a student received education and training. Please refer to college catalog or program brochure. The number of 2021 Graduate(s) Employed in Field in includes 50 Graduate(s) that began their employment with that employer more than six months prior to their graduation date. The number of 2020 Graduate(s) Employed in Field in includes 11 Graduate(s) that began their employment with that employer more than six months prior to their graduation date. In each case the graduate attested a material benefit as a result of the completion of the program.

Gainfully Employed Categories

Part-time vs. Full-Time Employment

Calendar Year	Graduate Employed in the Field 20-29 Hours Per Week	Graduates Employed in the Field at Least 30 Hours Per Week	Total Graduates Employed in the Field
2020	2	22	24
2021	8	130	138

Single Position vs. Concurrent Aggregated Position

Calendar Year	Graduate Employed in the Field in a Single Position	Graduates Employed in the Field in Concurrent Aggregated Positions	Total Graduates Employed in the Field
2020	24	0	24
2021	136	2	138

Self-Employed/Freelance Positions

Calendar Year	Graduates Employed who are Self-Employed or Working Freelance	Total Graduates Employed in the Field
2020	0	24
2021	1	138

Institutional Employment

Calendar Year	Graduates Employed in the Field who are Employed by the Institution, an Employer Owned by the Institution, or an Employer who Shares Ownership with the Institution	Total Graduates Employed in the Field
2020	0	24
2021	0	138

Student's Initials	: Date:			
Initial only after y	ou have had sufficien	t time to read and	d understand	the information.

License Examination Passage Rates

Calendar Year	Number of Graduates Taking Exam	Number Who Passed First Available Exam	Number who Failed First Available Exam	Passage Rate
2020	N/A	N/A	N/A	N/A
2021	N/A	N/A	N/A	N/A

Licensure examination passage data is not available from the state agency administering the examination. We are unable to collect data from 341 graduates.

Student's	Initials	: Date:	
Initial only	after y	ou have had suf	ficient time to read and understand the information.



Salary and Wage Information

Annual Salary and Wages Reported for graduates employed in the field

Calendar Year	2020	2021
Graduates Available for Employment	103	303
Graduates Employed in Field	24	138
\$10,001 - \$15,000	1	1
\$15,001 - \$20,000	2	2
\$20,001 - \$25,000	0	3
\$25,001 - \$30,000	9	25
\$30,001 - \$35,000	2	41
\$35,001 - \$40,000	2	9
\$40,001 - \$45,000	0	2
\$45,001 - \$50,000	1	2
\$50,001 - \$55,000	0	2
\$55,001 - \$60,000	0	1
\$60,001 - \$65,000	0	0
\$65,001 - \$70,000	0	0
\$70,001 - \$75,000	0	0
\$75,001 or More	1	0
Salary Not Reported	6	50

A list of sources used to substantiate salary disclosures is available from the school. To obtain this list, please ask an institutional representative.

Student's Initials	: Date:		
Initial only after y	ou have had sufficient time	e to read and understand the infor	mation.



Cost of Educational Program

Total Charges for the program for students completing on time in 2020: \$15,194 Total charges may be higher for students that do not complete on time. Total Charges for the program for students completing on time in 2021: \$15,608 Total charges may be higher for students that do not complete on time.

Student's Initials:	Date:
Initial only after you have ha	ad sufficient time to read and understand the information.



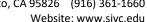


Federal Student Loan Debt

Calendar Year	Most recent three year cohort default rate, as reported by the United States Department of Education. 1	The percentage of enrolled students in 2021 and 2020 receiving federal student loans to pay for this program.		The average amount of federal student loan debt of 2021 and 2020 graduates who took out federal student loans at this institution.
2020	12.9%	61%	93%	\$15,878
2021	3.3%	66%	89%	\$14,757

¹The percentage of students who defaulted on their federal student loans is called the Cohort Default Rate (CDR). It shows the percentage of this school's students who were more than 270 days (9 months) behind on their federal student loans within three years of when the first payment was due. This is the most recent CDR reported by the U.S. Department of Education.

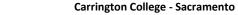
Student's Initials:			
Initial only after you have	had sufficient time to read an	nd understand the information.	
information you may have re	elating to completion rates, plac	ondary Education. Regardless of any cement rates, starting salaries, or license exa calculated pursuant to state law.	m
the institution may be direct	ed to the Bureau for Private Po	et that have not been satisfactorily answered ostsecondary Education at 1747 N. Market Bl free telephone number (888) 370-7589 or by	VC
, ,		nd this School Performance Fact Sheet. The sed with a school official prior to signing an	
Student Name - Print		<u> </u>	
Student Signature		Date	
School Official		 Date	
		Effective: 11/30/	202





Definitions

- "Number of Students Who Began the Program" means the number of students who began a program who were scheduled to complete the program within 100% of the published program length within the reporting calendar year and excludes all students who cancelled during the cancellation period.
- "Students Available for Graduation" is the number of students who began the program minus the number of students who have died, been incarcerated, or been called to active military duty.
- "Number of On-time Graduates" is the number of students who completed the program within 100% of the published program length within the reporting calendar year.
- "On-time Completion Rate" is the number of on-time graduates divided by the number of students available for graduation.
- "150% Graduates" is the number of students who completed the program within 150% of the program length (includes on-time graduates).
- "150% Completion Rate" is the number of students who completed the program in the reported calendar year within 150% of the published program length, including on-time graduates, divided by the number of students available for graduation.
- "Graduates Available for Employment" means the number of graduates minus the number of graduates unavailable for employment.
- "Graduates Unavailable for Employment" means the graduates who, after graduation, die, become incarcerated, are called to active military duty, are international students that leave the United States or do not have a visa allowing employment in the United States, or are continuing their education in an accredited or bureau-approved postsecondary institution.
- "Graduates Employed in the Field" means graduates who beginning within six months after a student completes the applicable educational program are gainfully employed, whose employment has been reported, and for whom the institution has documented verification of employment. For occupations for which the state requires passing an examination, the six months period begins after the announcement of the examination results for the first examination available after a student completes an applicable educational program.
- "Placement Rate Employed in the Field" is calculated by dividing the number of graduates gainfully employed in the field by the number of graduates available for employment.
- "Number of Graduates Taking Exam" is the number of graduates who took the first available exam
 in the reported calendar year.
- "First Available Exam Date" is the date for the first available exam after a student completed a program.
- "Passage Rate" is calculated by dividing the number of graduates who passed the exam by the number of graduates who took the reported licensing exam.
- "Number Who Passed First Available Exam" is the number of graduates who took and passed the first available licensing exam after completing the program.
- "Salary" is as reported by graduate or graduate's employer.





8909 Folsom Boulevard, Sacramento, CA 95826 (916) 361-1660

Website: www.sjvc.edu

 "No Salary Information Reported" is the number of graduates for whom, after making reasonable attempts, the school was not able to obtain salary information.



STUDENT'S RIGHT TO CANCEL

Students have the right to cancel the enrollment agreement and obtain a refund of charges paid through attendance at the first class session, or the seventh day after enrollment, whichever is later. If the student has received federal student financial aid funds, the student is entitled to a refund of monies not paid from federal student financial aid program funds.

Cancellation requests must be addressed to the Registrar and presented to Enrollment Services. The notice need not take a particular form but must be signed and dated, show that the applicant no longer wishes to enroll and include the student's contact information (name, address, phone number, email address). Cancellation requests may be hand delivered or submitted by U.S. Mail, email, or fax. If submitted by U.S. Mail, the cancellation is effective on the date postmarked.

Student Name - Print	
Student Signature	Date
School Official	



SCHOOL PERFORMANCE FACT SHEET

CALENDAR YEARS 2020 & 2021
Bachelor of Science in Nursing - - (64 Weeks)

*This program is new. Therefore, the number of students who graduate, the number of students who are placed, or the starting salary you can earn after finishing the educational program are unknown at this time. Information regarding general salary and placement statistics may be available fromgovernment sources or from the institution, but is not equivalent to actual performance data.

This program began on 6/24/2022. As of 12/1/2025, two full years of data for this program will be available.

On-time Completion Rates (Graduation Rates)

Calendar Year	Number of Students Who Began the Program	Students Available for Graduation	Number of On- Time Graduates	On-Time Completion Rate
2020	N/A	N/A	N/A	N/A
2021	N/A	N/A	N/A	N/A

Student's	Initials	::)ate:					
Initial only	, after y	you have had	d sufficient	time to	read and	understand	the in	formation.

Students Completing Within 150% of Published Program Length

Calendar Year	Number of Students Who Began the Program	Students Available for Graduation	150% Graduates	150% Completion Rate
2018	N/A	N/A	N/A	N/A
2019	N/A	N/A	N/A	N/A
2020	N/A	N/A	N/A	N/A
2021	N/A	N/A	N/A	N/A

Student's Initials:	Date:		
Initial only after yo	u have had sufficient	time to read and understand the informatio	n.



Job Placement Rates

Calendar Year	Number of Students Who Began the Program	Number of Graduates	Graduates Available for Employment	Graduates Employed in the Field	Placement Rate % Employed in the Field
2020	N/A	N/A	N/A	N/A	N/A
2021	N/A	N/A	N/A	N/A	N/A

You may obtain from the institution a list of the employment positions determined to be in the field for which a student received education and training. Please refer to college catalog or program brochure.

Gainfully Employed Categories

Part-time vs. Full-Time Employment

Calendar Year	Graduate Employed in the Field 20-29 Hours Per Week	Graduates Employed in the Field at Least 30 Hours Per Week	Total Graduates Employed in the Field
2020	N/A	N/A	N/A
2021	N/A	N/A	N/A

Single Position vs. Concurrent Aggregated Position

Calendar Year	Graduate Employed in the Field in a Single Position	Graduates Employed in the Field in Concurrent Aggregated Positions	Total Graduates Employed in the Field
2020	N/A	N/A	N/A
2021	N/A	N/A	N/A

Self-Employed/Freelance Positions

Calendar Year	Graduates Employed who are Self-Employed or Working Freelance	Total Graduates Employed in the Field
2020	N/A	N/A
2021	N/A	N/A

Institutional Employment

Calendar Year	Graduates Employed in the Field who are Employed by the Institution, an Employer Owned by the Institution, or an Employer who Shares Ownership with the Institution	Total Graduates Employed in the Field
2020	N/A	N/A
2021	N/A	N/A

Student's Initials	: Date:			
Initial only after y	ou have had sufficien	t time to read an	d understand	the information.

License Examination Passage Rates

Calendar Year	Number of Graduates Taking Exam	Number Who Passed First Available Exam	Number who Failed First Available Exam	Passage Rate
2020	N/A	N/A	N/A	N/A
2021	N/A	N/A	N/A	N/A

Licensure examination passage data is not available from the state agency administering the examination. We are unable to collect data from 0 graduates.

Student's	Initials	: Date:	
Initial only	after y	ou have had suf	ficient time to read and understand the information.



Salary and Wage Information

Annual Salary and Wages Reported for graduates employed in the field

Calendar Year	2020	2021
Graduates Available for Employment	N/A	N/A
Graduates Employed in Field	N/A	N/A
\$10,001 - \$15,000	N/A	N/A
\$15,001 - \$20,000	N/A	N/A
\$20,001 - \$25,000	N/A	N/A
\$25,001 - \$30,000	N/A	N/A
\$30,001 - \$35,000	N/A	N/A
\$35,001 - \$40,000	N/A	N/A
\$40,001 - \$45,000	N/A	N/A
\$45,001 - \$50,000	N/A	N/A
\$50,001 - \$55,000	N/A	N/A
\$55,001 - \$60,000	N/A	N/A
\$60,001 - \$65,000	N/A	N/A
\$65,001 - \$70,000	N/A	N/A
\$70,001 - \$75,000	N/A	N/A
\$75,001 or More	N/A	N/A
Salary Not Reported	N/A	N/A

A list of sources used to substantiate salary disclosures is available from the school. To obtain this list, please ask an institutional representative.

Student's Initials:	Date:	
Initial only after you	have had sufficient f	time to read and understand the information.



Cost of Educational Program

Student's Initials: Date: Initial only after you have had sufficient time to read and understand the information.	
Total charges may be higher for students that do not complete on time.	
Total Charges for the program for students completing on time in 2021: \$20,250	
Total charges may be higher for students that do not complete on time.	
Total Charges for the program for students completing on time in 2020: \$20,250	





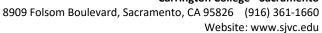
Student's Initials: _____ Date: ____

Federal Student Loan Debt

Calendar Year	Most recent three year cohort default rate, as reported by the United States Department of Education. 1	The percentage of enrolled students in 2021 and 2020 receiving federal student loans to pay for this program.		The average amount of federal student loan debt of 2021 and 2020 graduates who took out federal student loans at this institution.
2020	12.9%	N/A	N/A	\$15,878
2021	3.3%	N/A	N/A	\$14,757

¹The percentage of students who defaulted on their federal student loans is called the Cohort Default Rate (CDR). It shows the percentage of this school's students who were more than 270 days (9 months) behind on their federal student loans within three years of when the first payment was due. This is the most recent CDR reported by the U.S. Department of Education.

Initial only after you have had sufficient time to read and	I understand the information.
This fact sheet is filed with the Bureau for Private Postsecon information you may have relating to completion rates, place passage rates, this fact sheet contains the information as car	ment rates, starting salaries, or license exam
Any questions a student may have regarding this fact sheet the institution may be directed to the Bureau for Private Pos Suite 225, Sacramento, CA 95834, www.bppe.ca.gov, toll-fre (916) 263-1897.	tsecondary Education at 1747 N. Market Blvd
My signature below certifies that I have read and understand School Performance Fact Sheet was reviewed and discusse enrollment agreement.	
Student Name - Print	
Student Signature	Date
School Official	Date
	Effective: 11/30/202





Definitions

- "Number of Students Who Began the Program" means the number of students who began a program who were scheduled to complete the program within 100% of the published program length within the reporting calendar year and excludes all students who cancelled during the cancellation period.
- "Students Available for Graduation" is the number of students who began the program minus the number of students who have died, been incarcerated, or been called to active military duty.
- "Number of On-time Graduates" is the number of students who completed the program within 100% of the published program length within the reporting calendar year.
- "On-time Completion Rate" is the number of on-time graduates divided by the number of students available for graduation.
- "150% Graduates" is the number of students who completed the program within 150% of the program length (includes on-time graduates).
- "150% Completion Rate" is the number of students who completed the program in the reported calendar year within 150% of the published program length, including on-time graduates, divided by the number of students available for graduation.
- "Graduates Available for Employment" means the number of graduates minus the number of graduates unavailable for employment.
- "Graduates Unavailable for Employment" means the graduates who, after graduation, die, become incarcerated, are called to active military duty, are international students that leave the United States or do not have a visa allowing employment in the United States, or are continuing their education in an accredited or bureau-approved postsecondary institution.
- "Graduates Employed in the Field" means graduates who beginning within six months after a student completes the applicable educational program are gainfully employed, whose employment has been reported, and for whom the institution has documented verification of employment. For occupations for which the state requires passing an examination, the six months period begins after the announcement of the examination results for the first examination available after a student completes an applicable educational program.
- "Placement Rate Employed in the Field" is calculated by dividing the number of graduates gainfully employed in the field by the number of graduates available for employment.
- "Number of Graduates Taking Exam" is the number of graduates who took the first available exam in the reported calendar year.
- "First Available Exam Date" is the date for the first available exam after a student completed a program.
- "Passage Rate" is calculated by dividing the number of graduates who passed the exam by the number of graduates who took the reported licensing exam.
- "Number Who Passed First Available Exam" is the number of graduates who took and passed the first available licensing exam after completing the program.
- "Salary" is as reported by graduate or graduate's employer.



8909 Folsom Boulevard, Sacramento, CA 95826 (916) 361-1660 Website: www.sjvc.edu

• "No Salary Information Reported" is the number of graduates for whom, after making reasonable attempts, the school was not able to obtain salary information.



STUDENT'S RIGHT TO CANCEL

Students have the right to cancel the enrollment agreement and obtain a refund of charges paid through attendance at the first class session, or the seventh day after enrollment, whichever is later. If the student has received federal student financial aid funds, the student is entitled to a refund of monies not paid from federal student financial aid program funds.

Cancellation requests must be addressed to the Registrar and presented to Enrollment Services. The notice need not take a particular form but must be signed and dated, show that the applicant no longer wishes to enroll and include the student's contact information (name, address, phone number, email address). Cancellation requests may be hand delivered or submitted by U.S. Mail, email, or fax. If submitted by U.S. Mail, the cancellation is effective on the date postmarked.

Student Name - Print		
Student Signature	 Date	
School Official	 	



SCHOOL PERFORMANCE FACT SHEET

CALENDAR YEARS 2020 & 2021
Pharmacy Technology - Certificate - (36 Weeks)

On-time Completion Rates (Graduation Rates)

Calendar Year	Number of Students Who Began the Program	Students Available for Graduation	Number of On- Time Graduates	On-Time Completion Rate
2020	27	27	12	44%
2021	30	30	12	40%

Student's Initials	s: Date: ˌ			
Initial only after	you have had suff	icient time to read and	l understand	the information.

Students Completing Within 150% of Published Program Length

Calendar Year	Number of Students Who Began the Program	Students Available for Graduation	150% Graduates	150% Completion Rate
2020	27	27	15	56%
2021	30	30	16	53%

Student's Initials	s: Date:		
Initial only after	you have had sufficient ti	ime to read and understand the infor	mation.



Job Placement Rates

Calendar Year	Number of Students Who Began the Program	Number of Graduates	Graduates Available for Employment	Graduates Employed in the Field	Placement Rate % Employed in the Field
2020	27	15	14	5	36%
2021	30	19	19	12	63%

You may obtain from the institution a list of the employment positions determined to be in the field for which a student received education and training. Please refer to college catalog or program brochure.

Gainfully Employed Categories

Part-time vs. Full-Time Employment

Calendar Year	Graduate Employed in the Field 20-29 Hours Per Week	Graduates Employed in the Field at Least 30 Hours Per Week	Total Graduates Employed in the Field
2020	0	5	5
2021	4	8	12

Single Position vs. Concurrent Aggregated Position

Calendar Year	Graduate Employed in the Field in a Single Position	Graduates Employed in the Field in Concurrent Aggregated Positions	Total Graduates Employed in the Field
2020	5	0	5
2021	12	0	12



Self-Employed/Freelance Positions

Calendar Year	Graduates Employed who are Self-Employed or Working Freelance	Total Graduates Employed in the Field
2020	0	5
2021	0	12

Institutional Employment

Calendar Year	Graduates Employed in the Field who are Employed by the Institution, an Employer Owned by the Institution, or an Employer who Shares Ownership with the Institution	Total Graduates Employed in the Field
2020	0	5
2021	0	12

Student's Initials	: Date:			
Initial only after y	ou have had sufficien	t time to read and	d understand	the information.

License Examination Passage Rates

Calendar Year	Number of Graduates Taking Exam	Number Who Passed First Available Exam	Number who Failed First Available Exam	Passage Rate
2020	N/A	N/A	N/A	N/A
2021	N/A	N/A	N/A	N/A

Licensure examination passage data is not available from the state agency administering the examination. We are unable to collect data from 19 graduates.

Student's	Initials	: Date:	
Initial only	after y	ou have had suf	ficient time to read and understand the information.

Salary and Wage Information

Annual Salary and Wages Reported for graduates employed in the field

Calendar Year	2020	2021
Graduates Available for Employment	14	19
Graduates Employed in Field	5	12
\$10,001 - \$15,000	0	0
\$15,001 - \$20,000	0	3
\$20,001 - \$25,000	0	1
\$25,001 - \$30,000	0	4
\$30,001 - \$35,000	0	0
\$35,001 - \$40,000	0	0
\$40,001 - \$45,000	0	0
\$45,001 - \$50,000	0	0
\$50,001 - \$55,000	0	0
\$55,001 - \$60,000	0	0
\$60,001 - \$65,000	0	0
\$65,001 - \$70,000	0	0
\$70,001 - \$75,000	0	0
\$75,001 or More	0	0
Salary Not Reported	5	4

A list of sources used to substantiate salary disclosures is available from the school. To obtain this list, please ask an institutional representative.

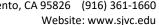
Student's Initials	: Date:	
Initial only after y	ou have had sufficient time	to read and understand the information.



Cost of Educational Program

Total Charges for the program for students completing on time in 2020: \$18,956 Total charges may be higher for students that do not complete on time. Total Charges for the program for students completing on time in 2021: \$19,918 Total charges may be higher for students that do not complete on time.

Student's Initials:	Date:
Initial only after you have ha	ad sufficient time to read and understand the information.





Student's Initials:

Federal Student Loan Debt

Calendar Year	Most recent three year cohort default rate, as reported by the United States Department of Education. ¹	The percentage of enrolled students in 2021 and 2020 receiving federal student loans to pay for this program.		The average amount of federal student loan debt of 2021 and 2020 graduates who took out federal student loans at this institution.
2020	12.9%	75%	93%	\$15,878
2021	3.3%	65%	89%	\$14,757

¹The percentage of students who defaulted on their federal student loans is called the Cohort Default Rate (CDR). It shows the percentage of this school's students who were more than 270 days (9 months) behind on their federal student loans within three years of when the first payment was due. This is the most recent CDR reported by the U.S. Department of Education.

Initial only after you have had sufficient time to read and	understand the information.
This fact sheet is filed with the Bureau for Private Postseconinformation you may have relating to completion rates, place passage rates, this fact sheet contains the information as call	ment rates, starting salaries, or license exam
Any questions a student may have regarding this fact sheet the institution may be directed to the Bureau for Private Post Suite 225, Sacramento, CA 95834, www.bppe.ca.gov, toll-fre (916) 263-1897.	tsecondary Education at 1747 N. Market Blvd
My signature below certifies that I have read and understand School Performance Fact Sheet was reviewed and discusse enrollment agreement.	
Student Name - Print	
Student Signature	Date
School Official	Date
	Effective: 11/30/202

©2022 Carrington College. All rights reserved

Date:



Definitions

- "Number of Students Who Began the Program" means the number of students who began a program who were scheduled to complete the program within 100% of the published program length within the reporting calendar year and excludes all students who cancelled during the cancellation period.
- "Students Available for Graduation" is the number of students who began the program minus the number of students who have died, been incarcerated, or been called to active military duty.
- "Number of On-time Graduates" is the number of students who completed the program within 100% of the published program length within the reporting calendar year.
- "On-time Completion Rate" is the number of on-time graduates divided by the number of students available for graduation.
- "150% Graduates" is the number of students who completed the program within 150% of the program length (includes on-time graduates).
- "150% Completion Rate" is the number of students who completed the program in the reported calendar year within 150% of the published program length, including on-time graduates, divided by the number of students available for graduation.
- "Graduates Available for Employment" means the number of graduates minus the number of graduates unavailable for employment.
- "Graduates Unavailable for Employment" means the graduates who, after graduation, die, become incarcerated, are called to active military duty, are international students that leave the United States or do not have a visa allowing employment in the United States, or are continuing their education in an accredited or bureau-approved postsecondary institution.
- "Graduates Employed in the Field" means graduates who beginning within six months after a student completes the applicable educational program are gainfully employed, whose employment has been reported, and for whom the institution has documented verification of employment. For occupations for which the state requires passing an examination, the six months period begins after the announcement of the examination results for the first examination available after a student completes an applicable educational program.
- "Placement Rate Employed in the Field" is calculated by dividing the number of graduates gainfully employed in the field by the number of graduates available for employment.
- "Number of Graduates Taking Exam" is the number of graduates who took the first available exam in the reported calendar year.
- "First Available Exam Date" is the date for the first available exam after a student completed a program.
- "Passage Rate" is calculated by dividing the number of graduates who passed the exam by the number of graduates who took the reported licensing exam.
- "Number Who Passed First Available Exam" is the number of graduates who took and passed the first available licensing exam after completing the program.
- "Salary" is as reported by graduate or graduate's employer.



8909 Folsom Boulevard, Sacramento, CA 95826 (916) 361-1660 Website: www.sjvc.edu

 "No Salary Information Reported" is the number of graduates for whom, after making reasonable attempts, the school was not able to obtain salary information.

Effective: 11/30/2022 ©2022 Carrington College. All rights reserved

CC SAC PT CERT Page 8 of 9



STUDENT'S RIGHT TO CANCEL

Students have the right to cancel the enrollment agreement and obtain a refund of charges paid through attendance at the first class session, or the seventh day after enrollment, whichever is later. If the student has received federal student financial aid funds, the student is entitled to a refund of monies not paid from federal student financial aid program funds.

Cancellation requests must be addressed to the Registrar and presented to Enrollment Services. The notice need not take a particular form but must be signed and dated, show that the applicant no longer wishes to enroll and include the student's contact information (name, address, phone number, email address). Cancellation requests may be hand delivered or submitted by U.S. Mail, email, or fax. If submitted by U.S. Mail, the cancellation is effective on the date postmarked.

Student Name - Print	
Student Signature	Date
School Official	



SCHOOL PERFORMANCE FACT SHEET

CALENDAR YEARS 2020 & 2021 Vocational Nursing - Certificate - (48 Weeks)

On-time Completion Rates (Graduation Rates)

Calendar Year	Number of Students Who Began the Program	Students Available for Graduation	Number of On- Time Graduates	On-Time Completion Rate
2020	85	85	59	69%
2021	83	83	71	86%

Student's Initials	s: Date: ˌ			
Initial only after	you have had suff	icient time to read and	l understand	the information.

Students Completing Within 150% of Published Program Length

Calendar Year	Number of Students Who Began the Program	Students Available for Graduation	150% Graduates	150% Completion Rate
2018	69	69	59	86%
2019	78	78	67	86%
2020	85	85	71	84%
2021	83	83	75	90%

Student's Initials:	Date:		
Initial only after yo	u have had sufficient tin	ne to read and under	stand the information.



Job Placement Rates

Calendar Year	Number of Students Who Began the Program	Number of Graduates	Graduates Available for Employment	Graduates Employed in the Field	Placement Rate % Employed in the Field
2020	85	70	60	28	47%
2021	83	81	67	44	66%

You may obtain from the institution a list of the employment positions determined to be in the field for which a student received education and training. Please refer to college catalog or program brochure. The number of 2021 Graduate(s) Employed in Field in includes 1 Graduate(s) that began their employment with that employer more than six months prior to their graduation date. In each case the graduate attested a material benefit as a result of the completion of the program.

Gainfully Employed Categories

Part-time vs. Full-Time Employment

Calendar Year	Graduate Employed in the Field 20-29 Hours Per Week	Graduates Employed in the Field at Least 30 Hours Per Week	Total Graduates Employed in the Field
2020	7	21	28
2021	3	41	44

Single Position vs. Concurrent Aggregated Position

Calendar Year	Graduate Employed in the Field in a Single Position	Graduates Employed in the Field in Concurrent Aggregated Positions	Total Graduates Employed in the Field
2020	28	0	28
2021	43	1	44

Self-Employed/Freelance Positions

Calendar Year	Graduates Employed who are Self-Employed or Working Freelance	Total Graduates Employed in the Field
2020	0	28
2021	0	44

Institutional Employment

Calendar Year	Graduates Employed in the Field who are Employed by the Institution, an Employer Owned by the Institution, or an Employer who Shares Ownership with the Institution	Total Graduates Employed in the Field
2020	0	28
2021	0	44

Student's Initials	: Date:			
Initial only after y	ou have had sufficien	t time to read an	d understand	the information.

License Examination Passage Rates

Calendar Year	Number of Graduates Taking Exam	Number Who Passed First Available Exam	Number who Failed First Available Exam	Passage Rate
2020	69	58	11	84%
2021	91	71	20	78%

Student's	Initials): l	Date:					
Initial only	after y	you have ha	d sufficient	time to re	ad and ı	understan	d the i	nformation.

Salary and Wage Information

Annual Salary and Wages Reported for graduates employed in the field

Calendar Year	2020	2021
Graduates Available for Employment	60	67
Graduates Employed in Field	28	44
\$10,001 - \$15,000	0	0
\$15,001 - \$20,000	0	0
\$20,001 - \$25,000	0	0
\$25,001 - \$30,000	0	0
\$30,001 - \$35,000	1	2
\$35,001 - \$40,000	0	0
\$40,001 - \$45,000	0	1
\$45,001 - \$50,000	1	2
\$50,001 - \$55,000	0	7
\$55,001 - \$60,000	0	3
\$60,001 - \$65,000	0	8
\$65,001 - \$70,000	0	0
\$70,001 - \$75,000	0	0
\$75,001 or More	0	1
Salary Not Reported	26	20

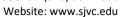
A list of sources used to substantiate salary disclosures is available from the school. To obtain this list, please ask an institutional representative.

Student's Initials:	Date:	
Initial only after you	have had sufficient f	time to read and understand the information.



Cost of Educational Program

Student's Initials: Date: Initial only after you have had sufficient time to read and understand the information.	
Total Charges for the program for students completing on time in 2021: \$38,251 Total charges may be higher for students that do not complete on time.	
Total charges may be higher for students that do not complete on time.	
Total Charges for the program for students completing on time in 2020: \$36,392	





Student's Initials: _____ Date: ____

Federal Student Loan Debt

Calendar Year	Most recent three year cohort default rate, as reported by the United States Department of Education. 1	The percentage of enrolled students in 2021 and 2020 receiving federal student loans to pay for this program.		The average amount of federal student loan debt of 2021 and 2020 graduates who took out federal student loans at this institution.
2020	12.9%	72%	89%	\$15,878
2021	3.3%	76%	84%	\$14,757

¹The percentage of students who defaulted on their federal student loans is called the Cohort Default Rate (CDR). It shows the percentage of this school's students who were more than 270 days (9 months) behind on their federal student loans within three years of when the first payment was due. This is the most recent CDR reported by the U.S. Department of Education.

Initial only after you have had sufficient time to read and	I understand the information.
This fact sheet is filed with the Bureau for Private Postsecon information you may have relating to completion rates, place passage rates, this fact sheet contains the information as ca	ement rates, starting salaries, or license exam
Any questions a student may have regarding this fact sheet the institution may be directed to the Bureau for Private Pos Suite 225, Sacramento, CA 95834, www.bppe.ca.gov, toll-fre (916) 263-1897.	tsecondary Education at 1747 N. Market Blvc
My signature below certifies that I have read and understand School Performance Fact Sheet was reviewed and discusse enrollment agreement.	
Student Name - Print	
Student Signature	Date
School Official	- Date
	Effective: 11/30/202



Definitions

- "Number of Students Who Began the Program" means the number of students who began a program who were scheduled to complete the program within 100% of the published program length within the reporting calendar year and excludes all students who cancelled during the cancellation period.
- "Students Available for Graduation" is the number of students who began the program minus the number of students who have died, been incarcerated, or been called to active military duty.
- "Number of On-time Graduates" is the number of students who completed the program within 100% of the published program length within the reporting calendar year.
- "On-time Completion Rate" is the number of on-time graduates divided by the number of students available for graduation.
- "150% Graduates" is the number of students who completed the program within 150% of the program length (includes on-time graduates).
- "150% Completion Rate" is the number of students who completed the program in the reported calendar year within 150% of the published program length, including on-time graduates, divided by the number of students available for graduation.
- "Graduates Available for Employment" means the number of graduates minus the number of graduates unavailable for employment.
- "Graduates Unavailable for Employment" means the graduates who, after graduation, die, become incarcerated, are called to active military duty, are international students that leave the United States or do not have a visa allowing employment in the United States, or are continuing their education in an accredited or bureau-approved postsecondary institution.
- "Graduates Employed in the Field" means graduates who beginning within six months after a student completes the applicable educational program are gainfully employed, whose employment has been reported, and for whom the institution has documented verification of employment. For occupations for which the state requires passing an examination, the six months period begins after the announcement of the examination results for the first examination available after a student completes an applicable educational program.
- "Placement Rate Employed in the Field" is calculated by dividing the number of graduates gainfully employed in the field by the number of graduates available for employment.
- "Number of Graduates Taking Exam" is the number of graduates who took the first available exam
 in the reported calendar year.
- "First Available Exam Date" is the date for the first available exam after a student completed a program.
- "Passage Rate" is calculated by dividing the number of graduates who passed the exam by the number of graduates who took the reported licensing exam.
- "Number Who Passed First Available Exam" is the number of graduates who took and passed the first available licensing exam after completing the program.
- "Salary" is as reported by graduate or graduate's employer.



8909 Folsom Boulevard, Sacramento, CA 95826 (916) 361-1660

Website: www.sjvc.edu

 "No Salary Information Reported" is the number of graduates for whom, after making reasonable attempts, the school was not able to obtain salary information.



STUDENT'S RIGHT TO CANCEL

Students have the right to cancel the enrollment agreement and obtain a refund of charges paid through attendance at the first class session, or the seventh day after enrollment, whichever is later. If the student has received federal student financial aid funds, the student is entitled to a refund of monies not paid from federal student financial aid program funds.

Cancellation requests must be addressed to the Registrar and presented to Enrollment Services. The notice need not take a particular form but must be signed and dated, show that the applicant no longer wishes to enroll and include the student's contact information (name, address, phone number, email address). Cancellation requests may be hand delivered or submitted by U.S. Mail, email, or fax. If submitted by U.S. Mail, the cancellation is effective on the date postmarked.

Student Name - Print	
Student Signature	Date
School Official	



SCHOOL PERFORMANCE FACT SHEET

CALENDAR YEARS 2020 & 2021

Vocational Nursing (Science Emphasis) - Associate of Science with Science Emphasis - (112 Weeks)

On-time Completion Rates (Graduation Rates)

Calendar Year	Number of Students Who Began the Program	Students Available for Graduation	Number of On- Time Graduates	On-Time Completion Rate
2020	167	166	109	66%
2021	154	154	85	55%

Student's Initials	s: Date: ˌ			
Initial only after	you have had suff	icient time to read and	l understand	the information.

Students Completing Within 150% of Published Program Length

Calendar Year	Number of Students Who Began the Program	Students Available for Graduation	150% Graduates	150% Completion Rate
2018	155	155	130	84%
2019	168	168	108	64%
2020	167	166	132	80%
2021	154	154	101	66%

Student's Initials:	: Date:			
Initial only after y	ou have had sufficient	time to read and	understand th	ne information.



Job Placement Rates

Calendar Year	Number of Students Who Began the Program	Number of Graduates	Graduates Available for Employment	Graduates Employed in the Field	Placement Rate % Employed in the Field
2020	167	137	125	85	68%
2021	154	101	92	75	82%

You may obtain from the institution a list of the employment positions determined to be in the field for which a student received education and training. Please refer to college catalog or program brochure. The number of 2021 Graduate(s) Employed in Field in includes 54 Graduate(s) that began their employment with that employer more than six months prior to their graduation date. The number of 2020 Graduate(s) Employed in Field in includes 71 Graduate(s) that began their employment with that employer more than six months prior to their graduation date. In each case the graduate attested a material benefit as a result of the completion of the program.

Gainfully Employed Categories

Part-time vs. Full-Time Employment

Calendar Year	Graduate Employed in the Field 20-29 Hours Per Week	Graduates Employed in the Field at Least 30 Hours Per Week	Total Graduates Employed in the Field
2020	11	74	85
2021	8	67	75

Single Position vs. Concurrent Aggregated Position

Calendar Year	Graduate Employed in the Field in a Single Position	Graduates Employed in the Field in Concurrent Aggregated Positions	Total Graduates Employed in the Field
2020	85	0	85
2021	72	3	75



Self-Employed/Freelance Positions

Calendar Year	Graduates Employed who are Self-Employed or Working Freelance	Total Graduates Employed in the Field
2020	0	85
2021	1	75

Institutional Employment

Calendar Year	Graduates Employed in the Field who are Employed by the Institution, an Employer Owned by the Institution, or an Employer who Shares Ownership with the Institution	Total Graduates Employed in the Field
2020	0	85
2021	0	75

Student's Initials	: Date:			
Initial only after y	ou have had sufficien	t time to read an	d understand	the information.

License Examination Passage Rates

Calendar Year	Number of Graduates Taking Exam	Number Who Passed First Available Exam	Number who Failed First Available Exam	Passage Rate
2020	N/A	N/A	N/A	N/A
2021	N/A	N/A	N/A	N/A

Licensure examination passage data is not available from the state agency administering the examination. We are unable to collect data from 101 graduates.

Student's	Initials	: Date:	
Initial only	after y	ou have had suf	ficient time to read and understand the information.



Salary and Wage Information

Annual Salary and Wages Reported for graduates employed in the field

Calendar Year	2020	2021
Graduates Available for Employment	125	92
Graduates Employed in Field	85	75
\$10,001 - \$15,000	0	0
\$15,001 - \$20,000	0	0
\$20,001 - \$25,000	0	2
\$25,001 - \$30,000	1	4
\$30,001 - \$35,000	2	0
\$35,001 - \$40,000	0	1
\$40,001 - \$45,000	0	4
\$45,001 - \$50,000	2	23
\$50,001 - \$55,000	5	6
\$55,001 - \$60,000	3	3
\$60,001 - \$65,000	1	4
\$65,001 - \$70,000	0	2
\$70,001 - \$75,000	0	1
\$75,001 or More	0	3
Salary Not Reported	71	22

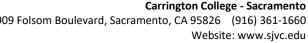
A list of sources used to substantiate salary disclosures is available from the school. To obtain this list, please ask an institutional representative.

Student's Initials:	Date:	
Initial only after you	have had sufficient f	time to read and understand the information.



Cost of Educational Program

Student's Initials: Initial only after you have I	_ Date:had sufficient time to read and understand the information.
	r for students completing on time in 2021: \$22,512 r for students that do not complete on time.
0 , 0	r for students that do not complete on time.
Total Charges for the progra	m for students completing on time in 2020: \$58,888





Federal Student Loan Debt

Calendar Year	Most recent three year cohort default rate, as reported by the United States Department of Education. 1	The percentage of enrolled students in 2021 and 2020 receiving federal student loans to pay for this program.		The average amount of federal student loan debt of 2021 and 2020 graduates who took out federal student loans at this institution.
2020	12.9%	71%	93%	\$15,878
2021	3.3%	70%	93%	\$14,757

¹The percentage of students who defaulted on their federal student loans is called the Cohort Default Rate (CDR). It shows the percentage of this school's students who were more than 270 days (9 months) behind on their federal student loans within three years of when the first payment was due. This is the most recent CDR reported by the U.S. Department of Education.

Student's Initials: Date:	
Initial only after you have had sufficient time to read an	d understand the information.
This fact sheet is filed with the Bureau for Private Postsecon information you may have relating to completion rates, place passage rates, this fact sheet contains the information as call	ement rates, starting salaries, or license exam
Any questions a student may have regarding this fact shee the institution may be directed to the Bureau for Private Pos Suite 225, Sacramento, CA 95834, www.bppe.ca.gov, toll-fit (916) 263-1897.	stsecondary Education at 1747 N. Market Blvd
My signature below certifies that I have read and understan School Performance Fact Sheet was reviewed and discusse enrollment agreement.	
Student Name - Print	_
Student Signature	 Date
School Official	 Date
	Effective: 11/30/202



Definitions

- "Number of Students Who Began the Program" means the number of students who began a program
 who were scheduled to complete the program within 100% of the published program length within
 the reporting calendar year and excludes all students who cancelled during the cancellation period.
- "Students Available for Graduation" is the number of students who began the program minus the number of students who have died, been incarcerated, or been called to active military duty.
- "Number of On-time Graduates" is the number of students who completed the program within 100% of the published program length within the reporting calendar year.
- "On-time Completion Rate" is the number of on-time graduates divided by the number of students available for graduation.
- "150% Graduates" is the number of students who completed the program within 150% of the program length (includes on-time graduates).
- "150% Completion Rate" is the number of students who completed the program in the reported calendar year within 150% of the published program length, including on-time graduates, divided by the number of students available for graduation.
- "Graduates Available for Employment" means the number of graduates minus the number of graduates unavailable for employment.
- "Graduates Unavailable for Employment" means the graduates who, after graduation, die, become incarcerated, are called to active military duty, are international students that leave the United States or do not have a visa allowing employment in the United States, or are continuing their education in an accredited or bureau-approved postsecondary institution.
- "Graduates Employed in the Field" means graduates who beginning within six months after a student completes the applicable educational program are gainfully employed, whose employment has been reported, and for whom the institution has documented verification of employment. For occupations for which the state requires passing an examination, the six months period begins after the announcement of the examination results for the first examination available after a student completes an applicable educational program.
- "Placement Rate Employed in the Field" is calculated by dividing the number of graduates gainfully employed in the field by the number of graduates available for employment.
- "Number of Graduates Taking Exam" is the number of graduates who took the first available exam
 in the reported calendar year.
- "First Available Exam Date" is the date for the first available exam after a student completed a program.
- "Passage Rate" is calculated by dividing the number of graduates who passed the exam by the number of graduates who took the reported licensing exam.
- "Number Who Passed First Available Exam" is the number of graduates who took and passed the first available licensing exam after completing the program.
- "Salary" is as reported by graduate or graduate's employer.



8909 Folsom Boulevard, Sacramento, CA 95826 (916) 361-1660 Website: www.sjvc.edu

 "No Salary Information Reported" is the number of graduates for whom, after making reasonable attempts, the school was not able to obtain salary information.



STUDENT'S RIGHT TO CANCEL

Students have the right to cancel the enrollment agreement and obtain a refund of charges paid through attendance at the first class session, or the seventh day after enrollment, whichever is later. If the student has received federal student financial aid funds, the student is entitled to a refund of monies not paid from federal student financial aid program funds.

Cancellation requests must be addressed to the Registrar and presented to Enrollment Services. The notice need not take a particular form but must be signed and dated, show that the applicant no longer wishes to enroll and include the student's contact information (name, address, phone number, email address). Cancellation requests may be hand delivered or submitted by U.S. Mail, email, or fax. If submitted by U.S. Mail, the cancellation is effective on the date postmarked.

Student Name - Print	
Student Signature	Date
School Official	



SCHOOL PERFORMANCE FACT SHEET

CALENDAR YEARS 2020 & 2021

Veterinary Technology - Associate of Science - (88 Weeks)

On-time Completion Rates (Graduation Rates)

Calendar Year	Number of Students Who Began the Program	Students Available for Graduation	Number of On- Time Graduates	On-Time Completion Rate
2020	80	79	32	41%
2021	63	63	25	40%

Student's Init	tials:	Date:	
Initial only af	ter you have ha	nd sufficient time to read a	and understand the information.

Students Completing Within 150% of Published Program Length

Calendar Year	Number of Students Who Began the Program	Students Available for Graduation	150% Graduates	150% Completion Rate
2018	84	84	44	52%
2019	73	73	38	52%
2020	80	79	43	54%
2021	63	63	29	46%

Student's Initials:	: Date:			
Initial only after y	ou have had sufficient	time to read and	understand th	ne information.



Job Placement Rates

Calendar Year	Number of Students Who Began the Program	Number of Graduates	Graduates Available for Employment	Graduates Employed in the Field	Placement Rate % Employed in the Field
2020	80	46	46	39	85%
2021	63	31	30	27	90%

You may obtain from the institution a list of the employment positions determined to be in the field for which a student received education and training. Please refer to college catalog or program brochure. The number of 2021 Graduate(s) Employed in Field in includes 12 Graduate(s) that began their employment with that employer more than six months prior to their graduation date. The number of 2020 Graduate(s) Employed in Field in includes 13 Graduate(s) that began their employment with that employer more than six months prior to their graduation date. In each case the graduate attested a material benefit as a result of the completion of the program.

Gainfully Employed Categories

Part-time vs. Full-Time Employment

Calendar Year	Graduate Employed in the Field 20-29 Hours Per Week	Graduates Employed in the Field at Least 30 Hours Per Week	Total Graduates Employed in the Field
2020	2	37	39
2021	4	23	27

Single Position vs. Concurrent Aggregated Position

Calendar Year	Graduate Employed in the Field in a Single Position	Graduates Employed in the Field in Concurrent Aggregated Positions	Total Graduates Employed in the Field
2020	39	0	39
2021	26	1	27



Self-Employed/Freelance Positions

Calendar Year	Graduates Employed who are Self-Employed or Working Freelance	Total Graduates Employed in the Field
2020	0	39
2021	0	27

Institutional Employment

Calendar Year	Graduates Employed in the Field who are Employed by the Institution, an Employer Owned by the Institution, or an Employer who Shares Ownership with the Institution	Total Graduates Employed in the Field
2020	0	39
2021	0	27

Student's Initials	: Date:			
Initial only after y	ou have had sufficien	t time to read an	d understand	the information.

License Examination Passage Rates

Calendar Year	Number of Graduates Taking Exam	Number Who Passed First Available Exam	Number who Failed First Available Exam	Passage Rate
2020	N/A	N/A	N/A	N/A
2021	N/A	N/A	N/A	N/A

Licensure examination passage data is not available from the state agency administering the examination. We are unable to collect data from 31 graduates.

Student's	Initials	: Date:	
Initial only	after y	ou have had suf	ficient time to read and understand the information.



Salary and Wage Information

Annual Salary and Wages Reported for graduates employed in the field

Calendar Year	2020	2021
Graduates Available for Employment	46	30
Graduates Employed in Field	39	27
\$10,001 - \$15,000	2	0
\$15,001 - \$20,000	0	4
\$20,001 - \$25,000	2	0
\$25,001 - \$30,000	34	19
\$30,001 - \$35,000	1	2
\$35,001 - \$40,000	0	0
\$40,001 - \$45,000	0	0
\$45,001 - \$50,000	0	0
\$50,001 - \$55,000	0	0
\$55,001 - \$60,000	0	0
\$60,001 - \$65,000	0	0
\$65,001 - \$70,000	0	0
\$70,001 - \$75,000	0	0
\$75,001 or More	0	0
Salary Not Reported	0	2

A list of sources used to substantiate salary disclosures is available from the school. To obtain this list, please ask an institutional representative.


Student's Initials:	Date:	
Initial only after you	have had sufficient f	time to read and understand the information.



Cost of Educational Program

Student's Initials: Date: Initial only after you have had sufficient time to read and understand the information.	
Total charges may be higher for students that do not complete on time.	
Total Charges for the program for students completing on time in 2021: \$36,919	
Total charges may be higher for students that do not complete on time.	
Total Charges for the program for students completing on time in 2020: \$35,227	

Page 5 of 9





Student's Initials: _____ Date: ____

Federal Student Loan Debt

Calendar Year	Most recent three year cohort default rate, as reported by the United States Department of Education. 1	The percentage of enrolled students in 2021 and 2020 receiving federal student loans to pay for this program.		The average amount of federal student loan debt of 2021 and 2020 graduates who took out federal student loans at this institution.
2020	12.9%	73%	91%	\$15,878
2021	3.3%	63%	97%	\$14,757

¹The percentage of students who defaulted on their federal student loans is called the Cohort Default Rate (CDR). It shows the percentage of this school's students who were more than 270 days (9 months) behind on their federal student loans within three years of when the first payment was due. This is the most recent CDR reported by the U.S. Department of Education.

Initial only after you have had sufficient time to read and	I understand the information.
This fact sheet is filed with the Bureau for Private Postsecon information you may have relating to completion rates, place passage rates, this fact sheet contains the information as ca	ement rates, starting salaries, or license exam
Any questions a student may have regarding this fact sheet the institution may be directed to the Bureau for Private Pos Suite 225, Sacramento, CA 95834, www.bppe.ca.gov, toll-fre (916) 263-1897.	tsecondary Education at 1747 N. Market Blvc
My signature below certifies that I have read and understand School Performance Fact Sheet was reviewed and discusse enrollment agreement.	
Student Name - Print	
Student Signature	Date
School Official	- Date
	Effective: 11/30/202



Definitions

- "Number of Students Who Began the Program" means the number of students who began a program who were scheduled to complete the program within 100% of the published program length within the reporting calendar year and excludes all students who cancelled during the cancellation period.
- "Students Available for Graduation" is the number of students who began the program minus the number of students who have died, been incarcerated, or been called to active military duty.
- "Number of On-time Graduates" is the number of students who completed the program within 100% of the published program length within the reporting calendar year.
- "On-time Completion Rate" is the number of on-time graduates divided by the number of students available for graduation.
- "150% Graduates" is the number of students who completed the program within 150% of the program length (includes on-time graduates).
- "150% Completion Rate" is the number of students who completed the program in the reported calendar year within 150% of the published program length, including on-time graduates, divided by the number of students available for graduation.
- "Graduates Available for Employment" means the number of graduates minus the number of graduates unavailable for employment.
- "Graduates Unavailable for Employment" means the graduates who, after graduation, die, become incarcerated, are called to active military duty, are international students that leave the United States or do not have a visa allowing employment in the United States, or are continuing their education in an accredited or bureau-approved postsecondary institution.
- "Graduates Employed in the Field" means graduates who beginning within six months after a student completes the applicable educational program are gainfully employed, whose employment has been reported, and for whom the institution has documented verification of employment. For occupations for which the state requires passing an examination, the six months period begins after the announcement of the examination results for the first examination available after a student completes an applicable educational program.
- "Placement Rate Employed in the Field" is calculated by dividing the number of graduates gainfully employed in the field by the number of graduates available for employment.
- "Number of Graduates Taking Exam" is the number of graduates who took the first available exam
 in the reported calendar year.
- "First Available Exam Date" is the date for the first available exam after a student completed a program.
- "Passage Rate" is calculated by dividing the number of graduates who passed the exam by the number of graduates who took the reported licensing exam.
- "Number Who Passed First Available Exam" is the number of graduates who took and passed the first available licensing exam after completing the program.
- "Salary" is as reported by graduate or graduate's employer.



8909 Folsom Boulevard, Sacramento, CA 95826 (916) 361-1660 Website: www.sjvc.edu

 "No Salary Information Reported" is the number of graduates for whom, after making reasonable attempts, the school was not able to obtain salary information.



STUDENT'S RIGHT TO CANCEL

Students have the right to cancel the enrollment agreement and obtain a refund of charges paid through attendance at the first class session, or the seventh day after enrollment, whichever is later. If the student has received federal student financial aid funds, the student is entitled to a refund of monies not paid from federal student financial aid program funds.

Cancellation requests must be addressed to the Registrar and presented to Enrollment Services. The notice need not take a particular form but must be signed and dated, show that the applicant no longer wishes to enroll and include the student's contact information (name, address, phone number, email address). Cancellation requests may be hand delivered or submitted by U.S. Mail, email, or fax. If submitted by U.S. Mail, the cancellation is effective on the date postmarked.

Student Name - Print	
Student Signature	Date
School Official	



SCHOOL PERFORMANCE FACT SHEET

CALENDAR YEARS 2020 & 2021

Dental Assisting - Certificate - (36 Weeks)

On-time Completion Rates (Graduation Rates)

Calendar Year	Number of Students Who Began the Program	Students Available for Graduation	Number of On- Time Graduates	On-Time Completion Rate
2020	53	53	14	26%
2021	66	66	35	53%

Student's Initia	ls:	Date:			
Initial only after	you have ha	d sufficient t	ime to read	and understand	the information.

Students Completing Within 150% of Published Program Length

Calendar Year	Number of Students Who Began the Program	Students Available for Graduation	150% Graduates	150% Completion Rate
2020	53	53	35	66%
2021	66	66	41	62%

Student's Initials	s: Date:		
Initial only after	you have had sufficient ti	ime to read and understand the infor	mation.



Job Placement Rates

Calendar Year	Number of Students Who Began the Program	Number of Graduates	Graduates Available for Employment	Graduates Employed in the Field	Placement Rate % Employed in the Field
2020	53	40	39	24	62%
2021	66	44	43	38	88%

You may obtain from the institution a list of the employment positions determined to be in the field for which a student received education and training. Please refer to college catalog or program brochure. The number of 2021 Graduate(s) Employed in Field in includes 1 Graduate(s) that began their employment with that employer more than six months prior to their graduation date. In each case the graduate attested a material benefit as a result of the completion of the program.

Gainfully Employed Categories

Part-time vs. Full-Time Employment

Calendar Year	Graduate Employed in the Field 20-29 Hours Per Week	Graduates Employed in the Field at Least 30 Hours Per Week	Total Graduates Employed in the Field
2020	5	19	24
2021	6	32	38

Single Position vs. Concurrent Aggregated Position

Calendar Year	Graduate Employed in the Field in a Single Position	Graduates Employed in the Field in Concurrent Aggregated Positions	Total Graduates Employed in the Field
2020	24	0	24
2021	38	0	38



Self-Employed/Freelance Positions

Calendar Year	Graduates Employed who are Self-Employed or Working Freelance	Total Graduates Employed in the Field
2020	0	24
2021	0	38

Institutional Employment

Calendar Year	Graduates Employed in the Field who are Employed by the Institution, an Employer Owned by the Institution, or an Employer who Shares Ownership with the Institution	Total Graduates Employed in the Field
2020	0	24
2021	0	38

Student's Initials	: Date:			
Initial only after y	ou have had sufficien	t time to read and	d understand	the information.

License Examination Passage Rates

Calendar Year	Number of Graduates Taking Exam	Number Who Passed First Available Exam	Number who Failed First Available Exam	Passage Rate
2020	N/A	N/A	N/A	N/A
2021	N/A	N/A	N/A	N/A

Licensure examination passage data is not available from the state agency administering the examination. We are unable to collect data from 44 graduates.

Student's	Initials	: Date:	
Initial only	after y	ou have had suf	ficient time to read and understand the information.



Salary and Wage Information

Annual Salary and Wages Reported for graduates employed in the field

Calendar Year	2020	2021
Graduates Available for Employment	39	43
Graduates Employed in Field	24	38
\$10,001 - \$15,000	0	0
\$15,001 - \$20,000	2	3
\$20,001 - \$25,000	1	2
\$25,001 - \$30,000	11	9
\$30,001 - \$35,000	4	4
\$35,001 - \$40,000	0	0
\$40,001 - \$45,000	0	0
\$45,001 - \$50,000	0	0
\$50,001 - \$55,000	0	0
\$55,001 - \$60,000	0	0
\$60,001 - \$65,000	0	0
\$65,001 - \$70,000	0	0
\$70,001 - \$75,000	0	0
\$75,001 or More	0	0
Salary Not Reported	6	20

A list of sources used to substantiate salary disclosures is available from the school. To obtain this list, please ask an institutional representative.

Student's Initials	: Date:	
Initial only after y	ou have had sufficient time	to read and understand the information.

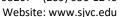
Page 4 of 9



Cost of Educational Program

Total Charges for the program for students completing on time in 2020: \$20,402 Total charges may be higher for students that do not complete on time. Total Charges for the program for students completing on time in 2021: \$20,831 Total charges may be higher for students that do not complete on time.

Student's Initials	: Date:		
Initial only after y	ou have had sufficient	time to read and understand the inform	nation.





Student's Initials:

Federal Student Loan Debt

Calendar Year	Most recent three year cohort default rate, as reported by the United States Department of Education. 1	The percentage of enrolled students in 2021 and 2020 receiving federal student loans to pay for this program.		The average amount of federal student loan debt of 2021 and 2020 graduates who took out federal student loans at this institution.
2020	12.9%	67%	90%	\$11,190
2021	3.3%	71%	91%	\$11,426

¹The percentage of students who defaulted on their federal student loans is called the Cohort Default Rate (CDR). It shows the percentage of this school's students who were more than 270 days (9 months) behind on their federal student loans within three years of when the first payment was due. This is the most recent CDR reported by the U.S. Department of Education.

Initial only after you have had sufficient time to read and	understand the information.
This fact sheet is filed with the Bureau for Private Postsecond information you may have relating to completion rates, place passage rates, this fact sheet contains the information as call	ment rates, starting salaries, or license exam
Any questions a student may have regarding this fact sheet the institution may be directed to the Bureau for Private Post Suite 225, Sacramento, CA 95834, www.bppe.ca.gov, toll-fre (916) 263-1897.	secondary Education at 1747 N. Market Blvd
My signature below certifies that I have read and understand School Performance Fact Sheet was reviewed and discusse enrollment agreement.	
Student Name - Print	
Student Signature	Date
School Official	Date
	Effective: 11/30/202

Date:





Definitions

- "Number of Students Who Began the Program" means the number of students who began a program who were scheduled to complete the program within 100% of the published program length within the reporting calendar year and excludes all students who cancelled during the cancellation period.
- "Students Available for Graduation" is the number of students who began the program minus the number of students who have died, been incarcerated, or been called to active military duty.
- "Number of On-time Graduates" is the number of students who completed the program within 100% of the published program length within the reporting calendar year.
- "On-time Completion Rate" is the number of on-time graduates divided by the number of students available for graduation.
- "150% Graduates" is the number of students who completed the program within 150% of the program length (includes on-time graduates).
- "150% Completion Rate" is the number of students who completed the program in the reported calendar year within 150% of the published program length, including on-time graduates, divided by the number of students available for graduation.
- "Graduates Available for Employment" means the number of graduates minus the number of graduates unavailable for employment.
- "Graduates Unavailable for Employment" means the graduates who, after graduation, die, become incarcerated, are called to active military duty, are international students that leave the United States or do not have a visa allowing employment in the United States, or are continuing their education in an accredited or bureau-approved postsecondary institution.
- "Graduates Employed in the Field" means graduates who beginning within six months after a student completes the applicable educational program are gainfully employed, whose employment has been reported, and for whom the institution has documented verification of employment. For occupations for which the state requires passing an examination, the six months period begins after the announcement of the examination results for the first examination available after a student completes an applicable educational program.
- "Placement Rate Employed in the Field" is calculated by dividing the number of graduates gainfully employed in the field by the number of graduates available for employment.
- "Number of Graduates Taking Exam" is the number of graduates who took the first available exam in the reported calendar year.
- "First Available Exam Date" is the date for the first available exam after a student completed a program.
- "Passage Rate" is calculated by dividing the number of graduates who passed the exam by the number of graduates who took the reported licensing exam.
- "Number Who Passed First Available Exam" is the number of graduates who took and passed the first available licensing exam after completing the program.
- "Salary" is as reported by graduate or graduate's employer.





1313 West Robinhood Drive, Suite B, Stockton, CA 95207 (209) 956-1240

Website: www.sjvc.edu

 "No Salary Information Reported" is the number of graduates for whom, after making reasonable attempts, the school was not able to obtain salary information.



STUDENT'S RIGHT TO CANCEL

Students have the right to cancel the enrollment agreement and obtain a refund of charges paid through attendance at the first class session, or the seventh day after enrollment, whichever is later. If the student has received federal student financial aid funds, the student is entitled to a refund of monies not paid from federal student financial aid program funds.

Cancellation requests must be addressed to the Registrar and presented to Enrollment Services. The notice need not take a particular form but must be signed and dated, show that the applicant no longer wishes to enroll and include the student's contact information (name, address, phone number, email address). Cancellation requests may be hand delivered or submitted by U.S. Mail, email, or fax. If submitted by U.S. Mail, the cancellation is effective on the date postmarked.

Student Name - Print	
Student Signature	 Date
School Official	



SCHOOL PERFORMANCE FACT SHEET

CALENDAR YEARS 2020 & 2021
Medical Assisting - Certificate - (36 Weeks)

On-time Completion Rates (Graduation Rates)

Calendar Year	Number of Students Who Began the Program	Students Available for Graduation	Number of On- Time Graduates	On-Time Completion Rate
2020	133	133	40	30%
2021	124	124	45	36%

Student's Initials	s: Date: ˌ			
Initial only after	you have had suff	icient time to read and	l understand	the information.

Students Completing Within 150% of Published Program Length

Calendar Year	Number of Students Who Began the Program	Students Available for Graduation	150% Graduates	150% Completion Rate
2020	133	133	80	60%
2021	124	124	60	48%

Student's Ir	nitials	: Date:			
Initial only a	after y	ou have had sufficien	t time to read a	nd understand	the information.



Job Placement Rates

Calendar Year	Number of Students Who Began the Program	Number of Graduates	Graduates Available for Employment	Graduates Employed in the Field	Placement Rate % Employed in the Field
2020	133	82	78	50	64%
2021	124	74	71	55	77%

You may obtain from the institution a list of the employment positions determined to be in the field for which a student received education and training. Please refer to college catalog or program brochure. The number of 2020 Graduate(s) Employed in Field in includes 1 Graduate(s) that began their employment with that employer more than six months prior to their graduation date. In each case the graduate attested a material benefit as a result of the completion of the program.

Gainfully Employed Categories

Part-time vs. Full-Time Employment

Calendar Year	Graduate Employed in the Field 20-29 Hours Per Week	Graduates Employed in the Field at Least 30 Hours Per Week	Total Graduates Employed in the Field
2020	7	43	50
2021	7	48	55

Single Position vs. Concurrent Aggregated Position

Calendar Year	Graduate Employed in the Field in a Single Position	Graduates Employed in the Field in Concurrent Aggregated Positions	Total Graduates Employed in the Field
2020	49	1	50
2021	53	2	55



Self-Employed/Freelance Positions

Calendar Year	Graduates Employed who are Self-Employed or Working Freelance	Total Graduates Employed in the Field
2020	0	50
2021	0	55

Institutional Employment

Calendar Year	Graduates Employed in the Field who are Employed by the Institution, an Employer Owned by the Institution, or an Employer who Shares Ownership with the Institution	Total Graduates Employed in the Field
2020	0	50
2021	0	55

Student's Initials	: Dat	e:	_	
Initial only after y	ou have had s	ufficient time to read	d and understand	the information.

License Examination Passage Rates

Calendar Year	Number of Graduates Taking Exam	Number Who Passed First Available Exam	Number who Failed First Available Exam	Passage Rate
2020	N/A	N/A	N/A	N/A
2021	N/A	N/A	N/A	N/A

Licensure examination passage data is not available from the state agency administering the examination. We are unable to collect data from 74 graduates.

Student's	Initials	: Date:	
Initial only	after y	ou have had suff	icient time to read and understand the information.



Salary and Wage Information

Annual Salary and Wages Reported for graduates employed in the field

Calendar Year	2020	2021
Graduates Available for Employment	78	71
Graduates Employed in Field	50	55
\$10,001 - \$15,000	5	4
\$15,001 - \$20,000	0	0
\$20,001 - \$25,000	12	2
\$25,001 - \$30,000	12	11
\$30,001 - \$35,000	5	6
\$35,001 - \$40,000	1	2
\$40,001 - \$45,000	0	3
\$45,001 - \$50,000	1	0
\$50,001 - \$55,000	1	0
\$55,001 - \$60,000	0	0
\$60,001 - \$65,000	0	0
\$65,001 - \$70,000	0	0
\$70,001 - \$75,000	0	0
\$75,001 or More	0	0
Salary Not Reported	13	27

A list of sources used to substantiate salary disclosures is available from the school. To obtain this list, please ask an institutional representative.

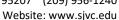
Student's Initials	: Date:	
Initial only after y	ou have had sufficient time	to read and understand the information.



Cost of Educational Program

Total Charges for the program for students completing on time in 2020: \$18,858 Total charges may be higher for students that do not complete on time. Total Charges for the program for students completing on time in 2021: \$19,918 Total charges may be higher for students that do not complete on time.

Student's Initials:	Date:
Initial only after you have ha	ad sufficient time to read and understand the information.





Student's Initials:

Federal Student Loan Debt

Calenda Year	Most recent three year cohort default rate, as reported by the United States Department of Education. 1	The percentage of enrolled students in 2021 and 2020 receiving federal student loans to pay for this program.		The average amount of federal student loan debt of 2021 and 2020 graduates who took out federal student loans at this institution.
2020	12.9%	74%	90%	\$11,190
2021	3.3%	67%	97%	\$11,426

¹The percentage of students who defaulted on their federal student loans is called the Cohort Default Rate (CDR). It shows the percentage of this school's students who were more than 270 days (9 months) behind on their federal student loans within three years of when the first payment was due. This is the most recent CDR reported by the U.S. Department of Education.

Initial only after you have had sufficient time to read and	understand the information.
This fact sheet is filed with the Bureau for Private Postsecond information you may have relating to completion rates, place passage rates, this fact sheet contains the information as cal	ment rates, starting salaries, or license exam
Any questions a student may have regarding this fact sheet the institution may be directed to the Bureau for Private Post Suite 225, Sacramento, CA 95834, www.bppe.ca.gov, toll-fre (916) 263-1897.	secondary Education at 1747 N. Market Blvd
My signature below certifies that I have read and understand School Performance Fact Sheet was reviewed and discussed enrollment agreement.	
Student Name - Print	
Student Signature	Date
School Official	Date
	Effective: 11/30/202

©2022 Carrington College. All rights reserved

Date:



Definitions

- "Number of Students Who Began the Program" means the number of students who began a program who were scheduled to complete the program within 100% of the published program length within the reporting calendar year and excludes all students who cancelled during the cancellation period.
- "Students Available for Graduation" is the number of students who began the program minus the number of students who have died, been incarcerated, or been called to active military duty.
- "Number of On-time Graduates" is the number of students who completed the program within 100% of the published program length within the reporting calendar year.
- "On-time Completion Rate" is the number of on-time graduates divided by the number of students available for graduation.
- "150% Graduates" is the number of students who completed the program within 150% of the program length (includes on-time graduates).
- "150% Completion Rate" is the number of students who completed the program in the reported calendar year within 150% of the published program length, including on-time graduates, divided by the number of students available for graduation.
- "Graduates Available for Employment" means the number of graduates minus the number of graduates unavailable for employment.
- "Graduates Unavailable for Employment" means the graduates who, after graduation, die, become incarcerated, are called to active military duty, are international students that leave the United States or do not have a visa allowing employment in the United States, or are continuing their education in an accredited or bureau-approved postsecondary institution.
- "Graduates Employed in the Field" means graduates who beginning within six months after a student completes the applicable educational program are gainfully employed, whose employment has been reported, and for whom the institution has documented verification of employment. For occupations for which the state requires passing an examination, the six months period begins after the announcement of the examination results for the first examination available after a student completes an applicable educational program.
- "Placement Rate Employed in the Field" is calculated by dividing the number of graduates gainfully employed in the field by the number of graduates available for employment.
- "Number of Graduates Taking Exam" is the number of graduates who took the first available exam
 in the reported calendar year.
- "First Available Exam Date" is the date for the first available exam after a student completed a program.
- "Passage Rate" is calculated by dividing the number of graduates who passed the exam by the number of graduates who took the reported licensing exam.
- "Number Who Passed First Available Exam" is the number of graduates who took and passed the first available licensing exam after completing the program.
- "Salary" is as reported by graduate or graduate's employer.





1313 West Robinhood Drive, Suite B, Stockton, CA 95207 (209) 956-1240

Website: www.sjvc.edu

• "No Salary Information Reported" is the number of graduates for whom, after making reasonable attempts, the school was not able to obtain salary information.



STUDENT'S RIGHT TO CANCEL

Students have the right to cancel the enrollment agreement and obtain a refund of charges paid through attendance at the first class session, or the seventh day after enrollment, whichever is later. If the student has received federal student financial aid funds, the student is entitled to a refund of monies not paid from federal student financial aid program funds.

Cancellation requests must be addressed to the Registrar and presented to Enrollment Services. The notice need not take a particular form but must be signed and dated, show that the applicant no longer wishes to enroll and include the student's contact information (name, address, phone number, email address). Cancellation requests may be hand delivered or submitted by U.S. Mail, email, or fax. If submitted by U.S. Mail, the cancellation is effective on the date postmarked.

Student Name - Print	
Student Signature	 Date
School Official	

SCHOOL PERFORMANCE FACT SHEET

CALENDAR YEARS 2020 & 2021

Medical Administrative Assistant - Certificate - (36 Weeks)

On-time Completion Rates (Graduation Rates)

Calendar Year	Number of Students Who Began the Program	Students Available for Graduation	Number of On- Time Graduates	On-Time Completion Rate
2020	12	12	6	50%
2021	13	13	3	23%

Student's Initials	s: Date: ˌ			
Initial only after	you have had suff	icient time to read and	l understand	the information.

Students Completing Within 150% of Published Program Length

Calendar Year	Number of Students Who Began the Program	Students Available for Graduation	150% Graduates	150% Completion Rate
2020	12	12	7	58%
2021	13	13	4	31%

Student's Initi	als:	Date:	_	
Initial only aft	er you have ha	ad sufficient time to read	l and understand the inform	nation.



Job Placement Rates

Calendar Year	Number of Students Who Began the Program	Number of Graduates	Graduates Available for Employment	Graduates Employed in the Field	Placement Rate % Employed in the Field
2020	12	7	7	0	0%
2021	13	7	7	4	57%

You may obtain from the institution a list of the employment positions determined to be in the field for which a student received education and training. Please refer to college catalog or program brochure.

Gainfully Employed Categories

Part-time vs. Full-Time Employment

Calendar Year	Graduate Employed in the Field 20-29 Hours Per Week	Graduates Employed in the Field at Least 30 Hours Per Week	Total Graduates Employed in the Field
2020	0	0	0
2021	0	4	4

Single Position vs. Concurrent Aggregated Position

Calendar Year	Graduate Employed in the Field in a Single Position	Graduates Employed in the Field in Concurrent Aggregated Positions	Total Graduates Employed in the Field
2020	0	0	0
2021	4	0	4



Self-Employed/Freelance Positions

Calendar Year	Graduates Employed who are Self-Employed or Working Freelance	Total Graduates Employed in the Field
2020	0	0
2021	0	4

Institutional Employment

Calendar Year	Graduates Employed in the Field who are Employed by the Institution, an Employer Owned by the Institution, or an Employer who Shares Ownership with the Institution	Total Graduates Employed in the Field
2020	0	0
2021	0	4

Student's Initials	: Date:			
Initial only after y	ou have had sufficien	t time to read and	d understand	the information.

License Examination Passage Rates

Calendar Year	Number of Graduates Taking Exam	Number Who Passed First Available Exam	Number who Failed First Available Exam	Passage Rate
2020	N/A	N/A	N/A	N/A
2021	N/A	N/A	N/A	N/A

Licensure examination passage data is not available from the state agency administering the examination. We are unable to collect data from 7 graduates.

Student's Initials	: Date:	
Initial only after y	ou have had sufficient time to	o read and understand the information.

Page 3 of 9



Salary and Wage Information

Annual Salary and Wages Reported for graduates employed in the field

Calendar Year	2020	2021
Graduates Available for Employment	7	7
Graduates Employed in Field	0	4
\$10,001 - \$15,000	0	0
\$15,001 - \$20,000	0	0
\$20,001 - \$25,000	0	0
\$25,001 - \$30,000	0	1
\$30,001 - \$35,000	0	0
\$35,001 - \$40,000	0	1
\$40,001 - \$45,000	0	0
\$45,001 - \$50,000	0	0
\$50,001 - \$55,000	0	0
\$55,001 - \$60,000	0	0
\$60,001 - \$65,000	0	0
\$65,001 - \$70,000	0	0
\$70,001 - \$75,000	0	0
\$75,001 or More	0	0
Salary Not Reported	0	2

A list of sources used to substantiate salary disclosures is available from the school. To obtain this list, please ask an institutional representative.

Student's Initials	: Date:	
Initial only after y	ou have had sufficient time	to read and understand the information.



Cost of Educational Program

Total Charges for the program for students completing on time in 2020: \$19,076 Total charges may be higher for students that do not complete on time. Total Charges for the program for students completing on time in 2021: \$19,282 Total charges may be higher for students that do not complete on time.

Student's Initials:	Date:
Initial only after you have ha	ad sufficient time to read and understand the information.



Student's Initials:

Website: www.sjvc.edu

Federal Student Loan Debt

Calendar Year	Most recent three year cohort default rate, as reported by the United States Department of Education. 1	The percentage of enrolled students in 2021 and 2020 receiving federal student loans to pay for this program.		The average amount of federal student loan debt of 2021 and 2020 graduates who took out federal student loans at this institution.
2020	12.9%	84%	100%	\$11,190
2021	3.3%	46%	100%	\$11,426

¹The percentage of students who defaulted on their federal student loans is called the Cohort Default Rate (CDR). It shows the percentage of this school's students who were more than 270 days (9 months) behind on their federal student loans within three years of when the first payment was due. This is the most recent CDR reported by the U.S. Department of Education.

Date:

Initial only after you have had sufficient time to read and	understand the information.
This fact sheet is filed with the Bureau for Private Postsecond information you may have relating to completion rates, place passage rates, this fact sheet contains the information as call	ment rates, starting salaries, or license exam
Any questions a student may have regarding this fact sheet the institution may be directed to the Bureau for Private Post Suite 225, Sacramento, CA 95834, www.bppe.ca.gov, toll-fre (916) 263-1897.	secondary Education at 1747 N. Market Blvd
My signature below certifies that I have read and understand School Performance Fact Sheet was reviewed and discusse enrollment agreement.	
Student Name - Print	
Student Signature	Date
School Official	Date
	Effective: 11/30/202



Definitions

- "Number of Students Who Began the Program" means the number of students who began a program who were scheduled to complete the program within 100% of the published program length within the reporting calendar year and excludes all students who cancelled during the cancellation period.
- "Students Available for Graduation" is the number of students who began the program minus the number of students who have died, been incarcerated, or been called to active military duty.
- "Number of On-time Graduates" is the number of students who completed the program within 100% of the published program length within the reporting calendar year.
- "On-time Completion Rate" is the number of on-time graduates divided by the number of students available for graduation.
- "150% Graduates" is the number of students who completed the program within 150% of the program length (includes on-time graduates).
- "150% Completion Rate" is the number of students who completed the program in the reported calendar year within 150% of the published program length, including on-time graduates, divided by the number of students available for graduation.
- "Graduates Available for Employment" means the number of graduates minus the number of graduates unavailable for employment.
- "Graduates Unavailable for Employment" means the graduates who, after graduation, die, become incarcerated, are called to active military duty, are international students that leave the United States or do not have a visa allowing employment in the United States, or are continuing their education in an accredited or bureau-approved postsecondary institution.
- "Graduates Employed in the Field" means graduates who beginning within six months after a student completes the applicable educational program are gainfully employed, whose employment has been reported, and for whom the institution has documented verification of employment. For occupations for which the state requires passing an examination, the six months period begins after the announcement of the examination results for the first examination available after a student completes an applicable educational program.
- "Placement Rate Employed in the Field" is calculated by dividing the number of graduates gainfully employed in the field by the number of graduates available for employment.
- "Number of Graduates Taking Exam" is the number of graduates who took the first available exam
 in the reported calendar year.
- "First Available Exam Date" is the date for the first available exam after a student completed a program.
- "Passage Rate" is calculated by dividing the number of graduates who passed the exam by the number of graduates who took the reported licensing exam.
- "Number Who Passed First Available Exam" is the number of graduates who took and passed the first available licensing exam after completing the program.
- "Salary" is as reported by graduate or graduate's employer.





1313 West Robinhood Drive, Suite B, Stockton, CA 95207 (209) 956-1240

Website: www.sjvc.edu

• "No Salary Information Reported" is the number of graduates for whom, after making reasonable attempts, the school was not able to obtain salary information.

Page 8 of 9



STUDENT'S RIGHT TO CANCEL

Students have the right to cancel the enrollment agreement and obtain a refund of charges paid through attendance at the first class session, or the seventh day after enrollment, whichever is later. If the student has received federal student financial aid funds, the student is entitled to a refund of monies not paid from federal student financial aid program funds.

Cancellation requests must be addressed to the Registrar and presented to Enrollment Services. The notice need not take a particular form but must be signed and dated, show that the applicant no longer wishes to enroll and include the student's contact information (name, address, phone number, email address). Cancellation requests may be hand delivered or submitted by U.S. Mail, email, or fax. If submitted by U.S. Mail, the cancellation is effective on the date postmarked.

Student Name - Print	
Student Signature	Date
School Official	



SCHOOL PERFORMANCE FACT SHEET

CALENDAR YEARS 2020 & 2021

Medical Billing and Coding - Certificate - (36 Weeks)

On-time Completion Rates (Graduation Rates)

Calendar Year	Number of Students Who Began the Program	Students Available for Graduation	Number of On- Time Graduates	On-Time Completion Rate
2020	24	24	9	38%
2021	14	14	6	43%

Student's Initials: _	Date:			
Initial only after you	have had sufficient ti	me to read and	understand	the information.

Students Completing Within 150% of Published Program Length

Calendar Year	Number of Students Who Began the Program	Students Available for Graduation	150% Graduates	150% Completion Rate
2020	24	24	14	58%
2021	14	14	7	50%

Student's Initials	s: Date:		
Initial only after	you have had sufficient ti	ime to read and understand the infor	mation.



Job Placement Rates

Calendar Year	Number of Students Who Began the Program	Number of Graduates	Graduates Available for Employment	Graduates Employed in the Field	Placement Rate % Employed in the Field
2020	24	14	13	6	46%
2021	14	7	7	3	43%

You may obtain from the institution a list of the employment positions determined to be in the field for which a student received education and training. Please refer to college catalog or program brochure.

Gainfully Employed Categories

Part-time vs. Full-Time Employment

Calendar Year	Graduate Employed in the Field 20-29 Hours Per Week	Graduates Employed in the Field at Least 30 Hours Per Week	Total Graduates Employed in the Field
2020	0	6	6
2021	0	3	3

Single Position vs. Concurrent Aggregated Position

Calendar Year	Graduate Employed in the Field in a Single Position	Graduates Employed in the Field in Concurrent Aggregated Positions	Total Graduates Employed in the Field
2020	6	0	6
2021	3	0	3



Self-Employed/Freelance Positions

Calendar Year	Graduates Employed who are Self-Employed or Working Freelance	Total Graduates Employed in the Field	
2020	0	6	
2021	0	3	

Institutional Employment

Calendar Year	Graduates Employed in the Field who are Employed by the Institution, an Employer Owned by the Institution, or an Employer who Shares Ownership with the Institution	Total Graduates Employed in the Field
2020	0	6
2021	0	3

Student's Initials	: Date:			
Initial only after y	ou have had sufficien	t time to read and	d understand	the information.

License Examination Passage Rates

Calendar Year	Number of Graduates Taking Exam	Number Who Passed First Available Exam	Number who Failed First Available Exam	Passage Rate
2020	N/A	N/A	N/A	N/A
2021	N/A	N/A	N/A	N/A

Licensure examination passage data is not available from the state agency administering the examination. We are unable to collect data from 7 graduates.

Student's	Initials	: Date:	
Initial only	after y	ou have had suf	ficient time to read and understand the information.

Salary and Wage Information

Annual Salary and Wages Reported for graduates employed in the field

Calendar Year	2020	2021
Graduates Available for Employment	13	7
Graduates Employed in Field	6	3
\$10,001 - \$15,000	0	0
\$15,001 - \$20,000	0	0
\$20,001 - \$25,000	4	0
\$25,001 - \$30,000	2	1
\$30,001 - \$35,000	0	0
\$35,001 - \$40,000	0	0
\$40,001 - \$45,000	0	0
\$45,001 - \$50,000	0	0
\$50,001 - \$55,000	0	0
\$55,001 - \$60,000	0	0
\$60,001 - \$65,000	0	0
\$65,001 - \$70,000	0	0
\$70,001 - \$75,000	0	0
\$75,001 or More	0	0
Salary Not Reported	0	2

A list of sources used to substantiate salary disclosures is available from the school. To obtain this list, please ask an institutional representative.

Student's Initials	: Date:	
Initial only after y	ou have had sufficient time	to read and understand the information.

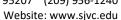


Cost of Educational Program

Total Charges for the program for students completing on time in 2020: \$19,579 Total charges may be higher for students that do not complete on time. Total Charges for the program for students completing on time in 2021: \$19,918 Total charges may be higher for students that do not complete on time.

Student's Initials:	Date:
Initial only after you have h	ad sufficient time to read and understand the information.

Page 5 of 9





Federal Student Loan Debt

Calendar Year	Most recent three year cohort default rate, as reported by the United States Department of Education. 1	The percentage of enrolled students in 2021 and 2020 receiving federal student loans to pay for this program.		The average amount of federal student loan debt of 2021 and 2020 graduates who took out federal student loans at this institution.
2020	12.9%	63%	100%	\$11,190
2021	3.3%	57%	86%	\$11,426

¹The percentage of students who defaulted on their federal student loans is called the Cohort Default Rate (CDR). It shows the percentage of this school's students who were more than 270 days (9 months) behind on their federal student loans within three years of when the first payment was due. This is the most recent CDR reported by the U.S. Department of Education.

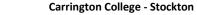
Student's Initials: Date:	
Initial only after you have had sufficient time to read and	I understand the information.
This fact sheet is filed with the Bureau for Private Postsecon information you may have relating to completion rates, place passage rates, this fact sheet contains the information as care	ement rates, starting salaries, or license exam
Any questions a student may have regarding this fact sheet the institution may be directed to the Bureau for Private Pos Suite 225, Sacramento, CA 95834, www.bppe.ca.gov, toll-fre (916) 263-1897.	tsecondary Education at 1747 N. Market Blvd
My signature below certifies that I have read and understand School Performance Fact Sheet was reviewed and discusse enrollment agreement.	
Student Name - Print	-
Student Signature	Date
School Official	 Date
	Effective: 11/30/202

©2022 Carrington College. All rights reserved



Definitions

- "Number of Students Who Began the Program" means the number of students who began a program who were scheduled to complete the program within 100% of the published program length within the reporting calendar year and excludes all students who cancelled during the cancellation period.
- "Students Available for Graduation" is the number of students who began the program minus the number of students who have died, been incarcerated, or been called to active military duty.
- "Number of On-time Graduates" is the number of students who completed the program within 100% of the published program length within the reporting calendar year.
- "On-time Completion Rate" is the number of on-time graduates divided by the number of students available for graduation.
- "150% Graduates" is the number of students who completed the program within 150% of the program length (includes on-time graduates).
- "150% Completion Rate" is the number of students who completed the program in the reported calendar year within 150% of the published program length, including on-time graduates, divided by the number of students available for graduation.
- "Graduates Available for Employment" means the number of graduates minus the number of graduates unavailable for employment.
- "Graduates Unavailable for Employment" means the graduates who, after graduation, die, become incarcerated, are called to active military duty, are international students that leave the United States or do not have a visa allowing employment in the United States, or are continuing their education in an accredited or bureau-approved postsecondary institution.
- "Graduates Employed in the Field" means graduates who beginning within six months after a student completes the applicable educational program are gainfully employed, whose employment has been reported, and for whom the institution has documented verification of employment. For occupations for which the state requires passing an examination, the six months period begins after the announcement of the examination results for the first examination available after a student completes an applicable educational program.
- "Placement Rate Employed in the Field" is calculated by dividing the number of graduates gainfully employed in the field by the number of graduates available for employment.
- "Number of Graduates Taking Exam" is the number of graduates who took the first available exam
 in the reported calendar year.
- "First Available Exam Date" is the date for the first available exam after a student completed a program.
- "Passage Rate" is calculated by dividing the number of graduates who passed the exam by the number of graduates who took the reported licensing exam.
- "Number Who Passed First Available Exam" is the number of graduates who took and passed the first available licensing exam after completing the program.
- "Salary" is as reported by graduate or graduate's employer.





1313 West Robinhood Drive, Suite B, Stockton, CA 95207 (209) 956-1240

Website: www.sjvc.edu

• "No Salary Information Reported" is the number of graduates for whom, after making reasonable attempts, the school was not able to obtain salary information.



STUDENT'S RIGHT TO CANCEL

Students have the right to cancel the enrollment agreement and obtain a refund of charges paid through attendance at the first class session, or the seventh day after enrollment, whichever is later. If the student has received federal student financial aid funds, the student is entitled to a refund of monies not paid from federal student financial aid program funds.

Cancellation requests must be addressed to the Registrar and presented to Enrollment Services. The notice need not take a particular form but must be signed and dated, show that the applicant no longer wishes to enroll and include the student's contact information (name, address, phone number, email address). Cancellation requests may be hand delivered or submitted by U.S. Mail, email, or fax. If submitted by U.S. Mail, the cancellation is effective on the date postmarked.

Student Name - Print	
Student Signature	 Date
School Official	



SCHOOL PERFORMANCE FACT SHEET

CALENDAR YEARS 2020 & 2021 Massage Therapy - Certificate - (36 Weeks)

On-time Completion Rates (Graduation Rates)

Calendar Year	Number of Students Who Began the Program	Students Available for Graduation	Number of On- Time Graduates	On-Time Completion Rate
2020	17	17	2	12%
2021	11	11	3	27%

Student's Initials: _	Date:			
Initial only after you	have had sufficient ti	me to read and	understand	the information.

Students Completing Within 150% of Published Program Length

	Calendar Year	Number of Students Who Began the Program	Students Available for Graduation	150% Graduates	150% Completion Rate
	2020	17	17	6	35%
•	2021	11	11	5	45%

Student's Ir	nitials	: Date:			
Initial only a	after y	ou have had sufficien	t time to read a	nd understand	the information.



Job Placement Rates

Calendar Year	Number of Students Who Began the Program	Number of Graduates	Graduates Available for Employment	Graduates Employed in the Field	Placement Rate % Employed in the Field
2020	17	8	8	5	63%
2021	11	4	4	3	75%

You may obtain from the institution a list of the employment positions determined to be in the field for which a student received education and training. Please refer to college catalog or program brochure. The number of 2020 Graduate(s) Employed in Field in includes 1 Graduate(s) that began their employment with that employer more than six months prior to their graduation date. In each case the graduate attested a material benefit as a result of the completion of the program.

Gainfully Employed Categories

Part-time vs. Full-Time Employment

Calendar Year	Graduate Employed in the Field 20-29 Hours Per Week	Graduates Employed in the Field at Least 30 Hours Per Week	Total Graduates Employed in the Field
2020	2	3	5
2021	2	1	3

Single Position vs. Concurrent Aggregated Position

Calenda Year	Graduate Employed in the Field in a Single Position	Graduates Employed in the Field in Concurrent Aggregated Positions	Total Graduates Employed in the Field
2020	5	0	5
2021	3	0	3



Self-Employed/Freelance Positions

Calendar Year	Graduates Employed who are Self-Employed or Working Freelance	Total Graduates Employed in the Field
2020	1	5
2021	0	3

Institutional Employment

Calendar Year	Graduates Employed in the Field who are Employed by the Institution, an Employer Owned by the Institution, or an Employer who Shares Ownership with the Institution	Total Graduates Employed in the Field
2020	0	5
2021	0	3

Student's Initials	: Date:			
Initial only after y	ou have had sufficien	t time to read and	d understand	the information.

License Examination Passage Rates

Calendar Year	Number of Graduates Taking Exam	Number Who Passed First Available Exam	Number who Failed First Available Exam	Passage Rate
2020	N/A	N/A	N/A	N/A
2021	N/A	N/A	N/A	N/A

Licensure examination passage data is not available from the state agency administering the examination. We are unable to collect data from 4 graduates.

Student's	Initials	: Date:	
Initial only	after y	ou have had suf	ficient time to read and understand the information.



Salary and Wage Information

Annual Salary and Wages Reported for graduates employed in the field

Calendar Year	2020	2021
Graduates Available for Employment	8	4
Graduates Employed in Field	5	3
\$10,001 - \$15,000	1	0
\$15,001 - \$20,000	0	0
\$20,001 - \$25,000	0	0
\$25,001 - \$30,000	0	0
\$30,001 - \$35,000	0	0
\$35,001 - \$40,000	0	0
\$40,001 - \$45,000	0	0
\$45,001 - \$50,000	0	0
\$50,001 - \$55,000	1	0
\$55,001 - \$60,000	1	1
\$60,001 - \$65,000	0	0
\$65,001 - \$70,000	0	0
\$70,001 - \$75,000	0	0
\$75,001 or More	0	0
Salary Not Reported	2	2

A list of sources used to substantiate salary disclosures is available from the school. To obtain this list, please ask an institutional representative.

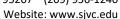
Student's Initials	: Date:	
Initial only after y	ou have had sufficient time	to read and understand the information.



Cost of Educational Program

Total Charges for the program for students completing on time in 2020: \$14,477 Total charges may be higher for students that do not complete on time. Total Charges for the program for students completing on time in 2021: \$17,709 Total charges may be higher for students that do not complete on time.

Student's Initials:	Date:
Initial only after you have ha	ad sufficient time to read and understand the information.





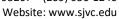
Student's Initials: _____ Date: ____

Federal Student Loan Debt

Calendar Year	Most recent three year cohort default rate, as reported by the United States Department of Education. 1	The percentage of enrolled students in 2021 and 2020 receiving federal student loans to pay for this program.		The average amount of federal student loan debt of 2021 and 2020 graduates who took out federal student loans at this institution.
2020	12.9%	67%	88%	\$11,190
2021	3.3%	48%	75%	\$11,426

¹The percentage of students who defaulted on their federal student loans is called the Cohort Default Rate (CDR). It shows the percentage of this school's students who were more than 270 days (9 months) behind on their federal student loans within three years of when the first payment was due. This is the most recent CDR reported by the U.S. Department of Education.

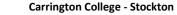
Initial only after you have had sufficient time to read and	understand the information.
This fact sheet is filed with the Bureau for Private Postsecon information you may have relating to completion rates, place passage rates, this fact sheet contains the information as ca	ment rates, starting salaries, or license exam
Any questions a student may have regarding this fact sheet the institution may be directed to the Bureau for Private Pos Suite 225, Sacramento, CA 95834, www.bppe.ca.gov, toll-fre (916) 263-1897.	tsecondary Education at 1747 N. Market Blvd
My signature below certifies that I have read and understand School Performance Fact Sheet was reviewed and discusse enrollment agreement.	
Student Name - Print	
Student Signature	Date
School Official	Date
	Effective: 11/30/202





Definitions

- "Number of Students Who Began the Program" means the number of students who began a program who were scheduled to complete the program within 100% of the published program length within the reporting calendar year and excludes all students who cancelled during the cancellation period.
- "Students Available for Graduation" is the number of students who began the program minus the number of students who have died, been incarcerated, or been called to active military duty.
- "Number of On-time Graduates" is the number of students who completed the program within 100% of the published program length within the reporting calendar year.
- "On-time Completion Rate" is the number of on-time graduates divided by the number of students available for graduation.
- "150% Graduates" is the number of students who completed the program within 150% of the program length (includes on-time graduates).
- "150% Completion Rate" is the number of students who completed the program in the reported calendar year within 150% of the published program length, including on-time graduates, divided by the number of students available for graduation.
- "Graduates Available for Employment" means the number of graduates minus the number of graduates unavailable for employment.
- "Graduates Unavailable for Employment" means the graduates who, after graduation, die, become incarcerated, are called to active military duty, are international students that leave the United States or do not have a visa allowing employment in the United States, or are continuing their education in an accredited or bureau-approved postsecondary institution.
- "Graduates Employed in the Field" means graduates who beginning within six months after a student completes the applicable educational program are gainfully employed, whose employment has been reported, and for whom the institution has documented verification of employment. For occupations for which the state requires passing an examination, the six months period begins after the announcement of the examination results for the first examination available after a student completes an applicable educational program.
- "Placement Rate Employed in the Field" is calculated by dividing the number of graduates gainfully employed in the field by the number of graduates available for employment.
- "Number of Graduates Taking Exam" is the number of graduates who took the first available exam
 in the reported calendar year.
- "First Available Exam Date" is the date for the first available exam after a student completed a program.
- "Passage Rate" is calculated by dividing the number of graduates who passed the exam by the number of graduates who took the reported licensing exam.
- "Number Who Passed First Available Exam" is the number of graduates who took and passed the first available licensing exam after completing the program.
- "Salary" is as reported by graduate or graduate's employer.





1313 West Robinhood Drive, Suite B, Stockton, CA 95207 (209) 956-1240

Website: www.sjvc.edu

 "No Salary Information Reported" is the number of graduates for whom, after making reasonable attempts, the school was not able to obtain salary information.

Page 8 of 9



STUDENT'S RIGHT TO CANCEL

Students have the right to cancel the enrollment agreement and obtain a refund of charges paid through attendance at the first class session, or the seventh day after enrollment, whichever is later. If the student has received federal student financial aid funds, the student is entitled to a refund of monies not paid from federal student financial aid program funds.

Cancellation requests must be addressed to the Registrar and presented to Enrollment Services. The notice need not take a particular form but must be signed and dated, show that the applicant no longer wishes to enroll and include the student's contact information (name, address, phone number, email address). Cancellation requests may be hand delivered or submitted by U.S. Mail, email, or fax. If submitted by U.S. Mail, the cancellation is effective on the date postmarked.

Student Name - Print	
Student Signature	 Date
School Official	



SCHOOL PERFORMANCE FACT SHEET

CALENDAR YEARS 2020 & 2021
Pharmacy Technology - Certificate - (36 Weeks)

On-time Completion Rates (Graduation Rates)

Calendar Year	Number of Students Who Began the Program	Students Available for Graduation	Number of On- Time Graduates	On-Time Completion Rate
2020	20	20	7	35%
2021	46	46	14	30%

Student's Initials: _	Date:			
Initial only after vou	u have had sufficient	time to read and	understand	the information.

Students Completing Within 150% of Published Program Length

Calendar Year	Number of Students Who Began the Program	Students Available for Graduation	150% Graduates	150% Completion Rate
2020	20	20	8	40%
2021	46	46	24	52%

Student's Initials	s: Date:		
Initial only after	you have had sufficient ti	ime to read and understand the infor	mation.



Job Placement Rates

Calendar Year	Number of Students Who Began the Program	Number of Graduates	Graduates Available for Employment	Graduates Employed in the Field	Placement Rate % Employed in the Field
2020	20	8	7	3	43%
2021	46	22	21	14	67%

You may obtain from the institution a list of the employment positions determined to be in the field for which a student received education and training. Please refer to college catalog or program brochure.

Gainfully Employed Categories

Part-time vs. Full-Time Employment

Calendar Year	Graduate Employed in the Field 20-29 Hours Per Week	Graduates Employed in the Field at Least 30 Hours Per Week	Total Graduates Employed in the Field
2020	2	1	3
2021	3	11	14

Single Position vs. Concurrent Aggregated Position

Calendar Year	Graduate Employed in the Field in a Single Position	Graduates Employed in the Field in Concurrent Aggregated Positions	Total Graduates Employed in the Field
2020	3	0	3
2021	14	0	14



Self-Employed/Freelance Positions

Calendar Year	Graduates Employed who are Self-Employed or Working Freelance	Total Graduates Employed in the Field
2020	0	3
2021	0	14

Institutional Employment

Calendar Year	Graduates Employed in the Field who are Employed by the Institution, an Employer Owned by the Institution, or an Employer who Shares Ownership with the Institution	Total Graduates Employed in the Field
2020	0	3
2021	0	14

Student's Initials	: Date:			
Initial only after y	ou have had sufficien	t time to read and	d understand	the information.

License Examination Passage Rates

Calendar Year	Number of Graduates Taking Exam	Number Who Passed First Available Exam	Number who Failed First Available Exam	Passage Rate
2020	N/A	N/A	N/A	N/A
2021	N/A	N/A	N/A	N/A

Licensure examination passage data is not available from the state agency administering the examination. We are unable to collect data from 22 graduates.

Student's	Initials	: Date:	
Initial only	after y	ou have had suf	ficient time to read and understand the information.



Salary and Wage Information

Annual Salary and Wages Reported for graduates employed in the field

Calendar Year	2020	2021
Graduates Available for Employment	7	21
Graduates Employed in Field	3	14
\$10,001 - \$15,000	1	1
\$15,001 - \$20,000	0	2
\$20,001 - \$25,000	0	0
\$25,001 - \$30,000	1	5
\$30,001 - \$35,000	0	1
\$35,001 - \$40,000	0	0
\$40,001 - \$45,000	0	0
\$45,001 - \$50,000	0	0
\$50,001 - \$55,000	0	0
\$55,001 - \$60,000	0	0
\$60,001 - \$65,000	0	0
\$65,001 - \$70,000	0	0
\$70,001 - \$75,000	0	0
\$75,001 or More	0	0
Salary Not Reported	1	5

A list of sources used to substantiate salary disclosures is available from the school. To obtain this list, please ask an institutional representative.

Student's Initials:	: Date:	
Initial only after y	ou have had sufficient time t	o read and understand the information.

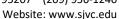


Cost of Educational Program

Total Charges for the program for students completing on time in 2020: \$18,956 Total charges may be higher for students that do not complete on time. Total Charges for the program for students completing on time in 2021: \$19,918 Total charges may be higher for students that do not complete on time.

Student's Initials:	Date:
Initial only after you have h	ad sufficient time to read and understand the information.

Page 5 of 9





Federal Student Loan Debt

Calendar Year	Most recent three year cohort default rate, as reported by the United States Department of Education. 1	The percentage of enrolled students in 2021 and 2020 receiving federal student loans to pay for this program.		The average amount of federal student loan debt of 2021 and 2020 graduates who took out federal student loans at this institution.
2020	12.9%	78%	88%	\$11,190
2021	3.3%	70%	86%	\$11,426

¹The percentage of students who defaulted on their federal student loans is called the Cohort Default Rate (CDR). It shows the percentage of this school's students who were more than 270 days (9 months) behind on their federal student loans within three years of when the first payment was due. This is the most recent CDR reported by the U.S. Department of Education.

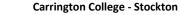
Date:

Initial only after you have had sufficient time to read and	understand the information.
This fact sheet is filed with the Bureau for Private Postsecon information you may have relating to completion rates, place passage rates, this fact sheet contains the information as ca	ment rates, starting salaries, or license exam
Any questions a student may have regarding this fact sheet the institution may be directed to the Bureau for Private Pos Suite 225, Sacramento, CA 95834, www.bppe.ca.gov, toll-fre (916) 263-1897.	tsecondary Education at 1747 N. Market Blvd
My signature below certifies that I have read and understand School Performance Fact Sheet was reviewed and discusse enrollment agreement.	
Student Name - Print	
Student Signature	Date
School Official	Date
	Effective: 11/30/202

Student's Initials:

Definitions

- "Number of Students Who Began the Program" means the number of students who began a program who were scheduled to complete the program within 100% of the published program length within the reporting calendar year and excludes all students who cancelled during the cancellation period.
- "Students Available for Graduation" is the number of students who began the program minus the number of students who have died, been incarcerated, or been called to active military duty.
- "Number of On-time Graduates" is the number of students who completed the program within 100% of the published program length within the reporting calendar year.
- "On-time Completion Rate" is the number of on-time graduates divided by the number of students available for graduation.
- "150% Graduates" is the number of students who completed the program within 150% of the program length (includes on-time graduates).
- "150% Completion Rate" is the number of students who completed the program in the reported calendar year within 150% of the published program length, including on-time graduates, divided by the number of students available for graduation.
- "Graduates Available for Employment" means the number of graduates minus the number of graduates unavailable for employment.
- "Graduates Unavailable for Employment" means the graduates who, after graduation, die, become incarcerated, are called to active military duty, are international students that leave the United States or do not have a visa allowing employment in the United States, or are continuing their education in an accredited or bureau-approved postsecondary institution.
- "Graduates Employed in the Field" means graduates who beginning within six months after a student completes the applicable educational program are gainfully employed, whose employment has been reported, and for whom the institution has documented verification of employment. For occupations for which the state requires passing an examination, the six months period begins after the announcement of the examination results for the first examination available after a student completes an applicable educational program.
- "Placement Rate Employed in the Field" is calculated by dividing the number of graduates gainfully employed in the field by the number of graduates available for employment.
- "Number of Graduates Taking Exam" is the number of graduates who took the first available exam
 in the reported calendar year.
- "First Available Exam Date" is the date for the first available exam after a student completed a program.
- "Passage Rate" is calculated by dividing the number of graduates who passed the exam by the number of graduates who took the reported licensing exam.
- "Number Who Passed First Available Exam" is the number of graduates who took and passed the first available licensing exam after completing the program.
- "Salary" is as reported by graduate or graduate's employer.





1313 West Robinhood Drive, Suite B, Stockton, CA 95207 (209) 956-1240

Website: www.sjvc.edu

 "No Salary Information Reported" is the number of graduates for whom, after making reasonable attempts, the school was not able to obtain salary information.



STUDENT'S RIGHT TO CANCEL

Students have the right to cancel the enrollment agreement and obtain a refund of charges paid through attendance at the first class session, or the seventh day after enrollment, whichever is later. If the student has received federal student financial aid funds, the student is entitled to a refund of monies not paid from federal student financial aid program funds.

Cancellation requests must be addressed to the Registrar and presented to Enrollment Services. The notice need not take a particular form but must be signed and dated, show that the applicant no longer wishes to enroll and include the student's contact information (name, address, phone number, email address). Cancellation requests may be hand delivered or submitted by U.S. Mail, email, or fax. If submitted by U.S. Mail, the cancellation is effective on the date postmarked.

Student Name - Print	
Student Signature	Date
School Official	

SCHOOL PERFORMANCE FACT SHEET

CALENDAR YEARS 2020 & 2021
Veterinary Technology - Associate of Science - (88 Weeks)

On-time Completion Rates (Graduation Rates)

Calendar Year	Number of Students Who Began the Program	Students Available for Graduation	Number of On- Time Graduates	On-Time Completion Rate
2020	42	42	12	29%
2021	68	68	16	24%

Student's Init	tials:	Date:	
Initial only af	ter you have ha	nd sufficient time to read a	and understand the information.

Students Completing Within 150% of Published Program Length

Calendar Year	Number of Students Who Began the Program	Students Available for Graduation	150% Graduates	150% Completion Rate
2018	103	103	48	47%
2019	90	90	40	44%
2020	42	42	16	38%
2021	68	68	18	26%

Student's Initials: _	Date:			
Initial only after you	ı have had sufficient t	ime to read and	understand th	ne information.



Job Placement Rates

Calendar Year	Number of Students Who Began the Program	Number of Graduates	Graduates Available for Employment	Graduates Employed in the Field	Placement Rate % Employed in the Field
2020	42	18	18	14	78%
2021	68	20	20	18	90%

You may obtain from the institution a list of the employment positions determined to be in the field for which a student received education and training. Please refer to college catalog or program brochure. The number of 2021 Graduate(s) Employed in Field in includes 9 Graduate(s) that began their employment with that employer more than six months prior to their graduation date. The number of 2020 Graduate(s) Employed in Field in includes 2 Graduate(s) that began their employment with that employer more than six months prior to their graduation date. In each case the graduate attested a material benefit as a result of the completion of the program.

Gainfully Employed Categories

Part-time vs. Full-Time Employment

Calendar Year	Graduate Employed in the Field 20-29 Hours Per Week	Graduates Employed in the Field at Least 30 Hours Per Week	Total Graduates Employed in the Field
2020	0	14	14
2021	1	17	18

Single Position vs. Concurrent Aggregated Position

Calendar Year	Graduate Employed in the Field in a Single Position	Graduates Employed in the Field in Concurrent Aggregated Positions	Total Graduates Employed in the Field
2020	14	0	14
2021	18	0	18



Self-Employed/Freelance Positions

Calendar Year	Graduates Employed who are Self-Employed or Working Freelance	Total Graduates Employed in the Field
2020	0	14
2021	0	18

Institutional Employment

Calendar Year	Graduates Employed in the Field who are Employed by the Institution, an Employer Owned by the Institution, or an Employer who Shares Ownership with the Institution	Total Graduates Employed in the Field
2020	0	14
2021	0	18

Student's Initials	: Date:			
Initial only after y	ou have had sufficien	t time to read an	d understand	the information.

License Examination Passage Rates

Calendar Year	Number of Graduates Taking Exam	Number Who Passed First Available Exam	Number who Failed First Available Exam	Passage Rate
2020	N/A	N/A	N/A	N/A
2021	N/A	N/A	N/A	N/A

Licensure examination passage data is not available from the state agency administering the examination. We are unable to collect data from 20 graduates.

Student's	Initials	: Date:	
Initial only	after y	ou have had suf	ficient time to read and understand the information.



Salary and Wage Information

Annual Salary and Wages Reported for graduates employed in the field

Calendar Year	2020	2021
Graduates Available for Employment	18	20
Graduates Employed in Field	14	18
\$10,001 - \$15,000	0	0
\$15,001 - \$20,000	0	0
\$20,001 - \$25,000	1	1
\$25,001 - \$30,000	0	3
\$30,001 - \$35,000	0	1
\$35,001 - \$40,000	0	0
\$40,001 - \$45,000	0	1
\$45,001 - \$50,000	0	1
\$50,001 - \$55,000	0	0
\$55,001 - \$60,000	0	0
\$60,001 - \$65,000	0	0
\$65,001 - \$70,000	0	0
\$70,001 - \$75,000	0	0
\$75,001 or More	0	0
Salary Not Reported	13	11

A list of sources used to substantiate salary disclosures is available from the school. To obtain this list, please ask an institutional representative.

Student's Initials:	Date:	
Initial only after you	have had sufficient t	time to read and understand the information.



Cost of Educational Program

Student's Initials: Initial only after you have I	_ Date: nad sufficient time to read and understand the information.
Total Charges for the progra	m for students completing on time in 2021: \$36,919 for students that do not complete on time.
Total charges may be higher	for students that do not complete on time.
Total Charges for the progra	m for students completing on time in 2020: \$35,227



Student's Initials:

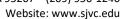
Federal Student Loan Debt

Calendar Year	Most recent three year cohort default rate, as reported by the United States Department of Education. 1	The percentage of enrolled students in 2021 and 2020 receiving federal student loans to pay for this program.		The average amount of federal student loan debt of 2021 and 2020 graduates who took out federal student loans at this institution.
2020	12.9%	64%	83%	\$11,190
2021	3.3%	60%	80%	\$11,426

¹The percentage of students who defaulted on their federal student loans is called the Cohort Default Rate (CDR). It shows the percentage of this school's students who were more than 270 days (9 months) behind on their federal student loans within three years of when the first payment was due. This is the most recent CDR reported by the U.S. Department of Education.

Date:

Initial only after you have had sufficient time to read and	understand the information.
This fact sheet is filed with the Bureau for Private Postsecon information you may have relating to completion rates, place passage rates, this fact sheet contains the information as cal	ment rates, starting salaries, or license exam
Any questions a student may have regarding this fact sheet the institution may be directed to the Bureau for Private Pos Suite 225, Sacramento, CA 95834, www.bppe.ca.gov, toll-fre (916) 263-1897.	tsecondary Education at 1747 N. Market Blvd
My signature below certifies that I have read and understand School Performance Fact Sheet was reviewed and discusse enrollment agreement.	
Student Name - Print	
Student Signature	Date
School Official	Date
	Effective: 11/30/202





Definitions

- "Number of Students Who Began the Program" means the number of students who began a program who were scheduled to complete the program within 100% of the published program length within the reporting calendar year and excludes all students who cancelled during the cancellation period.
- "Students Available for Graduation" is the number of students who began the program minus the number of students who have died, been incarcerated, or been called to active military duty.
- "Number of On-time Graduates" is the number of students who completed the program within 100% of the published program length within the reporting calendar year.
- "On-time Completion Rate" is the number of on-time graduates divided by the number of students available for graduation.
- "150% Graduates" is the number of students who completed the program within 150% of the program length (includes on-time graduates).
- "150% Completion Rate" is the number of students who completed the program in the reported calendar year within 150% of the published program length, including on-time graduates, divided by the number of students available for graduation.
- "Graduates Available for Employment" means the number of graduates minus the number of graduates unavailable for employment.
- "Graduates Unavailable for Employment" means the graduates who, after graduation, die, become incarcerated, are called to active military duty, are international students that leave the United States or do not have a visa allowing employment in the United States, or are continuing their education in an accredited or bureau-approved postsecondary institution.
- "Graduates Employed in the Field" means graduates who beginning within six months after a student completes the applicable educational program are gainfully employed, whose employment has been reported, and for whom the institution has documented verification of employment. For occupations for which the state requires passing an examination, the six months period begins after the announcement of the examination results for the first examination available after a student completes an applicable educational program.
- "Placement Rate Employed in the Field" is calculated by dividing the number of graduates gainfully employed in the field by the number of graduates available for employment.
- "Number of Graduates Taking Exam" is the number of graduates who took the first available exam
 in the reported calendar year.
- "First Available Exam Date" is the date for the first available exam after a student completed a program.
- "Passage Rate" is calculated by dividing the number of graduates who passed the exam by the number of graduates who took the reported licensing exam.
- "Number Who Passed First Available Exam" is the number of graduates who took and passed the first available licensing exam after completing the program.
- "Salary" is as reported by graduate or graduate's employer.





1313 West Robinhood Drive, Suite B, Stockton, CA 95207 (209) 956-1240

Website: www.sjvc.edu

 "No Salary Information Reported" is the number of graduates for whom, after making reasonable attempts, the school was not able to obtain salary information.



STUDENT'S RIGHT TO CANCEL

Students have the right to cancel the enrollment agreement and obtain a refund of charges paid through attendance at the first class session, or the seventh day after enrollment, whichever is later. If the student has received federal student financial aid funds, the student is entitled to a refund of monies not paid from federal student financial aid program funds.

Cancellation requests must be addressed to the Registrar and presented to Enrollment Services. The notice need not take a particular form but must be signed and dated, show that the applicant no longer wishes to enroll and include the student's contact information (name, address, phone number, email address). Cancellation requests may be hand delivered or submitted by U.S. Mail, email, or fax. If submitted by U.S. Mail, the cancellation is effective on the date postmarked.

Student Name - Print	
Student Signature	Date
School Official	