School Performance Fact Sheet Calendar Years 2018 and 2019 Pastry & Baking Arts Programs - Full Time (6 mos.) and Part Time (12 mos.)

On Time Completion (Graduation) Rates

Includes data for the two calendar years prior to reporting

Calendar Year	Number of Students who Began Program	Students Available for Graduation	On Time Graduates	On Time Completion Rate
2019	20	20	18	90%
2018	15	15	11	73%

Student Initials:_	Date:	<u> </u>		
Initial only after y	ou have had sufficient t	ime to read and ur	nderstand the informat	ion

Students Completing Within 150% of the Published Program Length

Includes data for the two calendar years prior to reporting

Calendar Year	Number of Students who Began Program	Students Available for Graduation	150% Time Graduates	150% Time Completion Rate
2019	20	20	18	90%
2018	15	15	13	87%

Student Initials:	Date:
Initial only after you have	had sufficient time to read and understand the information



Job Placement Rates

Includes data for the two calendar years prior to reporting

Calendar Year	Number of Students who Began Program	Number of Graduates	Graduates Available for Employment	Graduates Employed in the Field	Placement Rate Employed in the Field
2019	20	18	17	7	41%
2018	15	13	13	7	54%

You may obtain a list of the employment positions determined to be in the field for a student received education and training. To obtain this list, please contact SFCS Student Services by emailing admissions@sfcooking.com

Gainfully Employed Categories

Includes data for the two calendar years prior to reporting

Part Time vs. Full Time Employment

Calendar Year	Graduates Employed in the Field 20-29 Hours/Week	Graduates Employed in the Field at least 30 Hours/Week	Total Graduates Employed in the Field
2019	3	4	7
2018	1	5	7

Single Position v. Concurrent Aggregated Position

Calendar Year	Graduates Employed in the Field in a Single Position	Graduates Employed in the Field in Concurrent Aggregated Positions	Total Graduates Employed in the Field
2019	7	0	7
2018	4	1	7



Self Employed/Freelance Positions

Calendar Year	Graduates Employed who are Self-Employed or Working Freelance	Total Graduates Employed in the Field
2019	2	7
2018	2	7

Institutional Employment

Calendar Year	Graduates Employed in the Field who are Employed by the Institution, and Employer Owned by the Institution, or an Employer who Shares Ownership with the Institution	Total Graduates Employed in the Field
2019	0	7
2018	0	7

Student Initials:_	Date:			
Initial only after y	ou have had sufficient	time to read and	understand t	he information

License Examination Passage Rates

Calendar Year	Number of Graduates in Calendar Year	Number of Graduates Taking the Exam	Number Who Passed First Available Exam	Number Who Failed First Available Exam	Passage Rate
2019	n/a	n/a	n/a	n/a	n/a
2018	n/a	n/a	n/a	n/a	n/a

^{*}There is no State License required for our program.

Student Initials:	Date:		
Initial only after vo	ou have had sufficient tir	ne to read and unders	stand the information



Salary and Wage Information

Includes data for the two calendar years prior to reporting

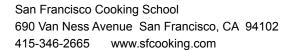
Annual Salary and Wages Reported for Graduates Employed in the Field

Calendar Year	Graduates Available for Employment	Graduates Employed in the Field	\$5,000 or less	. ,	\$10,001- \$15,000	\$15,001- \$20,000	\$20,001- \$25,000
2019	17	7	1	0	1	1	1
2018	13	7	1	0	1	0	0

Calenda r Year	\$20,001- \$25,000	\$25,001- \$30,000	\$30,001- \$35,000	\$35,001- \$40,000	\$40,001- \$45,000	\$45,001- \$50,000	No Salary Information Reported
2019	1	2	0	1	0	0	0
2018	0	1	2	0	1	1	0

A list of sources used to	o substantiate salary disclosures is available from the school. I	Γο obtain
this list, please contact	SFCS Student Services .	
Student Initials:	Date:	

Initial only after you have had sufficient time to read and understand the information





Cost of Educational Program

Total charges for the culinary program for students completing on time in 2019: <u>\$29,875.00</u> Total charges may be higher for students that do not complete on time.
Total charges for the culinary program for students completing on time in 2018: <u>\$29,875.00</u> Total charges may be higher for students that do not complete on time.
Student Initials: Date: Initial only after you have had sufficient time to read and understand the information



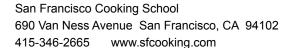
Federal Student Loan Debt

institution does not meet the U.S. Department students to participate in federal student aid pr	of Education criteria that would allow its
Student Initials: Date: Initial only after you have had sufficient time to	read and understand the information
This fact sheet is filed with the Bureau of Priva information you may have relating to completion this fact sheet contains the information as calc	•
Any questions a student may have regarding the answered by the institution may be directed to at 1747 N. Market Blvd, Suite 225, Sacramento telephone number (888) 370-7589 or by fax (9	the Bureau of Private Postsecondary Education o, CA 95834, www.bppe.ca.gov, toll-free
Student Name (Print)	-
Student Name (Signature)	Date
School Official	Date



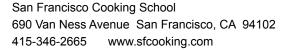
Definitions

- "Number of Students Who Began Program" means the number of students who began the
 program who are scheduled to complete the program within 100% of the published
 program length within the reporting calendar year, and includes all the students who
 remained enrolled after their cancellation period.
- "Students available for graduation" is the number of students who began program minus the number of students who have died, been incarcerated, or been called to active military duty.
- "Number of On Time Graduates" is the number of students who completed the program within 100% of the published program length within the reporting calendar year.
- "On Time Completion Rate" is the number of on time graduates divided by the number of students available for graduation.
- "150% Graduates" is the number of students who completed within 150% of the program length (includes on time graduates).
- "150% Completion Rate" is the number of students who completed the program in the reported calendar year within 150% of the published program length, including on-time graduates divided by the number of students available for graduation.
- "Graduates available for employment" means the number of graduates minus the number of graduates unavailable for employment.
- "Graduates unavailable for employment" means the graduates who, after graduation, die, become incarcerated, are called to active military duty, are international students that leave the United States or do not have a visa allowing employment in the United States, or are continuing their education in an accredited or bureau-approved postsecondary institution.
- "Graduates employed in the field" means graduates who beginning within six months after a student completes the applicable educational program are gainfully employed, whose employment has been reported, and for whom the institution has documented verification of employment. For occupations for which the state requires passing an examination, the six months period begins after the announcement of the examination results for the first examination available after a student completes an applicable educational program.
- "Placement Rate Employed in the Field" is calculated by dividing the number of graduates gainfully employed in the field by the number of graduates available for employment.
- "Number of Graduates Taking Exam" is the number of graduates who took the first available exam in the reported calendar year.





- "First Available Exam Date" is the date for the first available exam after a student completed a program.
- "Passage Rate" is calculated by dividing the number of graduates who passed the exam by the number of graduates who took the reported licensing exam.
- "Number Who Passed First Available Exam" is the number of graduates who took and passed the first available licensing exam after completing the program.
- "Salary" is as reported by graduate or graduates employer
- "No Salary Information Reported" is the number of graduates for whom, after making reasonable attempts, the school was not able to obtain any salary information





STUDENT'S RIGHT TO CANCEL

Should you cancel this enrollment agreement, you are eligible for a full refund, minus your \$50 non-refundable application fee, up to the first day of school, or the 7th day after you sign this agreement, whichever is later. The cancellation request must be submitted to the school's director in writing and approved. The School is required to issue the refund within 45 days of the request being accepted.

If you are requesting to withdraw from the program after it has started, or a withdrawal is caused by you violating conduct as per the handbook, you will be returned any unearned charges by receiving a prorated refund based on a calculated cost per day of your program, minus the \$50 fee, provided this withdrawal happens no later than 60% into your program. After 60% of the program is complete, tuition is considered "earned" and no refund is allowed.

For your program, the final date for a withdrawal-based refund is the end of week 10 for full-time programs and end of week 20 for part-time programs.

Should you request a refund due to cancellation of this agreement or withdrawal from the program, you must submit the request in writing to the Director of the school and any refund requests will be replied to within seven business days.

Loans

If you obtain a loan to pay for this educational program, you have the responsibility to repay the full amount of the loan plus interest, less the amount of any refund.

Should you default on a federal or state loan, both of the following may occur:

- 1. The federal or state government or a loan guarantee agency may take action against you, including applying any income tax refund to which the person is entitled to reduce the balance owed on a loan.
- 2. You may not be eligible for any other federal student financial aid at another institution or other government financial assistance until the loan is repaid.



School Performance Fact Sheet Calendar Years 2018 and 2019 Culinary Arts Programs - Full Time (6 mos.) and Part Time (12 mos.)

On Time Completion (Graduation) Rates

Includes data for the two calendar years prior to reporting

Calendar Year	Number of Students who Began Program	Students Available for Graduation	On Time Graduates	On Time Completion Rate
2019	38	38	32	84%
2018	44	43	37	86%

Student Initials:_	Date:	<u> </u>
Initial only after y	ou have had sufficient t	time to read and understand the information

Students Completing Within 150% of the Published Program Length

Includes data for the two calendar years prior to reporting

Calendar Year	Number of Students who Began Program	Students Available for Graduation	150% Graduates	150% Time Completion Rate
2019	38	38	33	87%
2018	44	43	41	95%

L L	_	_		
Student Initials:	Date:			
Initial only after you have h	ad sufficient time	e to read and ເ	understand the in	formation



Job Placement Rates

Includes data for the two calendar years prior to reporting

Calendar Year	Number of Students who Began Program	Number of Graduates	Graduates Available for Employment	Graduates Employed in the Field	Placement Rate Employed in the Field
2019	38	33	29	8	27.5%
2018	44	41	40	21	53%

You may obtain a list of the employment positions determined to be in the field for a student received education and training. To obtain this list, please contact SFCS Student Services by emailing admissions@sfcooking.com

Gainfully Employed Categories

Includes data for the two calendar years prior to reporting

Part Time vs. Full Time Employment

Calendar Year	Graduates Employed in the Field 20-29 Hours/Week	Graduates Employed in the Field at least 30 Hours/Week	Total Graduates Employed in the Field
2019	2	6	8
2018	1	15	21

Single Position v. Concurrent Aggregated Position

Calendar Year	Graduates Employed in the Field in a Single Position	Graduates Employed in the Field in Concurrent Aggregated Positions	Total Graduates Employed in the Field
2019	8	0	8
2018	16	1	21



Self Employed/Freelance Positions

Calendar Year	Graduates Employed who are Self-Employed or Working Freelance	Total Graduates Employed in the Field		
2019	2	8		
2018	4	21		

Institutional Employment

Calendar Year	Graduates Employed in the Field who are Employed by the Institution, and Employer Owned by the Institution, or an Employer who Shares Ownership with the Institution	Total Graduates Employed in the Field	
2019	0	8	
2018	0	21	

Student Initials:_	Date:	_		
Initial only after y	ou have had sufficient ti	me to read and u	inderstand the in	nformation

License Examination Passage Rates

Calendar Year	Number of Graduates in Calendar Year	Number of Graduates Taking the Exam	Number Who Passed First Available Exam	Number Who Failed First Available Exam	Passage Rate
2019	n/a	n/a	n/a	n/a	n/a
2018	n/a	n/a	n/a	n/a	n/a

^{*}There is no State License required for our program.

Student Initials:	Date:	-		
Initial only after yo	ou have had sufficient tir	me to read and	understand t	he information



Salary and Wage Information

Includes data for the two calendar years prior to reporting

Annual Salary and Wages Reported for Graduates Employed in the Field

Calendar Year	Graduates Available for Employment	Graduates Employed in the Field	\$5,000 or less	\$10,001- \$15,000	\$15,001- \$20,000	\$20,001- \$25,000	\$25,001- \$30,000
2019	29	8	0	0	0	0	1
2018	40	21	4	1	0	0	1

\$30,001- \$35,000	\$35,001- \$40,000	\$40,001- \$45,000	\$45,001- \$50,000	\$50,001- \$55,000	\$55,001- \$60,000	\$60,001- \$65,000	Over \$100,000	No Salary Info. Reported
1	2	0	0	1	1	0	2	0
3	7	1	1	2	0	1	0	0

A list of sources used	l to substantiate s	alary disclosures is available from the school.	To obtain
this list, please conta	ct SFCS Student	Services.	
Student Initials:	Date:		
Initial only after you h	nave had sufficient	t time to read and understand the information	

Cost of Educational Program

Total charges for the culinary program for students completing on time in 2019: <u>\$29,875.00</u>. Total charges may be higher for students that do not complete on time.

Total charges for the culinary program for students completing on time in 2018: \$29,875.00. Total charges may be higher for students that do not complete on time.




Student I	nitials:_		Date:					
Initial only	y after y	you have	had sufficie	ent time to	read and	understand	the infor	mation



Federal Student Loan Debt

	o, CA umber (888) 370-7589 or by fax (916) 263-1897
	the Bureau of Private Postsecondary Education
this fact sheet contains the information as calc Any questions a student may have regarding to	·
information you may have relating to completion	•
Student Initials: Date: Initial only after you have had sufficient time to	read and understand the information
institution does not meet the U.S. Department students to participate in federal student aid pr	of Education criteria that would allow its



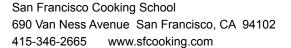


Definitions

- "Number of Students Who Began Program" means the number of students who began the
 program who are scheduled to complete the program within 100% of the published
 program length within the reporting calendar year, and includes all the students who
 remained enrolled after their cancellation period.
- "Students available for graduation" is the number of students who began program minus the number of students who have died, been incarcerated, or been called to active military duty.
- "Number of On Time Graduates" is the number of students who completed the program within 100% of the published program length within the reporting calendar year.
- "On Time Completion Rate" is the number of on time graduates divided by the number of students available for graduation.
- "150% Graduates" is the number of students who completed within 150% of the program length (includes on time graduates).
- "150% Completion Rate" is the number of students who completed the program in the reported calendar year within 150% of the published program length, including on-time graduates divided by the number of students available for graduation.
- "Graduates available for employment" means the number of graduates minus the number of graduates unavailable for employment.
- "Graduates unavailable for employment" means the graduates who, after graduation, die, become incarcerated, are called to active military duty, are international students that leave the United States or do not have a visa allowing employment in the United States, or are continuing their education in an accredited or bureau-approved postsecondary institution.
- "Graduates employed in the field" means graduates who beginning within six months after a student completes the applicable educational program are gainfully employed, whose employment has been reported, and for whom the institution has documented verification of employment. For occupations for which the state requires passing an examination, the six months period begins after the announcement of the examination results for the first examination available after a student completes an applicable educational program.
- "Placement Rate Employed in the Field" is calculated by dividing the number of graduates gainfully employed in the field by the number of graduates available for employment.
- "Number of Graduates Taking Exam" is the number of graduates who took the first available exam in the reported calendar year.
- "First Available Exam Date" is the date for the first available exam after a student completed a program.



- "Passage Rate" is calculated by dividing the number of graduates who passed the exam by the number of graduates who took the reported licensing exam.
- "Number Who Passed First Available Exam" is the number of graduates who took and passed the first available licensing exam after completing the program.
- "Salary" is as reported by graduate or graduates employer
- "No Salary Information Reported" is the number of graduates for whom, after making reasonable attempts, the school was not able to obtain any salary information





STUDENT'S RIGHT TO CANCEL

Should you cancel this enrollment agreement, you are eligible for a full refund, minus your \$50 non-refundable application fee, up to the first day of school, or the 7th day after you sign this agreement, whichever is later. The cancellation request must be submitted to the school's director in writing and approved. The School is required to issue the refund within 45 days of the request being accepted.

If you are requesting to withdraw from the program after it has started, or a withdrawal is caused by you violating conduct as per the handbook, you will be returned any unearned charges by receiving a prorated refund based on a calculated cost per day of your program, minus the \$50 fee, provided this withdrawal happens no later than 60% into your program. After 60% of the program is complete, tuition is considered "earned" and no refund is allowed.

For your program, the final date for a withdrawal-based refund is the end of week 10 for full-time programs and end of week 20 for part-time programs.

Should you request a refund due to cancellation of this agreement or withdrawal from the program, you must submit the request in writing to the Director of the school and any refund requests will be replied to within seven business days.

Loans

If you obtain a loan to pay for this educational program, you have the responsibility to repay the full amount of the loan plus interest, less the amount of any refund.

Should you default on a federal or state loan, both of the following may occur:

- 1. The federal or state government or a loan guarantee agency may take action against you, including applying any income tax refund to which the person is entitled to reduce the balance owed on a loan.
- 2. You may not be eligible for any other federal student financial aid at another institution or other government financial assistance until the loan is repaid.



School Performance Fact Sheet Calendar Years 2018 and 2019 Culinary Arts Programs - Full Time (6 mos.) and Part Time (12 mos.)

On Time Completion (Graduation) Rates

Includes data for the two calendar years prior to reporting

Calendar Year	Number of Students who Began Program	Students Available for Graduation	On Time Graduates	On Time Completion Rate	
2019	38	38	32	84%	
2018	44	43	37	86%	

Student Initials:	Date:			
Initial only after you	u have had sufficient	time to read and	understand the	information

Students Completing Within 150% of the Published Program Length

Includes data for the two calendar years prior to reporting

Calendar Year	Number of Students who Began Program	Students Available for Graduation	150% Graduates	150% Time Completion Rate	
2019	38	38	33	87%	
2018	44	43	41	95%	

L						
,	Student Initia	als:	Date:			
	Initial only af	fter you have	had sut	fficient time to read a	and understand the in	formation



Job Placement Rates

Includes data for the two calendar years prior to reporting

Calendar Year	Number of Students who Began Program	Number of Graduates	Graduates Available for Employment	Graduates Employed in the Field	Placement Rate Employed in the Field
2019	38	33	29	8	27.5%
2018	44	41	40	21	53%

You may obtain a list of the employment positions determined to be in the field for a student received education and training. To obtain this list, please contact SFCS Student Services by emailing admissions@sfcooking.com

Gainfully Employed Categories

Includes data for the two calendar years prior to reporting

Part Time vs. Full Time Employment

Calendar Year	Graduates Employed in the Field 20-29 Hours/Week	Graduates Employed in the Field at least 30 Hours/Week	Total Graduates Employed in the Field	
2019	2	6	8	
2018	1	15	21	

Single Position v. Concurrent Aggregated Position

Calendar Year	Graduates Employed in the Field in a Single Position	Graduates Employed in the Field in Concurrent Aggregated Positions	Total Graduates Employed in the Field	
2019	8	0	8	
2018	16	1	21	



Self Employed/Freelance Positions

Calendar Year	Graduates Employed who are Self-Employed or Working Freelance	Total Graduates Employed in the Field		
2019	2	8		
2018	4	21		

Institutional Employment

Calendar Year	Graduates Employed in the Field who are Employed by the Institution, and Employer Owned by the Institution, or an Employer who Shares Ownership with the Institution	Total Graduates Employed in the Field	
2019	0	8	
2018	0	21	

Student Initials	:	Date:			
Initial only after	you have ha	ad sufficient time	to read and	understand tl	ne information

License Examination Passage Rates

Calendar Year	Number of Graduates in Calendar Year	Number of Graduates Taking the Exam Number Wh Passed Firs Available Exam		Number Who Failed First Available Exam	Passage Rate
2019	n/a	n/a	n/a	n/a	n/a
2018	n/a	n/a	n/a	n/a	n/a

^{*}There is no State License required for our program.

Student Initials:_	Date:			
Initial only after y	ou have had sufficient tin	e to read and	understand	the information



Salary and Wage Information

Includes data for the two calendar years prior to reporting


Annual Salary and Wages Reported for Graduates Employed in the Field

Calendar Year	Graduates Available for Employment	Graduates Employed in the Field	\$5,000 or less	\$10,001- \$15,000	\$15,001- \$20,000	\$20,001- \$25,000	\$25,001- \$30,000
2019	29	8	0	0	0	0	1
2018	40	21	4	1	0	0	1

\$30,001- \$35,000	\$35,001- \$40,000	\$40,001- \$45,000	\$45,001- \$50,000	\$50,001- \$55,000	\$55,001- \$60,000	. ,	Over \$100,000	No Salary Info. Reported
1	2	0	0	1	1	0	2	0
3	7	1	1	2	0	1	0	0

A list of sources used to su	ibstantiate salary disclosures is available from the school.	To obtain
this list, please contact SF	CS Student Services.	
Student Initials:	Date:	

Initial only after you have had sufficient time to read and understand the information





Cost of Educational Program

Total charges for the culinary program for students completing on time in 2019: \$29,875.00 Total charges may be higher for students that do not complete on time.
Total charges for the culinary program for students completing on time in 2018: <u>\$29,875.00</u> Total charges may be higher for students that do not complete on time.
Student Initials: Date: Initial only after you have had sufficient time to read and understand the information



Federal Student Loan Debt


institution does not meet the U.S. Department students to participate in federal student aid pr	of Education criteria that would allow its
Student Initials: Date: Initial only after you have had sufficient time to	read and understand the information
This fact sheet is filed with the Bureau of Priva information you may have relating to completion this fact sheet contains the information as calculated as the contains the contai	•
at 1747 N. Market Blvd, Suite 225, Sacrament	the Bureau of Private Postsecondary Education
Student Name (Print)	-
Student Name (Signature)	- Date
School Official	 Date






Definitions

- "Number of Students Who Began Program" means the number of students who began the
 program who are scheduled to complete the program within 100% of the published
 program length within the reporting calendar year, and includes all the students who
 remained enrolled after their cancellation period.
- "Students available for graduation" is the number of students who began program minus the number of students who have died, been incarcerated, or been called to active military duty.
- "Number of On Time Graduates" is the number of students who completed the program within 100% of the published program length within the reporting calendar year.
- "On Time Completion Rate" is the number of on time graduates divided by the number of students available for graduation.
- "150% Graduates" is the number of students who completed within 150% of the program length (includes on time graduates).
- "150% Completion Rate" is the number of students who completed the program in the reported calendar year within 150% of the published program length, including on-time graduates divided by the number of students available for graduation.
- "Graduates available for employment" means the number of graduates minus the number of graduates unavailable for employment.
- "Graduates unavailable for employment" means the graduates who, after graduation, die, become incarcerated, are called to active military duty, are international students that leave the United States or do not have a visa allowing employment in the United States, or are continuing their education in an accredited or bureau-approved postsecondary institution.
- "Graduates employed in the field" means graduates who beginning within six months after a student completes the applicable educational program are gainfully employed, whose employment has been reported, and for whom the institution has documented verification of employment. For occupations for which the state requires passing an examination, the six months period begins after the announcement of the examination results for the first examination available after a student completes an applicable educational program.
- "Placement Rate Employed in the Field" is calculated by dividing the number of graduates gainfully employed in the field by the number of graduates available for employment.
- "Number of Graduates Taking Exam" is the number of graduates who took the first available exam in the reported calendar year.





- "First Available Exam Date" is the date for the first available exam after a student completed a program.
- "Passage Rate" is calculated by dividing the number of graduates who passed the exam by the number of graduates who took the reported licensing exam.
- "Number Who Passed First Available Exam" is the number of graduates who took and passed the first available licensing exam after completing the program.
- "Salary" is as reported by graduate or graduates employer
- "No Salary Information Reported" is the number of graduates for whom, after making reasonable attempts, the school was not able to obtain any salary information





STUDENT'S RIGHT TO CANCEL

Should you cancel this enrollment agreement, you are eligible for a full refund, minus your \$50 non-refundable application fee, up to the first day of school, or the 7th day after you sign this agreement, whichever is later. The cancellation request must be submitted to the school's director in writing and approved. The School is required to issue the refund within 45 days of the request being accepted.

If you are requesting to withdraw from the program after it has started, or a withdrawal is caused by you violating conduct as per the handbook, you will be returned any unearned charges by receiving a prorated refund based on a calculated cost per day of your program, minus the \$50 fee, provided this withdrawal happens no later than 60% into your program. After 60% of the program is complete, tuition is considered "earned" and no refund is allowed.

For your program, the final date for a withdrawal-based refund is the end of week 10 for full-time programs and end of week 20 for part-time programs.

Should you request a refund due to cancellation of this agreement or withdrawal from the program, you must submit the request in writing to the Director of the school and any refund requests will be replied to within seven business days.

Loans

If you obtain a loan to pay for this educational program, you have the responsibility to repay the full amount of the loan plus interest, less the amount of any refund.

Should you default on a federal or state loan, both of the following may occur:

- 1. The federal or state government or a loan guarantee agency may take action against you, including applying any income tax refund to which the person is entitled to reduce the balance owed on a loan.
- 2. You may not be eligible for any other federal student financial aid at another institution or other government financial assistance until the loan is repaid.