

888-531-8378

School Performance Fact Sheet Calendar Years 2018 & 2019

Certified Phlebotomy Technician - 80 Hours

On-Time Completion Rates – Graduation Rates

(includes data for the two calendar years prior to reporting)

Calendar Year	Number of Students Who Began Program	Students Available for Graduation	Number of On-Time Graduates	On-Time Completion Rate
2018	547	547	309	56%
2019	508	508	245	48%

Student's Initials:	Date:			
Initial only after you	have had sufficient t	ime to read and	understand th	e information.

Job Placement Rates (includes data for the two calendar years prior to reporting)

Calendar	Number of	Number	Graduates	Graduates	Placement
Year	Students	of	Available for	Employed	Rate %
	Who	Graduates	Employment	in the	Employed in
	Began			Field	the Field
	Program				
2018	547	391	256	0	0
2019	508	262	186	37	20

You may obtain from the institution a list of the employment positions determined to be the field for which a student received education and training by emailing info@phlebotomyusa.com

Gainfully Employed Categories

(includes data for the two calendar years prior to reporting)

Part Time vs Full Time Employment

Calendar Year	Graduate Employed in the field 20-29 hours per week	Graduate Employed in the field at least 30 hours per week	Total Graduates Employed in the field
2018	0	0	0
2019	7	30	37

Single Position vs. Concurrent Aggregated Position

Calendar Year	Graduate Employed in the field in a single position	Graduate Employed in the field in concurrent aggregated positions	Total Graduates Employed in the field
2018	0	0	0
2019	37	0	37

Self Employed / Freelance Positions

Calendar Year	Graduate Employed in the field in a single position	Total Graduates Employed in the field
2018	0	0
2019	0	37



888-531-8378

Institutional Employment

Calendar Year	Graduates employed in the field who are employed by the institution, an employer owned by the institution, or an employer who shares ownership with the institution.	Total Graduates Employed in the field
2018	0	0
2019	0	37

Student's Initials	s:Date	:		
Initial only after y	you have had suff	icient time to read and	understand th	e information.

License Examination Passage Rates

(continually administered examinations)

Calendar Year	Number of Graduates in Calendar Year	Number of Graduates Taking the Exam	Number who passed the first available exam	Number who failed the first available exam	Passage Rate
Jan – Dec 2018	391	391	391	0	100%
Jan – Dec 2019	319	319	319	0	100%

	Jan	D00 2010	0.10	0.0	0.10		10070	
			n passage data is lect data from # gra		om the state agend	cy administering	the examina	ation
S	Student's	s Initials:	Date:		_			
lı	nitial on	ly after you h	ave had sufficient t	ime to read and	l understand the ir	nformation.		



888-531-8378

Salary and Wage Information

(includes data for the two calendar years prior to reporting)

		Annual Salary and Wages Reported Graduates Employed								
					in	the F	ield			
	to	\$ 25,000 to 30,000	\$ 30,000 to 35,000	to	to	to	\$ 50,000 to 55,000	\$ 55,000 to 60,000	to	
2018	0	0	0	0	0	0	0	0	0	0
2019	10	8	8	6	2	1	1	0	0	1

Student's Initials:______Date: _____

Initial only after you have had sufficient time to read and understand the information.

14258 Beach Blvd Westminster, California 92683

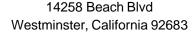


www.PhlebotomyUSA.com

888-531-8378

Cost of Educational Program

Total charges for the program for students co Additional charges may be incurred if the pro	ompleting on-time in 2018 - \$1,595 & 2019 - \$1,795. Ogram is not completed on-time.		
Student's Initials:Date:			
Initial only after you have had sufficient time t	o read and understand the information.		
<u>Federal</u>	Student Loan Debt		
does not meet the U.S. Department of Educa	are not eligible for federal student loans. This institution ation criteria that would allow its students to participate in tudent aid programs.		
Student's Initials:Date:			
Initial only after you have had sufficient time t	o read and understand the information.		
information you may have relating to comple	r Private Postsecondary Education. Regardless of any etion rates, placement rates, starting salaries, or license the information as calculated pursuant to state law.		
by the institution may be directed to the B	this fact sheet that have not been satisfactorily answered ureau for Private Postsecondary Education at 1747 N. 334, www.bppe.ca.gov, toll-free telephone number (888)		
Student Name - Print			
Student Signature Date			
School Official	Date		

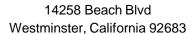




888-531-8378

Definitions

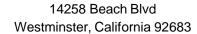
- "Number of Students Who Began the Program" means the number of students who began a
 program who were scheduled to complete the program within 100% of the published program
 length within the reporting calendar year and excludes all students who cancelled during the
 cancellation period.
- "Students Available for Graduation" is the number of students who began the program minus the number of students who have died, been incarcerated, or been called to active military duty.
- "Number of On-time Graduates" is the number of students who completed the program within 100% of the published program length within the reporting calendar year.
- "On-time Completion Rate" is the number of on-time graduates divided by the number of students available for graduation.
- "150% Graduates" is the number of students who completed the program within 150% of the program length (includes on-time graduates).
- "150% Completion Rate" is the number of students who completed the program in the reported calendar year within 150% of the published program length, including on-time graduates, divided by the number of students available for graduation.
- "Graduates Available for Employment" means the number of graduates minus the number of graduates unavailable for employment.
- "Graduates Unavailable for Employment" means the graduates who, after graduation, die, become incarcerated, are called to active military duty, are international students that leave the United States or do not have a visa allowing employment in the United States, or are continuing their education in an accredited or bureau-approved postsecondary institution.
- "Graduates Employed in the Field" means graduates who beginning within six months after a student completes the applicable educational program are gainfully employed, whose employment has been reported, and for whom the institution has documented verification of employment. For occupations for which the state requires passing an examination, the six months period begins after the announcement of the examination results for the first examination available after a student completes an applicable educational program.





888-531-8378

- "Placement Rate Employed in the Field" is calculated by dividing the number of graduates gainfully employed in the field by the number of graduates available for employment.
- "Number of Graduates Taking Exam" is the number of graduates who took the first available exam in the reported calendar year.
- "First Available Exam Date" is the date for the first available exam after a student completed a program.
- "Passage Rate" is calculated by dividing the number of graduates who passed the exam by the number of graduates who took the reported licensing exam.
- "Number Who Passed First Available Exam" is the number of graduates who took and passed the first available licensing exam after completing the program.
- "Salary" is as reported by graduate or graduate's employer.
- "No Salary Information Reported" is the number of graduates for whom, after making reasonable attempts, the school was not able to obtain salary information.





888-531-8378

Student's Right To Cancel

You are entitled to receive this refund of tuition paid through attendance at the first day of class, or the seventh calendar day after enrollment, whichever is later. You as the student have the right to cancel attendance at Phlebotomy Training Specialists and obtain a refund of your tuition, minus the \$250 deposit fee. You may obtain a refund of charges as outlined in the Enrollment Agreement by notifying the corporate office of Phlebotomy Training Specialists in writing at 247 South Millpond Dr Suite 600 Lehi Utah 84043 or by email info@phlebotomyusa.com.

Student's Initials:_____Date: _____ Initial only after you have had sufficient time to read and understand the information.





School Performance Fact Sheet Calendar Years 2018 & 2019

<u>Certified Phlebotomy Technician – 80 Hours</u>

On-Time Completion Rates – Graduation Rates

(includes data for the two calendar years prior to reporting)

Calendar Year	Number of Students Who Began Program	Students Available for Graduation	Number of On-Time Graduates	On-Time Completion Rate
2018	116	116	68	56%
2019	220	220	115	52%

Student's Initials	:Date:		·	
Initial only after y	ou have had sufficien	t time to read and	understand the	information.

Job Placement Rates (includes data for the two calendar years prior to reporting)

Calendar	Number of	Number	Graduates	Graduates	Placement
Year	Students	of	Available for	Employed	Rate %
	Who	Graduates	Employment	in the	Employed in
	Began			Field	the Field
	Program				
2018	116	68	49	0	0
2019	220	125	106	14	13

You may obtain from the institution a list of the employment positions determined to be the field for which a student received education and training by emailing info@phlebotomyusa.com

Gainfully Employed Categories

(includes data for the two calendar years prior to reporting)

Part Time vs Full Time Employment

Calendar Year	Graduate Employed in the field 20-29 hours per week	Graduate Employed in the field at least 30 hours per week	Total Graduates Employed in the field
2018	0	0	0
2019	3	11	14

Single Position vs. Concurrent Aggregated Position

Calendar Year	Graduate Employed in the field in a single position	Graduate Employed in the field in concurrent aggregated positions	Total Graduates Employed in the field
2018	0	0	0
2019	14	0	14

Self Employed / Freelance Positions

Calendar Year	Graduate Employed in the field in a single position	Total Graduates Employed in the field
2018	0	0
2019	0	14



Institutional Employment

Calendar Year	Graduates employed in the field who are employed by the institution, an employer owned by the institution, or an employer who shares ownership with the institution.	Total Graduates Employed in the field
2018	0	0
2019	0	14

Student's Initials:	_Date:	
Initial only after you have h	ad sufficient time to read and	understand the information.

License Examination Passage Rates

(continually administered examinations)

Calendar Year	Number of Graduates in Calendar Year	Number of Graduates Taking the Exam	Number who passed the first available exam	Number who failed the first available exam	Passage Rate
Jan – Dec 2018	68	68	68	0	100%
Jan – Dec 2019	119	119	119	0	100%

Licensure examinatio We are unable to coll			om the state agend	cy administering	the examinat	iion
Student's Initials:	Date:		_			
Initial only after you ha	ave had sufficient t	ime to read and	understand the in	nformation.		



Salary and Wage Information

(includes data for the two calendar years prior to reporting)

	Annual Salary and Wages Reported Graduates Employed									
					in	the F	ield			
	\$ 20,000 to 25,000	to	\$ 30,000 to 35,000	to	\$ 40,000 to 45,000	to	\$ 50,000 to 55,000	\$ 55,000 to 60,000	to	
2018	0	0	0	0	0	0	0	0	0	0
2019	4	2	2	0	2	2	1	0	1	0

Student's Initials	:Da	te:			
Initial only after v	ou have had s	ufficient time to rea	ad and und	derstand the ir	nformation.





Cost of Educational Program

Additional charges may be incurred if the program	ram is not completed on-time.
Student's Initials:Date: Initial only after you have had sufficient time to	read and understand the information.
Students of Phlebotomy Training Specialists a does not meet the U.S. Department of Education	re not eligible for federal student loans. This institution on criteria that would allow its students to participate in dent aid programs.
Student's Initials:Date: Initial only after you have had sufficient time to	read and understand the information.
information you may have relating to completi	Private Postsecondary Education. Regardless of any on rates, placement rates, starting salaries, or license e information as calculated pursuant to state law.
by the institution may be directed to the Bur	nis fact sheet that have not been satisfactorily answered reau for Private Postsecondary Education at 1747 N. 4, www.bppe.ca.gov, toll-free telephone number (888)
Student Name - Print	
Student Signature	Date
School Official	Date



Definitions

- "Number of Students Who Began the Program" means the number of students who began a
 program who were scheduled to complete the program within 100% of the published program
 length within the reporting calendar year and excludes all students who cancelled during the
 cancellation period.
- "Students Available for Graduation" is the number of students who began the program minus the number of students who have died, been incarcerated, or been called to active military duty.
- "Number of On-time Graduates" is the number of students who completed the program within 100% of the published program length within the reporting calendar year.
- "On-time Completion Rate" is the number of on-time graduates divided by the number of students available for graduation.
- "150% Graduates" is the number of students who completed the program within 150% of the program length (includes on-time graduates).
- "150% Completion Rate" is the number of students who completed the program in the reported calendar year within 150% of the published program length, including on-time graduates, divided by the number of students available for graduation.
- "Graduates Available for Employment" means the number of graduates minus the number of graduates unavailable for employment.
- "Graduates Unavailable for Employment" means the graduates who, after graduation, die, become incarcerated, are called to active military duty, are international students that leave the United States or do not have a visa allowing employment in the United States, or are continuing their education in an accredited or bureau-approved postsecondary institution.
- "Graduates Employed in the Field" means graduates who beginning within six months after a student completes the applicable educational program are gainfully employed, whose employment has been reported, and for whom the institution has documented verification of employment. For occupations for which the state requires passing an examination, the six months period begins after the announcement of the examination results for the first examination available after a student completes an applicable educational program.





- "Placement Rate Employed in the Field" is calculated by dividing the number of graduates gainfully employed in the field by the number of graduates available for employment.
- "Number of Graduates Taking Exam" is the number of graduates who took the first available exam in the reported calendar year.
- "First Available Exam Date" is the date for the first available exam after a student completed a program.
- "Passage Rate" is calculated by dividing the number of graduates who passed the exam by the number of graduates who took the reported licensing exam.
- "Number Who Passed First Available Exam" is the number of graduates who took and passed the first available licensing exam after completing the program.
- "Salary" is as reported by graduate or graduate's employer.
- "No Salary Information Reported" is the number of graduates for whom, after making reasonable attempts, the school was not able to obtain salary information.







Student's Right To Cancel

You are entitled to receive this refund of tuition paid through attendance at the first day of class, or the seventh calendar day after enrollment, whichever is later. You as the student have the right to cancel attendance at Phlebotomy Training Specialists and obtain a refund of your tuition, minus the \$250 deposit fee. You may obtain a refund of charges as outlined in the Enrollment Agreement by notifying the corporate office of Phlebotomy Training Specialists in writing at 247 South Millpond Dr Suite 600 Lehi Utah 84043 or by email

info@phlebotomvusa.com.

Student's Initials:	Date:			
Initial only after ye	ou have had sufficient	time to read and	understand	the information.



888-531-8378

School Performance Fact Sheet Calendar Years 2018 & 2019

Certified Phlebotomy Technician – 80 Hours

On-Time Completion Rates – Graduation Rates

(includes data for the two calendar years prior to reporting)

Calendar Year	Number of Students Who Began Program	Students Available for Graduation	Number of On-Time Graduates	On-Time Completion Rate
2018	155	155	70	45%
2019	304	304	151	50%

Student's	Initials	S:	D	ate:								
Initial only	y after y	you hav	e had	sufficier	nt time	to read	and	underst	and th	ne info	ormati	on.

Job Placement Rates (includes data for the two calendar years prior to reporting)

Calenda	Number of	Number	Graduates	Graduates	Placement
Year	Students	of	Available for	Employed	Rate %
	Who	Graduates	Employment	in the	Employed in
	Began			Field	the Field
	Program				
2018	155	122	99	0	0
2019	304	168	128	13	10

You may obtain from the institution a list of the employment positions determined to be the field for which a student received education and training by emailing info@phlebotomyusa.com

Gainfully Employed Categories

(includes data for the two calendar years prior to reporting)

Part Time vs Full Time Employment

Calendar Year	Graduate Employed in the field 20-29 hours per week	Graduate Employed in the field at least 30 hours per week	Total Graduates Employed in the field
2018	0	0	0
2019	2	11	13

Single Position vs. Concurrent Aggregated Position

Calendar Year	Graduate Employed in the field in a single position	Graduate Employed in the field in concurrent aggregated positions	Total Graduates Employed in the field
2018	0	0	0
2019	13	0	13

Self Employed / Freelance Positions

Calendar Year	Graduate Employed in the field in a single position	Total Graduates Employed in the field
2018	0	0
2019	0	13



888-531-8378

Institutional Employment

Calendar Year	Graduates employed in the field who are employed by the institution, an employer owned by the institution, or an employer who shares ownership with the institution.	Total Graduates Employed in the field
2018	0	0
2019	0	13

Student's Initials	s:Date:		•
nitial only after	you have had sufficien	t time to read and	understand the information.

License Examination Passage Rates

(continually administered examinations)

Calendar Year	Number of Graduates in Calendar Year	Number of Graduates Taking the Exam	Number who passed the first available exam	Number who failed the first available exam	Passage Rate
Jan – Dec 2018	122	122	122	0	100%
Jan – Dec 2019	168	168	168	0	100%

Licensure examination We are unable to collec		not available from the state agency administering the examinatior duates.
Student's Initials:	Date:	
Initial only after you hav	e had sufficient ti	ime to read and understand the information.



888-531-8378

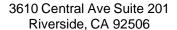
Salary and Wage Information

(includes data for the two calendar years prior to reporting)

		Annual Salary and Wages Reported Graduates Employed								
					in	the F	ield			
	\$ 20,000 to 25,000	\$ 25,000 to 30,000	\$ 30,000 to 35,000	to	to	to	\$ 50,000 to 55,000	\$ 55,000 to 60,000	\$ 60,000 to 65,000	
2018	0	0	0	0	0	0	0	0	0	0
2019	4	1	2	4	0	1	0	0	0	1

Student's Initials: Date:

Initial only after you have had sufficient time to read and understand the information.





370-7589 or by fax at (916) 263-1897.

Student Name - Print

Student Signature

School Official

www.PhlebotomyUSA.com

888-531-8378

Total charges for the program for students completing on-time in 2018 - \$1,595 & 2019 - \$1,795. Additional charges may be incurred if the program is not completed on-time.
Student's Initials:Date:
Initial only after you have had sufficient time to read and understand the information.
Federal Student Loan Debt
Students of Phlebotomy Training Specialists are not eligible for federal student loans. This institution does not meet the U.S. Department of Education criteria that would allow its students to participate in federal student aid programs.
Student's Initials:Date:
Initial only after you have had sufficient time to read and understand the information.
This fact sheet is filed with the Bureau for Private Postsecondary Education. Regardless of any information you may have relating to completion rates, placement rates, starting salaries, or license exam passage rates, this fact sheet contains the information as calculated pursuant to state law.
Any questions a student may have regarding this fact sheet that have not been satisfactorily answered

by the institution may be directed to the Bureau for Private Postsecondary Education at 1747 N. Market Blvd Suite 225 Sacramento, CA 95834, www.bppe.ca.gov, toll-free telephone number (888)

Date

Date

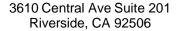
Cost of Educational Program



888-531-8378

Definitions

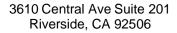
- "Number of Students Who Began the Program" means the number of students who began a
 program who were scheduled to complete the program within 100% of the published program
 length within the reporting calendar year and excludes all students who cancelled during the
 cancellation period.
- "Students Available for Graduation" is the number of students who began the program minus the number of students who have died, been incarcerated, or been called to active military duty.
- "Number of On-time Graduates" is the number of students who completed the program within 100% of the published program length within the reporting calendar year.
- "On-time Completion Rate" is the number of on-time graduates divided by the number of students available for graduation.
- "150% Graduates" is the number of students who completed the program within 150% of the program length (includes on-time graduates).
- "150% Completion Rate" is the number of students who completed the program in the reported calendar year within 150% of the published program length, including on-time graduates, divided by the number of students available for graduation.
- "Graduates Available for Employment" means the number of graduates minus the number of graduates unavailable for employment.
- "Graduates Unavailable for Employment" means the graduates who, after graduation, die, become incarcerated, are called to active military duty, are international students that leave the United States or do not have a visa allowing employment in the United States, or are continuing their education in an accredited or bureau-approved postsecondary institution.
- "Graduates Employed in the Field" means graduates who beginning within six months after a student completes the applicable educational program are gainfully employed, whose employment has been reported, and for whom the institution has documented verification of employment. For occupations for which the state requires passing an examination, the six months period begins after the announcement of the examination results for the first examination available after a student completes an applicable educational program.





888-531-8378

- "Placement Rate Employed in the Field" is calculated by dividing the number of graduates gainfully employed in the field by the number of graduates available for employment.
- "Number of Graduates Taking Exam" is the number of graduates who took the first available exam in the reported calendar year.
- "First Available Exam Date" is the date for the first available exam after a student completed a program.
- "Passage Rate" is calculated by dividing the number of graduates who passed the exam by the number of graduates who took the reported licensing exam.
- "Number Who Passed First Available Exam" is the number of graduates who took and passed the first available licensing exam after completing the program.
- "Salary" is as reported by graduate or graduate's employer.
- "No Salary Information Reported" is the number of graduates for whom, after making reasonable attempts, the school was not able to obtain salary information.





888-531-8378

Student's Right To Cancel

You are entitled to receive this refund of tuition paid through attendance at the first day of class, or the seventh calendar day after enrollment, whichever is later. You as the student have the right to cancel attendance at Phlebotomy Training Specialists and obtain a refund of your tuition, minus the \$250 deposit fee. You may obtain a refund of charges as outlined in the Enrollment Agreement by notifying the corporate office of Phlebotomy Training Specialists in writing at 247 South Millpond Dr Suite 600 Lehi Utah 84043 or by email info@phlebotomyusa.com.

Student's Initials:_____Date: _____ Initial only after you have had sufficient time to read and understand the information.



School Performance Fact Sheet Calendar Years 2018 & 2019

Certified Phlebotomy Technician – 80 Hours

On-Time Completion Rates – Graduation Rates

(includes data for the two calendar years prior to reporting)

Calendar Year	Number of Students Who			On-Time Completion	
	Began Program	Graduation	Graduates	Rate	
2018	19	19	12	63%	
2019	56	56	28	50%	

Student's Initials:	Date:		<u>-</u>	
Initial only after you h	ave had sufficient	time to read and	understand th	ne information.

Job Placement Rates (includes data for the two calendar years prior to reporting)

Calendar Year	Number of Students Who Began Program	Number of Graduates	Graduates Available for Employment	Graduates Employed in the Field	Placement Rate % Employed in the Field
2018	19	12	12	0	0
2019	56	31	22	6	27

You may obtain from the institution a list of the employment positions determined to be the field for which a student received education and training by emailing info@phlebotomyusa.com

Gainfully Employed Categories

(includes data for the two calendar years prior to reporting)

Part Time vs Full Time Employment

Calendar Year	Graduate Employed in the field 20-29 hours per week	Graduate Employed in the field at least 30 hours per week	Total Graduates Employed in the field
2018	0	0	0
2019	1	5	6

Single Position vs. Concurrent Aggregated Position

Calendar Year	Graduate Employed in the field in a single position	Graduate Employed in the field in concurrent aggregated positions	Total Graduates Employed in the field
2018	0	0	0
2019	6	0	6

Self Employed / Freelance Positions

Calendar Year	Graduate Employed in the field in a single position	Total Graduates Employed in the field	
2018	0	0	
2019	0	6	



Institutional Employment

Calendar Year	Graduates employed in the field who are employed by the institution, an employer owned by the institution, or an employer	Total Graduates Employed in the field
2018	who shares ownership with the institution.	0
2019	0	6

Student's Initials:	Date:
Initial only after you have ha	d sufficient time to read and understand the information.

License Examination Passage Rates

(continually administered examinations)

Calendar Year	Number of Graduates in Calendar Year	Number of Graduates Taking the Exam	Number who passed the first available exam	Number who failed the first available exam	Passage Rate
Jan – Dec 2018	12	12	12	0	100%
Jan – Dec 2019	31	31	31	0	100%

Licensure examination We are unable to colle		not available from the state agency administering the examination duates.
Student's Initials:	Date:	
Initial only after you ha	ve had sufficient ti	ime to read and understand the information.



Salary and Wage Information

(includes data for the two calendar years prior to reporting)

		Annual Salary and Wages Reported Graduates Employed								
					in	the F	ield			
	\$ 20,000 to 25,000	to	\$ 30,000 to 35,000	to	\$ 40,000 to 45,000	to	\$ 50,000 to 55,000	\$ 55,000 to 60,000	to	
2018	0	0	0	0	0	0	0	0	0	0
2019	2	1	2	0	0	0	0	0	0	1

Student's Initials	:Da	te:			
Initial only after v	ou have had s	ufficient time to rea	ad and und	derstand the ir	nformation.





Cost of Educational Program

	mpleting on-time in 2018 - \$1,595 & 2019 - \$1,795. gram is not completed on-time.
Student's Initials:Date: Initial only after you have had sufficient time to	
Students of Phlebotomy Training Specialists does not meet the U.S. Department of Education	Student Loan Debt are not eligible for federal student loans. This institution tion criteria that would allow its students to participate in udent aid programs.
Student's Initials:Date: Initial only after you have had sufficient time to	
information you may have relating to comple	Private Postsecondary Education. Regardless of any tion rates, placement rates, starting salaries, or license the information as calculated pursuant to state law.
by the institution may be directed to the Bu	this fact sheet that have not been satisfactorily answered ureau for Private Postsecondary Education at 1747 N. 34, www.bppe.ca.gov, toll-free telephone number (888)
Student Name - Print	
Student Signature	Date
School Official	Date



Definitions

- "Number of Students Who Began the Program" means the number of students who began a
 program who were scheduled to complete the program within 100% of the published program
 length within the reporting calendar year and excludes all students who cancelled during the
 cancellation period.
- "Students Available for Graduation" is the number of students who began the program minus the number of students who have died, been incarcerated, or been called to active military duty.
- "Number of On-time Graduates" is the number of students who completed the program within 100% of the published program length within the reporting calendar year.
- "On-time Completion Rate" is the number of on-time graduates divided by the number of students available for graduation.
- "150% Graduates" is the number of students who completed the program within 150% of the program length (includes on-time graduates).
- "150% Completion Rate" is the number of students who completed the program in the reported calendar year within 150% of the published program length, including on-time graduates, divided by the number of students available for graduation.
- "Graduates Available for Employment" means the number of graduates minus the number of graduates unavailable for employment.
- "Graduates Unavailable for Employment" means the graduates who, after graduation, die, become incarcerated, are called to active military duty, are international students that leave the United States or do not have a visa allowing employment in the United States, or are continuing their education in an accredited or bureau-approved postsecondary institution.
- "Graduates Employed in the Field" means graduates who beginning within six months after a student completes the applicable educational program are gainfully employed, whose employment has been reported, and for whom the institution has documented verification of employment. For occupations for which the state requires passing an examination, the six months period begins after the announcement of the examination results for the first examination available after a student completes an applicable educational program.





- "Placement Rate Employed in the Field" is calculated by dividing the number of graduates gainfully employed in the field by the number of graduates available for employment.
- "Number of Graduates Taking Exam" is the number of graduates who took the first available exam in the reported calendar year.
- "First Available Exam Date" is the date for the first available exam after a student completed a program.
- "Passage Rate" is calculated by dividing the number of graduates who passed the exam by the number of graduates who took the reported licensing exam.
- "Number Who Passed First Available Exam" is the number of graduates who took and passed the first available licensing exam after completing the program.
- "Salary" is as reported by graduate or graduate's employer.
- "No Salary Information Reported" is the number of graduates for whom, after making reasonable attempts, the school was not able to obtain salary information.



3600 Workman Road Whittier, CA 90601 www.PhlebotomyUSA.com

888-531-8378

Student's Right To Cancel

You are entitled to receive this refund of tuition paid through attendance at the first day of class, or the seventh calendar day after enrollment, whichever is later. You as the student have the right to cancel attendance at Phlebotomy Training Specialists and obtain a refund of your tuition, minus the \$250 deposit fee. You may obtain a refund of charges as outlined in the Enrollment Agreement by notifying the corporate office of Phlebotomy Training Specialists in writing at 247 South Millpond Dr Suite 600 Lehi Utah 84043 or by email

info@phlebotomvusa.com.

Student's Initials:	Date:	
Initial only after you have ha	d sufficient time to read and	understand the information.





School Performance Fact Sheet Calendar Years 2018 & 2019

<u>Certified Phlebotomy Technician – 80 Hours</u>

On-Time Completion Rates – Graduation Rates

(includes data for the two calendar years prior to reporting)

Calendar Year	Number of Students Who Began Program	Students Available for Graduation	Number of On-Time Graduates	On-Time Completion Rate
2018	397	397	247	62%
2019	371	371	170	46%

Student's initials:	_Date:	
Initial only after you have ha	nd sufficient time to read and u	understand the information.

Job Placement Rates (includes data for the two calendar years prior to reporting)

Calendar	Number of	Number	Graduates	Graduates	Placement
Year	Students	of	Available for	Employed	Rate %
	Who	Graduates	Employment	in the	Employed in
	Began			Field	the Field
	Program				
2018	397	327	211	0	0
2019	371	226	126	42	33

You may obtain from the institution a list of the employment positions determined to be the field for which a student received education and training by emailing info@phlebotomyusa.com

Gainfully Employed Categories

(includes data for the two calendar years prior to reporting)

Part Time vs Full Time Employment

Calendar Year	Graduate Employed in the field 20-29 hours per week	Graduate Employed in the field at least 30 hours per week	Total Graduates Employed in the field
2018	0	0	0
2019	7	35	42

Single Position vs. Concurrent Aggregated Position

Calendar Year	Graduate Employed in the field in a single position	Graduate Employed in the field in concurrent aggregated positions	Total Graduates Employed in the field
2018	0	0	0
2019	42	0	42

Self Employed / Freelance Positions

Calendar Year	Graduate Employed in the field in a single position	Total Graduates Employed in the field
2018	0	0
2019	0	42



888-531-8378

Institutional Employment

Calendar Year	Graduates employed in the field who are employed by the institution, an employer owned by the institution, or an employer who shares ownership with the institution.	Total Graduates Employed in the field
2018	0	0
2019	0	42

Student's Initials	:Date:			
Initial only after y	ou have had sufficier	nt time to read and	understand t	the information.

License Examination Passage Rates

(continually administered examinations)

Calendar Year	Number of Graduates in Calendar Year	Number of Graduates Taking the Exam	Number who passed the first available exam	Number who failed the first available exam	Passage Rate
Jan – Dec 2018	327	327	327	0	100%
Jan – Dec 2019	226	226	226	0	100%

	·	
		t available from the state agency administering the examination
We are unable to colle	ct data from # gradu	uates.
.		
Student's Initials:	Date:	
Initial only after you ha	ve had sufficient tim	e to read and understand the information.



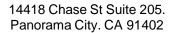
888-531-8378

Salary and Wage Information

(includes data for the two calendar years prior to reporting)

	Annual Salary and Wages Reported Graduates Employed										
		in the Field									
	\$ 20,000 to 25,000	\$ 25,000 to 30,000	to	to	\$ 40,000 to 45,000	to	\$ 50,000 to 55,000	\$ 55,000 to 60,000	to		
2018	0	0	0	0	0	0	0	0	0	0	
2019	11	7	5	4	7	3	0	0	0	5	

Student's Initials	:Date:		-	
Initial only after v	ou have had suff	icient time to read and	understand the	e information.





888-531-8378

Cost of Educational Program

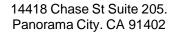
Total charges for the program for students cor Additional charges may be incurred if the prog	mpleting on-time in 2018 - \$1,595 & 2019 - \$1,795. gram is not completed on-time.
Student's Initials:Date: Initial only after you have had sufficient time to	
Students of Phlebotomy Training Specialists and does not meet the U.S. Department of Educate	Student Loan Debt are not eligible for federal student loans. This institution tion criteria that would allow its students to participate in udent aid programs.
Student's Initials:Date:	
Initial only after you have had sufficient time to	read and understand the information.
information you may have relating to completexam passage rates, this fact sheet contains the same passage rates are same passage rates.	Private Postsecondary Education. Regardless of any tion rates, placement rates, starting salaries, or license the information as calculated pursuant to state law. this fact sheet that have not been satisfactorily answered areau for Private Postsecondary Education at 1747 N. 34, www.bppe.ca.gov, toll-free telephone number (888)
Student Name - Print	
Student Signature	Date
School Official	Date



888-531-8378

Definitions

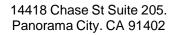
- "Number of Students Who Began the Program" means the number of students who began a
 program who were scheduled to complete the program within 100% of the published program
 length within the reporting calendar year and excludes all students who cancelled during the
 cancellation period.
- "Students Available for Graduation" is the number of students who began the program minus the number of students who have died, been incarcerated, or been called to active military duty.
- "Number of On-time Graduates" is the number of students who completed the program within 100% of the published program length within the reporting calendar year.
- "On-time Completion Rate" is the number of on-time graduates divided by the number of students available for graduation.
- "150% Graduates" is the number of students who completed the program within 150% of the program length (includes on-time graduates).
- "150% Completion Rate" is the number of students who completed the program in the reported calendar year within 150% of the published program length, including on-time graduates, divided by the number of students available for graduation.
- "Graduates Available for Employment" means the number of graduates minus the number of graduates unavailable for employment.
- "Graduates Unavailable for Employment" means the graduates who, after graduation, die, become incarcerated, are called to active military duty, are international students that leave the United States or do not have a visa allowing employment in the United States, or are continuing their education in an accredited or bureau-approved postsecondary institution.
- "Graduates Employed in the Field" means graduates who beginning within six months after a student completes the applicable educational program are gainfully employed, whose employment has been reported, and for whom the institution has documented verification of employment. For occupations for which the state requires passing an examination, the six months period begins after the announcement of the examination results for the first examination available after a student completes an applicable educational program.





888-531-8378

- "Placement Rate Employed in the Field" is calculated by dividing the number of graduates gainfully employed in the field by the number of graduates available for employment.
- "Number of Graduates Taking Exam" is the number of graduates who took the first available exam in the reported calendar year.
- "First Available Exam Date" is the date for the first available exam after a student completed a program.
- "Passage Rate" is calculated by dividing the number of graduates who passed the exam by the number of graduates who took the reported licensing exam.
- "Number Who Passed First Available Exam" is the number of graduates who took and passed the first available licensing exam after completing the program.
- "Salary" is as reported by graduate or graduate's employer.
- "No Salary Information Reported" is the number of graduates for whom, after making reasonable attempts, the school was not able to obtain salary information.





888-531-8378

Student's Right To Cancel

You are entitled to receive this refund of tuition paid through attendance at the first day of class, or the seventh calendar day after enrollment, whichever is later. You as the student have the right to cancel attendance at Phlebotomy Training Specialists and obtain a refund of your tuition, minus the \$250 deposit fee. You may obtain a refund of charges as outlined in the Enrollment Agreement by notifying the corporate office of Phlebotomy Training Specialists in writing at 247 South Millpond Dr Suite 600 Lehi Utah 84043 or by email

info@phlebotomvusa.com.

Student's Initials:		
Initial only after you have ha	d sufficient time to read and	understand the information.

PHLEBOTOMY

TRAINING SPECIALISTS

CALIFORNIA



888-531-8378

School Performance Fact Sheet Calendar Years 2018 & 2019

<u>Certified Phlebotomy Technician – 80 Hours</u>

On-Time Completion Rates – Graduation Rates

(includes data for the two calendar years prior to reporting)

Calendar Year	Number of Students Who Began Program	Students Available for Graduation	Number of On-Time Graduates	On-Time Completion Rate
2018	108	108	53	49%
2019	202	202	112	55%

Student's Initials	s:D	ate:		
Initial only after	you have had	sufficient time to read a	and understand	the information.

Job Placement Rates (includes data for the two calendar years prior to reporting)

Calendar	Number of	Number	Graduates	Graduates	Placement
Year	Students	of	Available for	Employed	Rate %
	Who	Graduates	Employment	in the	Employed in
	Began			Field	the Field
	Program				
2018	108	79	69	0	0
2019	202	152	105	21	20

You may obtain from the institution a list of the employment positions determined to be the field for which a student received education and training by emailing info@phlebotomyusa.com

Gainfully Employed Categories

(includes data for the two calendar years prior to reporting)

Part Time vs Full Time Employment

Calendar Year	Graduate Employed in the field 20-29 hours per week	Graduate Employed in the field at least 30 hours per week	Total Graduates Employed in the field
2018	0	0	0
2019	5	16	21

Single Position vs. Concurrent Aggregated Position

Calendar Year	Graduate Employed in the field in a single position	Graduate Employed in the field in concurrent aggregated positions	Total Graduates Employed in the field
2018	0	0	0
2019	21	0	21

Self Employed / Freelance Positions

Calendar Year	Graduate Employed in the field in a single position	Total Graduates Employed in the field
2018	0	0
2019	0	21



888-531-8378

Institutional Employment

Calendar Year	Graduates employed in the field who are employed by the institution, an employer owned by the institution, or an employer who shares ownership with the institution.	Total Graduates Employed in the field
2018	0	0
2019	0	21

Student's Initials:	Date:			
Initial only after you ha	ive had sufficient tin	ne to read and	understand the informat	ion.

License Examination Passage Rates

(continually administered examinations)

Calendar Year	Number of Graduates in Calendar Year	Number of Graduates Taking the Exam	Number who passed the first available exam	Number who failed the first available exam	Passage Rate
Jan – Dec 2018	79	79	79	0	100%
Jan – Dec 2019	152	152	152	0	100%

Licensure examination We are unable to colle	. •	not available from the state agency administering the examination. aduates.
Student's Initials:	Date:	
Initial only after you have	ve had sufficient t	time to read and understand the information.



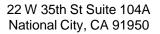
888-531-8378

Salary and Wage Information

(includes data for the two calendar years prior to reporting)

		Annual Salary and Wages Reported Graduates Employed								
					in	the F	ield			
	\$ 20,000 to 25,000	\$ 25,000 to 30,000	\$ 30,000 to 35,000	to	\$ 40,000 to 45,000	to	\$ 50,000 to 55,000	\$ 55,000 to 60,000	\$ 60,000 to 65,000	
2018	0	0	0	0	0	0	0	0	0	0
2019	4	3	2	1	1	4	0	0	0	6

Student's Initials	s:Date:			
Initial only after v	ou have had suff	icient time to read and	understand	the information.





888-531-8378

Cost of Educational Program

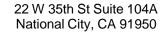
Total charges for the program for students conditional charges may be incurred if the program for students conditional charges may be incurred if the program for students conditional charges for the program for students conditional charges may be incurred if the program for students conditional charges may be incurred if the program for students conditional charges may be incurred if the program for students conditional charges may be incurred if the program for students conditional charges may be incurred if the program for students conditional charges may be incurred if the program for students charges may be incurred if the program for students charges may be incurred if the program for students charges may be incurred if the program for students and the program for students charges and the program for students charges and the program for students and the program for students charges a	ompleting on-time in 2018 - \$1,595 & 2019 - \$1,795. Ogram is not completed on-time.
Student's Initials:Date:	
, ,	
<u>Federal</u>	Student Loan Debt
does not meet the U.S. Department of Educa	are not eligible for federal student loans. This institution ation criteria that would allow its students to participate in student aid programs.
Student's Initials:Date:	
Initial only after you have had sufficient time t	to read and understand the information.
information you may have relating to comple	r Private Postsecondary Education. Regardless of any etion rates, placement rates, starting salaries, or license the information as calculated pursuant to state law.
by the institution may be directed to the B	this fact sheet that have not been satisfactorily answered sureau for Private Postsecondary Education at 1747 N. 834, www.bppe.ca.gov, toll-free telephone number (888)
Student Name - Print	
Student Signature	Date
School Official	Date



888-531-8378

Definitions

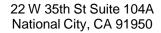
- "Number of Students Who Began the Program" means the number of students who began a
 program who were scheduled to complete the program within 100% of the published program
 length within the reporting calendar year and excludes all students who cancelled during the
 cancellation period.
- "Students Available for Graduation" is the number of students who began the program minus the number of students who have died, been incarcerated, or been called to active military duty.
- "Number of On-time Graduates" is the number of students who completed the program within 100% of the published program length within the reporting calendar year.
- "On-time Completion Rate" is the number of on-time graduates divided by the number of students available for graduation.
- "150% Graduates" is the number of students who completed the program within 150% of the program length (includes on-time graduates).
- "150% Completion Rate" is the number of students who completed the program in the reported calendar year within 150% of the published program length, including on-time graduates, divided by the number of students available for graduation.
- "Graduates Available for Employment" means the number of graduates minus the number of graduates unavailable for employment.
- "Graduates Unavailable for Employment" means the graduates who, after graduation, die, become incarcerated, are called to active military duty, are international students that leave the United States or do not have a visa allowing employment in the United States, or are continuing their education in an accredited or bureau-approved postsecondary institution.
- "Graduates Employed in the Field" means graduates who beginning within six months after a student completes the applicable educational program are gainfully employed, whose employment has been reported, and for whom the institution has documented verification of employment. For occupations for which the state requires passing an examination, the six months period begins after the announcement of the examination results for the first examination available after a student completes an applicable educational program.





888-531-8378

- "Placement Rate Employed in the Field" is calculated by dividing the number of graduates gainfully employed in the field by the number of graduates available for employment.
- "Number of Graduates Taking Exam" is the number of graduates who took the first available exam in the reported calendar year.
- "First Available Exam Date" is the date for the first available exam after a student completed a program.
- "Passage Rate" is calculated by dividing the number of graduates who passed the exam by the number of graduates who took the reported licensing exam.
- "Number Who Passed First Available Exam" is the number of graduates who took and passed the first available licensing exam after completing the program.
- "Salary" is as reported by graduate or graduate's employer.
- "No Salary Information Reported" is the number of graduates for whom, after making reasonable attempts, the school was not able to obtain salary information.





888-531-8378

Student's Right To Cancel

You are entitled to receive this refund of tuition paid through attendance at the first day of class, or the seventh calendar day after enrollment, whichever is later. You as the student have the right to cancel attendance at Phlebotomy Training Specialists and obtain a refund of your tuition, minus the \$250 deposit fee. You may obtain a refund of charges as outlined in the Enrollment Agreement by notifying the corporate office of Phlebotomy Training Specialists in writing at 247 South Millpond Dr Suite 600 Lehi Utah 84043 or by email

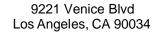
info@phlebotomvusa.com.

Student's Initials:	Date:
Initial only after you have ha	d sufficient time to read and understand the information.

PHLEBOTOMY

TRAINING SPECIALISTS

CALIFORNIA





888-531-8378

School Performance Fact Sheet Calendar Years 2018 & 2019

Certified Phlebotomy Technician - 80 Hours

On-Time Completion Rates – Graduation Rates

(includes data for the two calendar years prior to reporting)

	Calendar Year	Number of Students Who Began Program	Students Available for Graduation	Number of On-Time Graduates	On-Time Completion Rate
	2018	67	67	34	50%
Ī	2019	141	141	65	46%

Student's Initials:	Date:			
Initial only after you	have had sufficient time	to read and	understand	the information.

Job Placement Rates (includes data for the two calendar years prior to reporting)

Calendar	Number of	Number	Graduates	Graduates	Placement
Year	Students	of	Available for	Employed	Rate %
	Who	Graduate	Employment	in the	Employed in
	Began	S		Field	the Field
	Program				
2018	67	37	36	0	0
2019	141	68	77	14	18

You may obtain from the institution a list of the employment positions determined to be the field for which a student received education and training by emailing info@phlebotomyusa.com

Gainfully Employed Categories

(includes data for the two calendar years prior to reporting)

Part Time vs Full Time Employment

Calendar Year	Graduate Employed in the field 20-29 hours per week	Graduate Employed in the field at least 30 hours per week	Total Graduates Employed in the field
2018	0	0	0
2019	3	10	14

Single Position vs. Concurrent Aggregated Position

Calendar Year	Graduate Employed in the field in a single position	Graduate Employed in the field in concurrent aggregated positions	Total Graduates Employed in the field
2018	0	0	0
2019	14	0	14

Self Employed / Freelance Positions

Calendar Year	Graduate Employed in the field in a single position	Total Graduates Employed in the field
2018	0	0
2019	0	14



888-531-8378

Institutional Employment

Calendar Year	Graduates employed in the field who are employed by the institution, an employer owned by the institution, or an employer who shares ownership with the institution.	Total Graduates Employed in the field
2018	0	0
2019	0	14

Student's Ini	tials:	_Date:	_
Initial only af	fter you have ha	ad sufficient time to read and	d understand the information.

License Examination Passage Rates

(continually administered examinations)

Calendar Year	Number of Graduates in Calendar Year	Number of Graduates Taking the Exam	Number who passed the first available exam	Number who failed the first available exam	Passage Rate
Jan – Dec 2018	37	37	37	0	100%
Jan – Dec 2019	68	68	68	0	100%

Licensure examination We are unable to collect		s not available from the state agency administering the examination. raduates.
Student's Initials:	Date:	
Initial only after you hav	e had sufficient	time to read and understand the information.





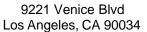
888-531-8378

Salary and Wage Information

(includes data for the two calendar years prior to reporting)

		Annual Salary and Wages Reported Graduates Employed								
					in	the F	ield			
	\$ 20,000 to 25,000	\$ 25,000 to 30,000	\$ 30,000 to 35,000	to	\$ 40,000 to 45,000	to	\$ 50,000 to 55,000	\$ 55,000 to 60,000	\$ 60,000 to 65,000	
2018	0	0	0	0	0	0	0	0	0	0
2019	2	2	2	0	0	0	1	0	0	7

Student's Initials	:Da	te:			
Initial only after v	ou have had s	ufficient time to rea	ad and und	derstand the ir	nformation.

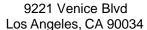




888-531-8378

Cost of Educational Program

Additional charges may be incurred if the pro	ompleting on-time in 2018 - \$1,595 & 2019 - \$1,795. Ogram is not completed on-time.
Student's Initials:Date: Initial only after you have had sufficient time t	
Students of Phlebotomy Training Specialists does not meet the U.S. Department of Education	Student Loan Debt are not eligible for federal student loans. This institution ation criteria that would allow its students to participate in student aid programs.
Student's Initials:Date: Initial only after you have had sufficient time t	
information you may have relating to comple	r Private Postsecondary Education. Regardless of any etion rates, placement rates, starting salaries, or license the information as calculated pursuant to state law.
by the institution may be directed to the B	this fact sheet that have not been satisfactorily answered cureau for Private Postsecondary Education at 1747 N. 334, www.bppe.ca.gov, toll-free telephone number (888)
Student Name - Print	
Student Signature	Date
School Official	Date

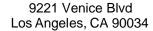




888-531-8378

Definitions

- "Number of Students Who Began the Program" means the number of students who began a
 program who were scheduled to complete the program within 100% of the published program
 length within the reporting calendar year and excludes all students who cancelled during the
 cancellation period.
- "Students Available for Graduation" is the number of students who began the program minus the number of students who have died, been incarcerated, or been called to active military duty.
- "Number of On-time Graduates" is the number of students who completed the program within 100% of the published program length within the reporting calendar year.
- "On-time Completion Rate" is the number of on-time graduates divided by the number of students available for graduation.
- "150% Graduates" is the number of students who completed the program within 150% of the program length (includes on-time graduates).
- "150% Completion Rate" is the number of students who completed the program in the reported calendar year within 150% of the published program length, including on-time graduates, divided by the number of students available for graduation.
- "Graduates Available for Employment" means the number of graduates minus the number of graduates unavailable for employment.
- "Graduates Unavailable for Employment" means the graduates who, after graduation, die, become incarcerated, are called to active military duty, are international students that leave the United States or do not have a visa allowing employment in the United States, or are continuing their education in an accredited or bureau-approved postsecondary institution.
- "Graduates Employed in the Field" means graduates who beginning within six months after a student completes the applicable educational program are gainfully employed, whose employment has been reported, and for whom the institution has documented verification of employment. For occupations for which the state requires passing an examination, the six months period begins after the announcement of the examination results for the first examination available after a student completes an applicable educational program.





888-531-8378

- "Placement Rate Employed in the Field" is calculated by dividing the number of graduates gainfully employed in the field by the number of graduates available for employment.
- "Number of Graduates Taking Exam" is the number of graduates who took the first available exam in the reported calendar year.
- "First Available Exam Date" is the date for the first available exam after a student completed a program.
- "Passage Rate" is calculated by dividing the number of graduates who passed the exam by the number of graduates who took the reported licensing exam.
- "Number Who Passed First Available Exam" is the number of graduates who took and passed the first available licensing exam after completing the program.
- "Salary" is as reported by graduate or graduate's employer.
- "No Salary Information Reported" is the number of graduates for whom, after making reasonable attempts, the school was not able to obtain salary information.



9221 Venice Blvd Los Angeles, CA 90034

www.PhlebotomyUSA.com

888-531-8378

Student's Right To Cancel

You are entitled to receive this refund of tuition paid through attendance at the first day of class, or the seventh calendar day after enrollment, whichever is later. You as the student have the right to cancel attendance at Phlebotomy Training Specialists and obtain a refund of your tuition, minus the \$250 deposit fee. You may obtain a refund of charges as outlined in the Enrollment Agreement by notifying the corporate office of Phlebotomy Training Specialists in writing at 247 South Millpond Dr Suite 600 Lehi Utah 84043 or by email

info@phlebotomvusa.com.

Student's Initials:	Date:	
Initial only after you have ha	nd sufficient time to read and	understand the information.



888-531-8378

School Performance Fact Sheet Calendar Years 2018 & 2019

<u>Certified Phlebotomy Technician – 80 Hours</u>

On-Time Completion Rates – Graduation Rates

(includes data for the two calendar years prior to reporting)

Calendar Year	Number of Students Who Began Program	Students Available for Graduation	Number of On-Time Graduates	On-Time Completion Rate
2018	0	0	0	0%
2019	266	266	155	58%

Student's Initials:_	Date:			
Initial only after you	u have had sufficient time t	o read and	understand t	the information.

Job Placement Rates (includes data for the two calendar years prior to reporting)

Calendar	Number of	Number	Graduates	Graduates	Placement
Year	Students	of	Available for	Employed	Rate %
	Who	Graduates	Employment	in the	Employed in
	Began			Field	the Field
	Program				
2018	0	0	0	0	0
2019	266	161	141	22	16

You may obtain from the institution a list of the employment positions determined to be the field for which a student received education and training by emailing info@phlebotomyusa.com

Gainfully Employed Categories

(includes data for the two calendar years prior to reporting)

Part Time vs Full Time Employment

Calendar Year	Graduate Employed in the field 20-29 hours per week	Graduate Employed in the field at least 30 hours per week	Total Graduates Employed in the field
2018	0	0	0
2019	5	17	22

Single Position vs. Concurrent Aggregated Position

Calendar Year	Graduate Employed in the field in a single position	Graduate Employed in the field in concurrent aggregated positions	Total Graduates Employed in the field
2018	0	0	0
2019	22	0	22

Self Employed / Freelance Positions

Calendar Year	Graduate Employed in the field in a single position	Total Graduates Employed in the field
2018	0	0
2019	0	22



2804 Gateway Oaks Dr. Suite 170 Sacramento, CA 95833

www.PhlebotomyUSA.com

888-531-8378

Institutional Employment

Calendar Year	Graduates employed in the field who are employed by the institution, an employer owned by the institution, or an employer who shares ownership with the institution.	Total Graduates Employed in the field
2018	0	0
2019	0	22

Student's Initials:	_Date:
Initial only after you have ha	nd sufficient time to read and understand the information.

License Examination Passage Rates

(continually administered examinations)

Calendar Year	Number of Graduates in Calendar Year	Number of Graduates Taking the Exam	Number who passed the first available exam	Number who failed the first available exam	Passage Rate
Jan – Dec 2018	0	0	0	0	0%
Jan – Dec 2019	161	161	161	0	100%

Jan – Dec 2019	101	101	101	U	100 /6	
censure examinatio e are unable to coll			om the state agend	cy administering	the examina	ation
udent's Initials: tial only after you h	Date: ave had sufficient t	ime to read and	- I understand the ir	nformation.		



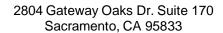
888-531-8378

Salary and Wage Information

(includes data for the two calendar years prior to reporting)

	Annual Salary and Wages Reported Graduates Employed									
					in	the F	ield	1	<u> </u>	
	to	\$ 25,000 to 30,000	\$ 30,000 to 35,000	to	\$ 40,000 to 45,000	to	\$ 50,000 to 55,000	\$ 55,000 to 60,000	to	
2018	0	0	0	0	0	0	0	0	0	0
2019	3	1	5	1	8	2	1	0	0	1

Student's Initials:	:D	Date:			
Initial only after y	ou have had	sufficient time to	read and	understand	the information.





888-531-8378

Cost of Educational Program

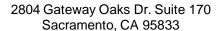
Total charges for the program for students of Additional charges may be incurred if the program for students of th	completing on-time in 2018 - \$1,595 & 2019 - \$1,795. rogram is not completed on-time.
Student's Initials:Date:	
Initial only after you have had sufficient time	to read and understand the information.
<u>Federa</u>	l Student Loan Debt
does not meet the U.S. Department of Educ	es are not eligible for federal student loans. This institution cation criteria that would allow its students to participate in student aid programs.
Student's Initials:Date:	
Initial only after you have had sufficient time	to read and understand the information.
information you may have relating to comp	or Private Postsecondary Education. Regardless of any eletion rates, placement rates, starting salaries, or license is the information as calculated pursuant to state law.
by the institution may be directed to the I	g this fact sheet that have not been satisfactorily answered Bureau for Private Postsecondary Education at 1747 N. 5834, www.bppe.ca.gov, toll-free telephone number (888)
Student Name - Print	
Student Signature	Date
School Official	Date



888-531-8378

Definitions

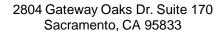
- "Number of Students Who Began the Program" means the number of students who began a
 program who were scheduled to complete the program within 100% of the published program
 length within the reporting calendar year and excludes all students who cancelled during the
 cancellation period.
- "Students Available for Graduation" is the number of students who began the program minus the number of students who have died, been incarcerated, or been called to active military duty.
- "Number of On-time Graduates" is the number of students who completed the program within 100% of the published program length within the reporting calendar year.
- "On-time Completion Rate" is the number of on-time graduates divided by the number of students available for graduation.
- "150% Graduates" is the number of students who completed the program within 150% of the program length (includes on-time graduates).
- "150% Completion Rate" is the number of students who completed the program in the reported calendar year within 150% of the published program length, including on-time graduates, divided by the number of students available for graduation.
- "Graduates Available for Employment" means the number of graduates minus the number of graduates unavailable for employment.
- "Graduates Unavailable for Employment" means the graduates who, after graduation, die, become incarcerated, are called to active military duty, are international students that leave the United States or do not have a visa allowing employment in the United States, or are continuing their education in an accredited or bureau-approved postsecondary institution.
- "Graduates Employed in the Field" means graduates who beginning within six months after a student completes the applicable educational program are gainfully employed, whose employment has been reported, and for whom the institution has documented verification of employment. For occupations for which the state requires passing an examination, the six months period begins after the announcement of the examination results for the first examination available after a student completes an applicable educational program.





888-531-8378

- "Placement Rate Employed in the Field" is calculated by dividing the number of graduates gainfully employed in the field by the number of graduates available for employment.
- "Number of Graduates Taking Exam" is the number of graduates who took the first available exam in the reported calendar year.
- "First Available Exam Date" is the date for the first available exam after a student completed a program.
- "Passage Rate" is calculated by dividing the number of graduates who passed the exam by the number of graduates who took the reported licensing exam.
- "Number Who Passed First Available Exam" is the number of graduates who took and passed the first available licensing exam after completing the program.
- "Salary" is as reported by graduate or graduate's employer.
- "No Salary Information Reported" is the number of graduates for whom, after making reasonable attempts, the school was not able to obtain salary information.





888-531-8378

Student's Right To Cancel

You are entitled to receive this refund of tuition paid through attendance at the first day of class, or the seventh calendar day after enrollment, whichever is later. You as the student have the right to cancel attendance at Phlebotomy Training Specialists and obtain a refund of your tuition, minus the \$250 deposit fee. You may obtain a refund of charges as outlined in the Enrollment Agreement by notifying the corporate office of Phlebotomy Training Specialists in writing at 247 South Millpond Dr Suite 600 Lehi Utah 84043 or by email

info@phlebotomvusa.com.

Student's Initials:	Date:			
Initial only after you	ı have had sufficient tim	e to read and	understand th	e information.