

2090 Warm Springs Ct. Suite 100, Fremont CA 94539 (510) 259-9696, www.shintraining.com

## SCHOOL PERFORMANCE FACT SHEET CALENDAR YEARS 2017 & 2018

Business Intelligence - 150 Hours

#### On-Time Completion Rates (Graduation Rates)

Includes data for the two calendar years prior to reporting

Calendar Year	Number of Students Who Began the Program	Students Available for Graduation	Number of On- Time Graduates	On-Time Completion Rate
2017	0	0	0	0
2018	0	0	0	0

Student's Initials:	_Date:
Initial only after you have ha	ad sufficient time to read and understand the information.

#### Job Placement Rates (includes data for the two calendar years prior to reporting)

Calendar	Number of	Number of	Graduates	Graduates Employed	Placement Rate %
Year	Students Who	Graduates	Available for	in the Field	Employed in the Field
	Began		Employment		
	Program				
2017	0	0	0	0	0
2018	0	0	0	0	0

You may obtain from the institution a list of the employment positions determined to be in the field for which a student received education and training. Student can requested through email.

Students who complete Business Intelligence Class at Shin Shin Training Center should be qualified for the following job positions:

- Systems Analyst Oracle Business Intelligence
- Business Intelligence Developer
- SQL Server Business Intelligence
- Business Intelligence Administrator

- Business Intelligence Manager
- Business Intelligence Analyst
- Business Intelligence Consultant

Information can be found at Bureau of Labor Statistics (https://www.bls.gov/home.htm)

Published: December 1, 2016

Page 1 of 9



2090 Warm Springs Ct. Suite 100, Fremont CA 94539 (510) 259-9696, www.shintraining.com

#### Gainfully Employed Categories (includes data for the two calendar years prior to reporting)

#### Part-Time vs. Full-Time Employment

Calendar Year	Graduate Employed in the Field 20-29 Hours Per Week	Graduates Employed in the Field at Least 30 Hours Per Week	Total Graduates Employed in the Field
2017	0	0	0

#### Single Position vs. Concurrent Aggregated Position

Calendar Year	Graduates Employed in the Field in a Single Position	Graduates Employed in the Field in Concurrent Aggregated Positions	Total Graduates Employed in the Field
2017	0	0	0
2018	0	0	0

#### **Self-Employed / Freelance Position**

Calendar Year	Graduates Employed who are Self- Employed or Working Freelance	Total Graduates Employed in the Field
2017	0	0
2018	0	0

Student's Initials:	Date:	
Student Similiais.	Date.	

Initial only after you have had sufficient time to read and understand the information.

#### **Institutional Employment**

Published: December 1, 2016

Page 2 of 9



## Shin Shin Training Center 2090 Warm Springs Ct. Suite 100, Fremont CA 94539

(510) 259-9696, www. shintraining.com

Calendar Year	Graduates Employed in the Field who are Employed by the Institution, an Employer Owned by the Institution, or an Employer who Shares Ownership with the Institution.	Total Graduates Employed in the Field
2017	0	0
2018	0	0

Student's Initials:	Date:	
Initial only after you hav	e had sufficient t	time to read and understand the information.
This program do	es not requi	re state licensure.
. 0	•	
Student's Initials:	Date:	
		time to read and understand the information.
, a ,		

#### Salary and Wage Information (includes data for the two calendar years prior to reporting)

Annual salary and wages reported for graduates employed in the field.

2017	2018
0	0
0	0
0	0
0	0
0	0
0	0
0	0
0	0
0	0
0	0
0	0
0	0
0	0
0	0
0	0
0	0
	0 0 0 0 0 0 0 0 0 0 0

A list of sources used to substantiate salary disclosures is available from the school. Student can requested through email.

Published: December 1, 2016

Page 3 of 9



# Shin Shin Training Center 2090 Warm Springs Ct. Suite 100, Fremont CA 94539 (510) 259-9696, www. shintraining.com

Student's Initials:Date: Initial only after you have had sufficient time to re	
Cost of Total charges for the program for students completed total charges may be higher for students that do restorated to the program for students completed total charges may be higher for students that do restorated to the student's Initials:	not complete on time. eting on time in 2018: \$4,500 not complete on time.
	ible for federal student loans. This institution does not meet the U.S. students to participate in federal student aid programs.
Student's Initials:Date: Initial only after you have had sufficient time to re	
	ostsecondary Education. Regardless of any information you may have ag salaries, or license exam passage rates, this fact sheet contains the
	act sheet that have not been satisfactorily answered by the institution ondary Education at 2535 Capitol Oaks Drive, Suite 400, Sacramento, mber (888) 370-7589 or by fax (916) 263-1897.
Student Name - Print	-
Student Signature	Date
School Official	Date

Published: December 1, 2016

Page 4 of 9



2090 Warm Springs Ct. Suite 100, Fremont CA 94539 (510) 259-9696, www.shintraining.com

#### **Definitions**

- "Number of Students Who Began the Program" means the number of students who began a program who were scheduled to complete the program within 100% of the published program length within the reporting calendar year and excludes all students who cancelled during the cancellation period.
- "Students Available for Graduation" is the number of students who began the program minus the number of students who have died, been incarcerated, or been called to active military duty.
- "Number of On-time Graduates" is the number of students who completed the program within 100% of the published program length within the reporting calendar year.
- "On-time Completion Rate" is the number of on-time graduates divided by the number of students available for graduation.
- "150% Graduates" is the number of students who completed the program within 150% of the program length (includes on-time graduates).
- "150% Completion Rate" is the number of students who completed the program in the reported calendar year within 150% of the published program length, including on-time graduates, divided by the number of students available for graduation.
- "Graduates Available for Employment" means the number of graduates minus the number of graduates unavailable for employment.
- "Graduates Unavailable for Employment" means the graduates who, after graduation, die, become incarcerated, are called to active military duty, are international students that leave the United States or do not have a visa allowing employment in the United States, or are continuing their education in an accredited or bureau-approved postsecondary institution.
- "Graduates Employed in the Field" means graduates who beginning within six months after a student completes the applicable educational program are gainfully employed, whose employment has been reported, and for whom the institution has documented verification of employment. For occupations for which the state requires passing an examination, the six months period begins after the announcement of the examination results for the first examination available after a student completes an applicable educational program.
- "Placement Rate Employed in the Field" is calculated by dividing the number of graduates gainfully employed in the field by the number of graduates available for employment.
- "Number of Graduates Taking Exam" is the number of graduates who took the first available exam in the reported calendar year

Published: December 1, 2016

Page 5 of 9



2090 Warm Springs Ct. Suite 100, Fremont CA 94539 (510) 259-9696, www. shintraining.com

- "First Available Exam Date" is the date for the first available exam after a student completed a program.
- "Passage Rate" is calculated by dividing the number of graduates who passed the exam by the number of graduates who took the reported licensing exam.
- "Number Who Passed First Available Exam" is the number of graduates who took and passed the first available licensing exam after completing the program.
- "Salary" is as reported by graduate or graduate's employer.
- "No Salary Information Reported" is the number of graduates for whom, after making reasonable attempts, the school was not able to obtain salary information.

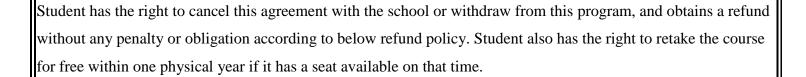
Published: December 1, 2016

Page 6 of 9



2090 Warm Springs Ct. Suite 100, Fremont CA 94539 (510) 259-9696, www. shintraining.com

#### STUDENT'S RIGHT TO CANCEL



The Student has the right to cancel the enrollment agreement and obtain a refund of charges paid through attendance at the first class session, or the seventh day after enrollment, whichever is later.

Published: December 1, 2016

Page 7 of 9



2090 Warm Springs Ct. Suite 100, Fremont CA 94539 (510) 259-9696, www. shintraining.com

SCHOOL PERFORMANCE FACT SHEET
CALENDAR YEARS 2017 & 2018
CCIE Routing & Switching 250 Hours

#### On-Time Completion Rates (Graduation Rates)

Includes data for the two calendar years prior to reporting

Calendar Year	Number of Students Who Began the Program	Students Available for Graduation	Number of On- Time Graduates	On-Time Completion Rate
2017	0	0	0	0
2018	0	0	0	0

Student's Initials:	:Date:	
Initial only after y	ou have had sufficient	time to read and understand the information.

#### Job Placement Rates (includes data for the two calendar years prior to reporting)

	Calendar Year	Number of Students Who Began Program	Number of Graduates	Graduates Available for Employment	Graduates Employed in the Field	Placement Rate % Employed in the Field
	2017	0	0	0	0	0
Ī	2018	0	0	0	0	0

You may obtain from the institution a list of the employment positions determined to be in the field for which a student received education and training. Student can requested through email.

Students who complete Business Intelligence Class at Shin Shin Training Center should be qualified for the following job positions:

- Network Engineer
- Network Security Engineer
- Network Solutions Architect
- Network Architect

- Presales Architect
- Route/Switch Engineer
- Network Support Engineer
- Routing & Switching Consultant

Information can be found at Bureau of Labor Statistics (https://www.bls.gov/home.htm)

Published: December 1, 2016

Page 1 of 9



2090 Warm Springs Ct. Suite 100, Fremont CA 94539 (510) 259-9696, www.shintraining.com

#### Gainfully Employed Categories (includes data for the two calendar years prior to reporting)

#### Part-Time vs. Full-Time Employment

Calendar Year	Graduate Employed in the Field 20-29 Hours Per Week	Graduates Employed in the Field at Least 30 Hours Per Week	Total Graduates Employed in the Field
2017	0	0	0
2018	0	Λ	Λ

#### Single Position vs. Concurrent Aggregated Position

Calendar Year	Graduates Employed in the Field in a Single Position	Graduates Employed in the Field in Concurrent Aggregated Positions	Total Graduates Employed in the Field
2017	0	0	0
2018	0	0	0

#### **Self-Employed / Freelance Position**

Calendar Year	Graduates Employed who are Self- Employed or Working Freelance	Total Graduates Employed in the Field
2017	0	0
2018	0	0

Student's Initials:	Date:	

Initial only after you have had sufficient time to read and understand the information.

Published: December 1, 2016

Page 2 of 9



\$85,001 - \$90,000 \$90,001 - \$95,000

\$95,001 - \$100,000

Over \$100,000

# Shin Shin Training Center 2090 Warm Springs Ct. Suite 100, Fremont CA 94539 (510) 259-9696, www. shintraining.com

#### **Institutional Employment**

Calendar Year  Graduates Employed in the Field who are Employed by the Institution, an Employer Owned by the Institution, or an Employer who Shares Ownership with the Institution.		Total Graduates Employed in the Field	
2017	0	0	
2018	0	0	

2010		U	U
Student's Initials:	Date:		
			(*
initial only after you have i	nad sufficient time	to read and understand the inf	ormation.
This program does	s not require	state licensure.	
Student's Initials:	Date:		
Initial only after you have I	had sufficient time	to read and understand the inf	ormation.
0-1		landa a data familia tan	
Salary and Wage II	<u>nformation (<i>inci</i></u>	<u>udes data for the two calei</u>	<u>ndar years prior to reporting)</u>
	4 1 . 6	a considered in the field	
nnual salary and wages rep	orted for graduate	s employed in the field.	
alendar Year		2017	2018
aduates Available for Employme	ent	0	0
raduates Employed in Field		0	0
10,001 - \$45,000		0	0
15,001 - \$50,000		0	0
50,001 - \$55,000		0	0
55,001 - \$60,000		0	0
60,001 - \$65,000		0	0
65,001 - \$70,000		0	0
70,001 - \$75,000		0	0
75,001 - \$80,000		0	0
20 004 - \$25 000		0	$\cap$

0

0

0

Published: December 1, 2016

0

0

0

Page 3 of 9



## Shin Shin Training Center 2090 Warm Springs Ct. Suite 100, Fremont CA 94539

(510) 259-9696, www. shintraining.com

No Salary Information Reported	0	0
no caialy information responds	· · · · · · · · · · · · · · · · · · ·	
A list of sources used to substantiate salary	y disclosures is available from the scho	ol. Student can requested through email.
Student's Initials:Date:		
Initial only after you have had sufficient ti	ime to read and understand the infor	mation.

Published: December 1, 2016

Page 4 of 9



# Shin Shin Training Center 2090 Warm Springs Ct. Suite 100, Fremont CA 94539 (510) 259-9696, www. shintraining.com

Published: December 1, 2016

Page 5 of 9



2090 Warm Springs Ct. Suite 100, Fremont CA 94539 (510) 259-9696, www.shintraining.com

#### **Definitions**

- "Number of Students Who Began the Program" means the number of students who began a program who were scheduled to complete the program within 100% of the published program length within the reporting calendar year and excludes all students who cancelled during the cancellation period.
- "Students Available for Graduation" is the number of students who began the program minus the number of students who have died, been incarcerated, or been called to active military duty.
- "Number of On-time Graduates" is the number of students who completed the program within 100% of the published program length within the reporting calendar year.
- "On-time Completion Rate" is the number of on-time graduates divided by the number of students available for graduation.
- "150% Graduates" is the number of students who completed the program within 150% of the program length (includes on-time graduates).
- "150% Completion Rate" is the number of students who completed the program in the reported calendar year within 150% of the published program length, including on-time graduates, divided by the number of students available for graduation.
- "Graduates Available for Employment" means the number of graduates minus the number of graduates unavailable for employment.
- "Graduates Unavailable for Employment" means the graduates who, after graduation, die, become incarcerated, are called to active military duty, are international students that leave the United States or do not have a visa allowing employment in the United States, or are continuing their education in an accredited or bureau-approved postsecondary institution.
- "Graduates Employed in the Field" means graduates who beginning within six months after a student completes the
  applicable educational program are gainfully employed, whose employment has been reported, and for whom the
  institution has documented verification of employment. For occupations for which the state requires passing an
  examination, the six months period begins after the announcement of the examination results for the first
  examination available after a student completes an applicable educational program.
- "Placement Rate Employed in the Field" is calculated by dividing the number of graduates gainfully employed in the field by the number of graduates available for employment.
- "Number of Graduates Taking Exam" is the number of graduates who took the first available exam in the reported calendar

Published: December 1, 2016

Page 6 of 9



2090 Warm Springs Ct. Suite 100, Fremont CA 94539 (510) 259-9696, www.shintraining.com

- "First Available Exam Date" is the date for the first available exam after a student completed a program.
- "Passage Rate" is calculated by dividing the number of graduates who passed the exam by the number of graduates who took the reported licensing exam.
- "Number Who Passed First Available Exam" is the number of graduates who took and passed the first available licensing exam after completing the program.
- "Salary" is as reported by graduate or graduate's employer.
- "No Salary Information Reported" is the number of graduates for whom, after making reasonable attempts, the school was not able to obtain salary information.

Published: December 1, 2016

Page 7 of 9



## Shin Shin Training Center 2090 Warm Springs Ct. Suite 100, Fremont CA 94539

(510) 259-9696, www. shintraining.com

#### **STUDENT'S RIGHT TO CANCEL**

Student has the right to cancel this agreement with the school or withdraw from this program, and obtains a refund
without any penalty or obligation according to below refund policy. Student also has the right to retake the course
for free within one physical year if it has a seat available on that time.

The Student has the right to cancel the enrollment agreement and obtain a refund of charges paid through attendance at the first class session, or the seventh day after enrollment, whichever is later.

Published: December 1, 2016

Page 8 of 9



2090 Warm Springs Ct. Suite 100, Fremont CA 94539 (510) 259-9696, www.shintraining.com

# SCHOOL PERFORMANCE FACT SHEET CALENDAR YEARS 2017 & 2018 Certified Oracle Database SQL Expert 100 Hours

#### On-Time Completion Rates (Graduation Rates)

Includes data for the two calendar years prior to reporting

Calendar Year	Number of Students Who Began the Program	Students Available for Graduation	Number of On- Time Graduates	On-Time Completion Rate
2017	0	0	0	0
2018	0	0	0	0

Student's	Initials:	Date:	

Initial only after you have had sufficient time to read and understand the information.

#### Job Placement Rates (includes data for the two calendar years prior to reporting)

Calendar Year	Number of	Number of	Graduates	Graduates Employed in	Placement Rate %
	Students Who	Graduates	Available for	the Field	Employed in the Field
	Began Program		Employment		
2017	0	0	0	0	0
2018	0	0	0	0	0

You may obtain from the institution a list of the employment positions determined to be in the field for which a student received education and training. Student can requested through email.

Students who complete Business Intelligence Class at Shin Shin Training Center should be qualified for the following job positions:

- SQL/Oracle systems Analyst
- Database Specialist
- Oracle SQL Developer
- Oracle Apps Database Consultant
- SQL Expert
- SQL Programmer

- Enterprise Data Architect
- Database Administrator
- Information Systems/Business Analyst
- SQL Database Administrator & Reporting Analyst
- Oracle Subject Matter Expert

Information can be found at Bureau of Labor Statistics (https://www.bls.gov/home.htm)

Published: December 1, 2016

Page 1 of 9



2090 Warm Springs Ct. Suite 100, Fremont CA 94539 (510) 259-9696, www.shintraining.com

#### Gainfully Employed Categories (includes data for the two calendar years prior to reporting)

#### Part-Time vs. Full-Time Employment

Calendar Year	Graduate Employed in the Field 20-29 Hours Per Week	Graduates Employed in the Field at Least 30 Hours Per Week	Total Graduates Employed in the Field
2017	0	0	0
2018	0	0	0

#### **Single Position vs. Concurrent Aggregated Position**

Calendar Year	Graduates Employed in the Field in a Single Position	Graduates Employed in the Field in Concurrent Aggregated Positions	Total Graduates Employed in the Field
2017	0	0	0
2018	0	0	0

#### **Self-Employed / Freelance Position**

Calendar Year	Graduates Employed who are Self- Employed or Working Freelance	Total Graduates Employed in the Field
2017	0	0
2018	0	0

Student's Initials: \_\_\_\_\_Date: \_\_\_\_

Initial only after you have had sufficient time to read and understand the information.

#### **Institutional Employment**

Published: December 1, 2016

Page 2 of 9



## Shin Shin Training Center 2090 Warm Springs Ct. Suite 100, Fremont CA 94539

(510) 259-9696, www. shintraining.com

Calendar Year	Graduates Employed in the Field who are Employed by the Institution, an Employer Owned by the Institution, or an Employer who Shares Ownership with the Institution.	Total Graduates Employed in the Field
2017	0	0
2018	0	0

2017 0	^	
--------	---	--

#### This program does not require state licensure.

Student's Initials:	Date:	
Initial only after yo	ou have had sufficient time to read and	understand the information.

#### Salary and Wage Information (includes data for the two calendar years prior to reporting)

#### Annual salary and wages reported for graduates employed in the field.

2017	2018
0	0
0	0
0	0
0	0
0	0
0	0
0	0
0	0
0	0
0	0
0	0
0	0
0	0
0	0
0	0
0	0
	0 0 0 0 0 0 0 0 0 0 0

Published: December 1, 2016

Page 3 of 9



# Shin Shin Training Center 2090 Warm Springs Ct. Suite 100, Fremont CA 94539 (510) 259-9696, www. shintraining.com

Student's Initials: Date: Initial only after you have had sufficient time to read and understand the information.	A list of sources used to su	ubstantiate salary disclo	osures is available fror	m the school. Student	can requested throu	gh email.
	Student's Initials: Initial only after you hav	Date: ve had sufficient time	to read and understa	and the information.		

Published: December 1, 2016

Page 4 of 9



2090 Warm Springs Ct. Suite 100, Fremont CA 94539 (510) 259-9696, www. shintraining.com

#### **Cost of Educational Program**

otal charges may be higher for students that do r Student's Initials:Date:	
Initial only after you have had sufficient time to r	
· · · · · · · · · · · · · · · · · · ·	ole for federal student loans. This institution does not meet the U.S. students to participate in federal student aid programs.
Student's Initials:Date:Date:Date:	ad and understand the information.
	stsecondary Education. Regardless of any information you may have salaries, or license exam passage rates, this fact sheet contains the
	ct sheet that have not been satisfactorily answered by the institution dary Education at 2535 Capitol Oaks Drive, Suite 400, Sacramento, lber (888) 370-7589 or by fax (916) 263-1897.
Student Name - Print	
Student Signature	 Date
otacom organization	

Published: December 1, 2016

Page 5 of 9



2090 Warm Springs Ct. Suite 100, Fremont CA 94539 (510) 259-9696, www.shintraining.com

#### **Definitions**

- "Number of Students Who Began the Program" means the number of students who began a program who were scheduled to complete the program within 100% of the published program length within the reporting calendar year and excludes all students who cancelled during the cancellation period.
- "Students Available for Graduation" is the number of students who began the program minus the number of students who have died, been incarcerated, or been called to active military duty.
- "Number of On-time Graduates" is the number of students who completed the program within 100% of the published program length within the reporting calendar year.
- "On-time Completion Rate" is the number of on-time graduates divided by the number of students available for graduation.
- "150% Graduates" is the number of students who completed the program within 150% of the program length (includes on-time graduates).
- "150% Completion Rate" is the number of students who completed the program in the reported calendar year within 150% of the published program length, including on-time graduates, divided by the number of students available for graduation.
- "Graduates Available for Employment" means the number of graduates minus the number of graduates unavailable for employment.
- "Graduates Unavailable for Employment" means the graduates who, after graduation, die, become incarcerated, are called to active military duty, are international students that leave the United States or do not have a visa allowing employment in the United States, or are continuing their education in an accredited or bureau-approved postsecondary institution.
- "Graduates Employed in the Field" means graduates who beginning within six months after a student completes the applicable educational program are gainfully employed, whose employment has been reported, and for whom the institution has documented verification of employment. For occupations for which the state requires passing an examination, the six months period begins after the announcement of the examination results for the first examination available after a student completes an applicable educational program.
- "Placement Rate Employed in the Field" is calculated by dividing the number of graduates gainfully employed in the field by the number of graduates available for employment.
- "Number of Graduates Taking Exam" is the number of graduates who took the first available exam in the reported calendar

Published: December 1, 2016

Page 6 of 9



2090 Warm Springs Ct. Suite 100, Fremont CA 94539 (510) 259-9696, www. shintraining.com

- "First Available Exam Date" is the date for the first available exam after a student completed a program.
- "Passage Rate" is calculated by dividing the number of graduates who passed the exam by the number of graduates who took the reported licensing exam.
- "Number Who Passed First Available Exam" is the number of graduates who took and passed the first available licensing exam after completing the program.
- "Salary" is as reported by graduate or graduate's employer.
- "No Salary Information Reported" is the number of graduates for whom, after making reasonable attempts, the school was not able to obtain salary information.

Published: December 1, 2016

Page 7 of 9



## Shin Shin Training Center 2090 Warm Springs Ct. Suite 100, Fremont CA 94539

(510) 259-9696, www. shintraining.com

#### **STUDENT'S RIGHT TO CANCEL**

Student has the right to cancel this agreement with the school or withdraw from this program, and obtains a refund
without any penalty or obligation according to below refund policy. Student also has the right to retake the course
for free within one physical year if it has a seat available on that time.

The Student has the right to cancel the enrollment agreement and obtain a refund of charges paid through attendance at the first class session, or the seventh day after enrollment, whichever is later.

Published: December 1, 2016

Page 8 of 9



2090 Warm Springs Ct. Suite 100, Fremont CA 94539 (510) 259-9696, www. shintraining.com

SCHOOL PERFORMANCE FACT SHEET
CALENDAR YEARS 2017 & 2018
Computer Drafting with AutoCAD 160 Hours

#### On-Time Completion Rates (Graduation Rates)

Includes data for the two calendar years prior to reporting

Calendar Year	Number of Students Who Began the Program	Students Available for Graduation	Number of On- Time Graduates	On-Time Completion Rate
2017	0	0	0	0
2018	0	0	0	0

Student's Initials:	Date:	
Initial only after vo	ou have had sufficient tim	e to read and understand the information.

#### Job Placement Rates (includes data for the two calendar years prior to reporting)

Calendar Year	Number of Students Who Began Program	Number of Graduates	Graduates Available for Employment	Graduates Employed in the Field	Placement Rate % Employed in the Field
2017	0	0	0	0	0
2018	0	0	0	0	0

You may obtain from the institution a list of the employment positions determined to be in the field for which a student received education and training. Student can requested through email.

Students who complete Business Intelligence Class at Shin Shin Training Center should be qualified for the following job positions:

- AutoCAD Drafter/Designer
- Architect Drafter
- CAD Drafter & Documentation

- Total Station Drafter
- Project Manager
- Residential Architect Designer Drafter

Information can be found at Bureau of Labor Statistics (https://www.bls.gov/home.htm)

Published: December 1, 2016

Page 1 of 9



2090 Warm Springs Ct. Suite 100, Fremont CA 94539 (510) 259-9696, www.shintraining.com

#### Gainfully Employed Categories (includes data for the two calendar years prior to reporting)

#### Part-Time vs. Full-Time Employment

Calendar Year	Graduate Employed in the Field 20-29 Hours Per Week	Graduates Employed in the Field at Least 30 Hours Per Week	Total Graduates Employed in the Field
2017	0	0	0
2018	0	0	0

#### **Single Position vs. Concurrent Aggregated Position**

Calendar Year	Graduates Employed in the Field in a Single Position	Graduates Employed in the Field in Concurrent Aggregated Positions	Total Graduates Employed in the Field
2017	0	0	0
2018	0	0	0

#### **Self-Employed / Freelance Position**

Calendar Year	Graduates Employed who are Self- Employed or Working Freelance	Total Graduates Employed in the Field
2017	0	0
2018	0	0

Student's Initials:	Date:		
Initial only after vo	ou have had sufficient time	to read and understand	the information.

Published: December 1, 2016

Page 2 of 9



## Shin Shin Training Center 2090 Warm Springs Ct. Suite 100, Fremont CA 94539

(510) 259-9696, www. shintraining.com

#### **Institutional Employment**

Calendar Year	Graduates Employed in the Field who are Employed by the Institution, an Employer Owned by the Institution, or an Employer who Shares Ownership with the Institution.	Total Graduates Employed in the Field
2017	0	0
2018	0	0

Student's Initials: Initial only after you have	Date:e had sufficient time to read and understand the information.
This program doe	es not require state licensure.
Student's Initials: Initial only after you have	Date:e had sufficient time to read and understand the information.

#### Salary and Wage Information (includes data for the two calendar years prior to reporting)

Annual salary and wages reported for graduates employed in the field.

Calendar Year	2017	2018
Graduates Available for Employment	0	0
Graduates Employed in Field	0	0
\$40,001 - \$45,000	0	0
\$45,001 - \$50,000	0	0
\$50,001 - \$55,000	0	0
\$55,001 - \$60,000	0	0
\$60,001 - \$65,000	0	0
\$65,001 - \$70,000	0	0
\$70,001 - \$75,000	0	0
\$75,001 - \$80,000	0	0
\$80,001 - \$85,000	0	0
\$85,001 - \$90,000	0	0
\$90,001 - \$95,000	0	0
\$95,001 - \$100,000	0	0

Published: December 1, 2016

Page 3 of 9



# Shin Shin Training Center 2090 Warm Springs Ct. Suite 100, Fremont CA 94539 (510) 259-9696, www. shintraining.com

A list of sources used to substantiate salary disclosures is available from the school. Student can requested through email.			
Student's Initials: Initial only after you hav	Date:e had sufficient time to read and understand the information.		

Published: December 1, 2016

Page 4 of 9



# Shin Shin Training Center 2090 Warm Springs Ct. Suite 100, Fremont CA 94539 (510) 259-9696, www. shintraining.com

Cost of Educational Program			
otal charges for the program for students completing on time in 2017: \$4,950 otal charges may be higher for students that do not complete on time. otal charges for the program for students completing on time in 2018: \$4,950 otal charges may be higher for students that do not complete on time.			
Student's Initials:Date:			
Initial only after you have had sufficient time to read and unders	tand the information.		
Students at Shin Shin Training Center are not eligible for federal student loans. This institution does not meet the U.S. Department of Education criteria that would allow its students to participate in federal student aid programs.			
Student's Initials: Date:			
Student's Initials:Date: Initial only after you have had sufficient time to read and unders			
This fact sheet is filed with the Bureau for Private Postsecondary Education. Regardless of any information you may have relating to completion rates, placement rates, starting salaries, or license exam passage rates, this fact sheet contains the information as calculated pursuant to state law.			
Any questions a student may have regarding this fact sheet that have not been satisfactorily answered by the institution may be directed to the Bureau for Private Postsecondary Education at 2535 Capitol Oaks Drive, Suite 400, Sacramento, CA 95833, www.bppe.ca.gov, toll-free telephone number (888) 370-7589 or by fax (916) 263-1897.			
Student Name - Print			
Student Signature	Date		
School Official	Date		

Published: December 1, 2016

Page 5 of 9



2090 Warm Springs Ct. Suite 100, Fremont CA 94539 (510) 259-9696, www.shintraining.com

#### **Definitions**

- "Number of Students Who Began the Program" means the number of students who began a program who were scheduled to complete the program within 100% of the published program length within the reporting calendar year and excludes all students who cancelled during the cancellation period.
- "Students Available for Graduation" is the number of students who began the program minus the number of students who have died, been incarcerated, or been called to active military duty.
- "Number of On-time Graduates" is the number of students who completed the program within 100% of the published program length within the reporting calendar year.
- "On-time Completion Rate" is the number of on-time graduates divided by the number of students available for graduation.
- "150% Graduates" is the number of students who completed the program within 150% of the program length (includes on-time graduates).
- "150% Completion Rate" is the number of students who completed the program in the reported calendar year within 150% of the published program length, including on-time graduates, divided by the number of students available for graduation.
- "Graduates Available for Employment" means the number of graduates minus the number of graduates unavailable for employment.
- "Graduates Unavailable for Employment" means the graduates who, after graduation, die, become incarcerated, are called to active military duty, are international students that leave the United States or do not have a visa allowing employment in the United States, or are continuing their education in an accredited or bureau-approved postsecondary institution.
- "Graduates Employed in the Field" means graduates who beginning within six months after a student completes the applicable educational program are gainfully employed, whose employment has been reported, and for whom the institution has documented verification of employment. For occupations for which the state requires passing an examination, the six months period begins after the announcement of the examination results for the first examination available after a student completes an applicable educational program.
- "Placement Rate Employed in the Field" is calculated by dividing the number of graduates gainfully employed in the field by the number of graduates available for employment.
- "Number of Graduates Taking Exam" is the number of graduates who took the first available exam in the reported calendar

Published: December 1, 2016

Page 6 of 9



2090 Warm Springs Ct. Suite 100, Fremont CA 94539 (510) 259-9696, www. shintraining.com

- "First Available Exam Date" is the date for the first available exam after a student completed a program.
- "Passage Rate" is calculated by dividing the number of graduates who passed the exam by the number of graduates who took the reported licensing exam.
- "Number Who Passed First Available Exam" is the number of graduates who took and passed the first available licensing exam after completing the program.
- "Salary" is as reported by graduate or graduate's employer.
- "No Salary Information Reported" is the number of graduates for whom, after making reasonable attempts, the school was not able to obtain salary information.

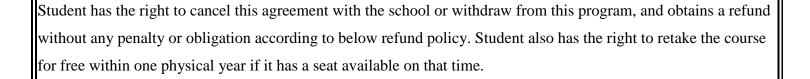
Published: December 1, 2016

Page 7 of 9



2090 Warm Springs Ct. Suite 100, Fremont CA 94539 (510) 259-9696, www.shintraining.com

#### **STUDENT'S RIGHT TO CANCEL**



The Student has the right to cancel	the enrollment agreement and	l obtain a refund of charges	s paid through
attendance at the first class session	n, or the seventh day after enrol	llment, whichever is later.	

Published: December 1, 2016

Page 8 of 9



2090 Warm Springs Ct. Suite 100, Fremont CA 94539 (510) 259-9696, www. shintraining.com

SCHOOL PERFORMANCE FACT SHEET
CALENDAR YEARS 2017 & 2018
General Building Construction 160 Hours

#### **On-Time Completion Rates (Graduation Rates)**

Includes data for the two calendar years prior to reporting.

Calendar Year	Number of Students Who Began the Program	Students Available for Graduation	Number of On- Time Graduates	On-Time Completion Rate
2017	7	7	7	100%
2018	8	8	8	100%

Student's initials	Date		
Initial only after vo	u have had sufficient tim	ne to read and understa	and the information.

#### Job Placement Rates (includes data for the two calendar years prior to reporting)

Calendar Year	Number of Students Who	Number of Graduates	Graduates Available for	Graduates Employed in the Field	Placement Rate % Employed in the Field
	Began Program		Employment		, ,
2017	7	7	7	6	86%
2018	8	8	7	7	100%

You may obtain from the institution a list of the employment positions determined to be in the field for which a student received education and training. Student can requested through email.

Students who complete Business Intelligence Class at Shin Shin Training Center should be qualified for the following job positions:

- Apprentice

Assistant Project Manager

Building Inspector

- Carpenter

Civil Engineer

Concrete Laborers

Construction Assistant

Construction Coordinator

Information can be found at Bureau of Labor Statistics (https://www.bls.gov/home.htm)

Published: December 1, 2016

Page 1 of 9



2090 Warm Springs Ct. Suite 100, Fremont CA 94539 (510) 259-9696, www.shintraining.com

#### Gainfully Employed Categories (includes data for the two calendar years prior to reporting)

#### Part-Time vs. Full-Time Employment

Calendar Year	Graduate Employed in the Field 20-29 Hours Per Week	Graduates Employed in the Field at Least 30 Hours Per Week	Total Graduates Employed in the Field
2017	0	6	6
2018	0	7	7

#### Single Position vs. Concurrent Aggregated Position

Calendar Year	Graduates Employed in the Field in a Single Position	Graduates Employed in the Field in Concurrent Aggregated Positions	Total Graduates Employed in the Field
2017	4	2	6
2018	7	0	7

#### **Self-Employed / Freelance Position**

Calendar Year	Graduates Employed who are Self-	Total Graduates
	Employed or Working Freelance	<b>Employed in the Field</b>
2017	2	6
2018	7	7

Student's Initials:	Date:	
Stildent's initials.	I JATA'	

Initial only after you have had sufficient time to read and understand the information.

#### **Institutional Employment**

Published: December 1, 2016

Page 2 of 9



2090 Warm Springs Ct. Suite 100, Fremont CA 94539 (510) 259-9696, www. shintraining.com

Calendar Year	Graduates Employed in the Field who are Employed by the Institution, an Employer Owned by the Institution, or an Employer who Shares Ownership with the Institution.	Total Graduates Employed in the Field
2017	0	6
2018	0	7

	Date:had sufficient time to read and understand the information.
This program doe	s not require state licensure.
·	Date:had sufficient time to read and understand the information.

#### Salary and Wage Information (includes data for the two calendar years prior to reporting)

Annual salary and wages reported for graduates employed in the field.

Calendar Year	2017	2018
Graduates Available for Employment	7	7
Graduates Employed in Field	6	7
\$40,001 - \$45,000	1	0
\$45,001 - \$50,000	0	0
\$50,001 - \$55,000	1	1
\$55,001 - \$60,000	0	0
\$60,001 - \$65,000	0	0
\$65,001 - \$70,000	0	1
\$70,001 - \$75,000	2	1
\$75,001 - \$80,000	0	2
\$80,001 - \$85,000	0	0
\$85,001 - \$90,000	0	1
\$90,001 - \$95,000	1	0
\$95,001 - \$100,000	0	0
Over \$100,000	0	0
No Salary Information Reported	1	1

Published: December 1, 2016

Page 3 of 9



# Shin Shin Training Center 2090 Warm Springs Ct. Suite 100, Fremont CA 94539 (510) 259-9696, www. shintraining.com

A list of sources used to su	ubstantiate salary disclosures is a	available from the school. S	tudent can requested throu	gh email.
	Date: ve had sufficient time to read a			

Published: December 1, 2016

Page 4 of 9



# Shin Shin Training Center 2090 Warm Springs Ct. Suite 100, Fremont CA 94539 (510) 259-9696, www. shintraining.com

Cost of Educational Program	
otal charges for the program for students completing on time in 2017: \$6,000 otal charges may be higher for students that do not complete on time. otal charges for the program for students completing on time in 2018: \$6,000 otal charges may be higher for students that do not complete on time.	
Student's Initials:Date:Date:Date:	
-	ible for federal student loans. This institution does not meet the U.S. students to participate in federal student aid programs.
Student's Initials:Date: Initial only after you have had sufficient time to read and understand the information.	
This fact sheet is filed with the Bureau for Private Postsecondary Education. Regardless of any information you may have relating to completion rates, placement rates, starting salaries, or license exam passage rates, this fact sheet contains the information as calculated pursuant to state law.	
Any questions a student may have regarding this fact sheet that have not been satisfactorily answered by the institution may be directed to the Bureau for Private Postsecondary Education at 2535 Capitol Oaks Drive, Suite 400, Sacramento, CA 95833, www.bppe.ca.gov, toll-free telephone number (888) 370-7589 or by fax (916) 263-1897.	
Student Name - Print	-
Student Signature	Date
School Official	Date

Published: December 1, 2016

Page 5 of 9



2090 Warm Springs Ct. Suite 100, Fremont CA 94539 (510) 259-9696, www.shintraining.com

#### **Definitions**

- "Number of Students Who Began the Program" means the number of students who began a program who were scheduled to complete the program within 100% of the published program length within the reporting calendar year and excludes all students who cancelled during the cancellation period.
- "Students Available for Graduation" is the number of students who began the program minus the number of students who have died, been incarcerated, or been called to active military duty.
- "Number of On-time Graduates" is the number of students who completed the program within 100% of the published program length within the reporting calendar year.
- "On-time Completion Rate" is the number of on-time graduates divided by the number of students available for graduation.
- "150% Graduates" is the number of students who completed the program within 150% of the program length (includes on-time graduates).
- "150% Completion Rate" is the number of students who completed the program in the reported calendar year within 150% of the published program length, including on-time graduates, divided by the number of students available for graduation.
- "Graduates Available for Employment" means the number of graduates minus the number of graduates unavailable for employment.
- "Graduates Unavailable for Employment" means the graduates who, after graduation, die, become incarcerated, are called to active military duty, are international students that leave the United States or do not have a visa allowing employment in the United States, or are continuing their education in an accredited or bureau-approved postsecondary institution.
- "Graduates Employed in the Field" means graduates who beginning within six months after a student completes the applicable educational program are gainfully employed, whose employment has been reported, and for whom the institution has documented verification of employment. For occupations for which the state requires passing an examination, the six months period begins after the announcement of the examination results for the first examination available after a student completes an applicable educational program.
- "Placement Rate Employed in the Field" is calculated by dividing the number of graduates gainfully employed in the field by the number of graduates available for employment.
- "Number of Graduates Taking Exam" is the number of graduates who took the first available exam in the reported calendar year

Published: December 1, 2016

Page 6 of 9



2090 Warm Springs Ct. Suite 100, Fremont CA 94539 (510) 259-9696, www. shintraining.com

- "First Available Exam Date" is the date for the first available exam after a student completed a program.
- "Passage Rate" is calculated by dividing the number of graduates who passed the exam by the number of graduates who took the reported licensing exam.
- "Number Who Passed First Available Exam" is the number of graduates who took and passed the first available licensing exam after completing the program.
- "Salary" is as reported by graduate or graduate's employer.
- "No Salary Information Reported" is the number of graduates for whom, after making reasonable attempts, the school was not able to obtain salary information.

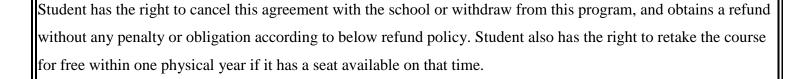
Published: December 1, 2016

Page 7 of 9



2090 Warm Springs Ct. Suite 100, Fremont CA 94539 (510) 259-9696, www.shintraining.com

#### **STUDENT'S RIGHT TO CANCEL**



The Student	has the righ	nt to cancel t	the enrollment	agreement a	and obtain	a refund	of charges	paid t	hrough
attendance a	t the first cl	ass session,	or the seventh	day after er	nrollment,	whicheve	er is later.		

Published: December 1, 2016

Page 8 of 9



2090 Warm Springs Ct. Suite 100, Fremont CA 94539 (510) 259-9696, www. shintraining.com

SCHOOL PERFORMANCE FACT SHEET
CALENDAR YEARS 2017 & 2018
Networking Professional Course 200 Hours

#### On-Time Completion Rates (Graduation Rates)

Includes data for the two calendar years prior to reporting.

Calendar Year	Number of Students Who Began the Program	Students Available for Graduation	Number of On- Time Graduates	On-Time Completion Rate
2017	0	0	0	0
2018	0	0	0	0

Student's Initials:	Date:	
Initial only after vo	ou have had sufficient tim	e to read and understand the information.

#### Job Placement Rates (includes data for the two calendar years prior to reporting)

Calendar	Number of	Number of	Graduates	Graduates Employed	Placement Rate %
Year	Students Who	Graduates	Available for	in the Field	Employed in the Field
	Began		Employment		
	Program				
2017	0	0	0	0	0
2018	0	0	0	0	0

You may obtain from the institution a list of the employment positions determined to be in the field for which a student received education and training. Student can requested through email.

Students who complete Business Intelligence Class at Shin Shin Training Center should be qualified for the following job positions:

- Service desk analyst.
- Network administrator
- Network engineer
- Network architect

- Network manager
- Wireless network engineer
- Telecommunications manager or specialist
- Pre-sales engineer

Published: December 1, 2016

Page 1 of 9



## Shin Shin Training Center 2090 Warm Springs Ct. Suite 100, Fremont CA 94539

(510) 259-9696, www. shintraining.com

Information can be found at Bureau of Labor Statistics (https://www.bls.gov/home.htm)

Published: December 1, 2016

Page 2 of 9



Student's Initials:

## Shin Shin Training Center

2090 Warm Springs Ct. Suite 100, Fremont CA 94539 (510) 259-9696, www.shintraining.com

#### Gainfully Employed Categories (includes data for the two calendar years prior to reporting)

#### Part-Time vs. Full-Time Employment

Calendar Year	Graduate Employed in the Field 20-29 Hours Per Week	Graduates Employed in the Field at Least 30 Hours Per Week	Total Graduates Employed in the Field
2017	0	0	0
2018	0	0	0

#### Single Position vs. Concurrent Aggregated Position

Calendar Year	Graduates Employed in the Field in a Single Position	Graduates Employed in the Field in Concurrent Aggregated Positions	Total Graduates Employed in the Field
2017	0	0	0
2018	0	0	0

#### **Self-Employed / Freelance Position**

Calendar Year	Graduates Employed who are Self- Employed or Working Freelance	Total Graduates Employed in the Field
2017	0	0
2018	0	0

otauciit 3 iiiitiai3.	Datc.		
Initial only after v	ou have had sufficient	time to read and u	inderstand the information

Published: December 1, 2016

Page 3 of 9



#### **Institutional Employment**

Calendar Year	Graduates Employed in the Field who are Employed by the Institution, an Employer Owned by the Institution, or an Employer who Shares Ownership with the Institution.	Total Graduates Employed in the Field
2017	0	0
2018	0	0

Student's Initials:		
Initial only after you ha	ve had sufficient ti	ime to read and understand the information.
This program do	es not requir	re state licensure.
Student's Initials:		ime to read and understand the information.
Salary and Wag	e Information (i	includes data for the two calendar years prior to reporting)
Annual salary and w	vages reported f	for graduates employed in the field.

Calendar Year	2017	2018
Graduates Available for Employment	0	0
Graduates Employed in Field	0	0
\$40,001 - \$45,000	0	0
\$45,001 - \$50,000	0	0
\$50,001 - \$55,000	0	0
\$55,001 - \$60,000	0	0
\$60,001 - \$65,000	0	0
\$65,001 - \$70,000	0	0
\$70,001 - \$75,000	0	0
\$75,001 - \$80,000	0	0
\$80,001 - \$85,000	0	0
\$85,001 - \$90,000	0	0
\$90,001 - \$95,000	0	0
\$95,001 - \$100,000	0	0
Over \$100,000	0	0
No Salary Information Reported	0	0

A list of sources used to substantiate salary disclosures is available from the school. Student can requested through email.

Published: December 1, 2016

Page 4 of 9



## Shin Shin Training Center 2090 Warm Springs Ct. Suite 100, Fremont CA 94539 (540) 950 9600 person thirty in the control of the

(510) 259-9696, www. shintraining.com

Student's Initials:Date: Initial only after you have had sufficient time to read and understand the information.						

Published: December 1, 2016

Page 5 of 9



Cost of Educ	ational Program
otal charges for the program for students completing of otal charges may be higher for students that do not control otal charges for the program for students completing of otal charges may be higher for students that do not control of the charges may be higher for students that do not control of the charges may be higher for students that do not control of the charges may be higher for students that do not control of the charges may be higher for students that do not control of the charges may be higher for students that do not control of the charges may be higher for students that do not control of the charges may be higher for students that do not control of the charges may be higher for students that do not control of the charges may be higher for students that do not control of the charges may be higher for students that do not control of the charges may be higher for students that do not control of the charges may be higher for students that do not control of the charges may be higher for students that do not control of the charges may be higher for students that do not control of the charges may be higher for students that do not control of the charges may be higher for students that do not control of the charges may be higher for students.	mplete on time. on time in 2018: \$4,950
Student's Initials:Date:	
Initial only after you have had sufficient time to read ar	
Students at Shin Shin Training Center are not eligible fo Department of Education criteria that would allow its studen	r federal student loans. This institution does not meet the U.S. nts to participate in federal student aid programs.
Student's Initials:Date: Initial only after you have had sufficient time to read ar	nd understand the information.
	ondary Education. Regardless of any information you may have ries, or license exam passage rates, this fact sheet contains the
	eet that have not been satisfactorily answered by the institution Education at 2535 Capitol Oaks Drive, Suite 400, Sacramento, 888) 370-7589 or by fax (916) 263-1897.
Student Name - Print	
Student Signature	Date
School Official	Date

Published: December 1, 2016

Page 6 of 9



2090 Warm Springs Ct. Suite 100, Fremont CA 94539 (510) 259-9696, www.shintraining.com

#### **Definitions**

- "Number of Students Who Began the Program" means the number of students who began a program who were scheduled to complete the program within 100% of the published program length within the reporting calendar year and excludes all students who cancelled during the cancellation period.
- "Students Available for Graduation" is the number of students who began the program minus the number of students who have died, been incarcerated, or been called to active military duty.
- "Number of On-time Graduates" is the number of students who completed the program within 100% of the published program length within the reporting calendar year.
- "On-time Completion Rate" is the number of on-time graduates divided by the number of students available for graduation.
- "150% Graduates" is the number of students who completed the program within 150% of the program length (includes on-time graduates).
- "150% Completion Rate" is the number of students who completed the program in the reported calendar year within 150% of the published program length, including on-time graduates, divided by the number of students available for graduation.
- "Graduates Available for Employment" means the number of graduates minus the number of graduates unavailable for employment.
- "Graduates Unavailable for Employment" means the graduates who, after graduation, die, become incarcerated, are called to active military duty, are international students that leave the United States or do not have a visa allowing employment in the United States, or are continuing their education in an accredited or bureau-approved postsecondary institution.
- "Graduates Employed in the Field" means graduates who beginning within six months after a student completes the applicable educational program are gainfully employed, whose employment has been reported, and for whom the institution has documented verification of employment. For occupations for which the state requires passing an examination, the six months period begins after the announcement of the examination results for the first examination available after a student completes an applicable educational program.
- "Placement Rate Employed in the Field" is calculated by dividing the number of graduates gainfully employed in the field by the number of graduates available for employment.
- "Number of Graduates Taking Exam" is the number of graduates who took the first available exam in the reported calendar

Published: December 1, 2016

Page 7 of 9



2090 Warm Springs Ct. Suite 100, Fremont CA 94539 (510) 259-9696, www. shintraining.com

- "First Available Exam Date" is the date for the first available exam after a student completed a program.
- "Passage Rate" is calculated by dividing the number of graduates who passed the exam by the number of graduates who took the reported licensing exam.
- "Number Who Passed First Available Exam" is the number of graduates who took and passed the first available licensing exam after completing the program.
- "Salary" is as reported by graduate or graduate's employer.
- "No Salary Information Reported" is the number of graduates for whom, after making reasonable attempts, the school was not able to obtain salary information.

Published: December 1, 2016

Page 8 of 9



## Shin Shin Training Center 2090 Warm Springs Ct. Suite 100, Fremont CA 94539

(510) 259-9696, www. shintraining.com

#### **STUDENT'S RIGHT TO CANCEL**

Student has the right to cancel this agreement with the school or withdraw from this program, and obtains a refund
without any penalty or obligation according to below refund policy. Student also has the right to retake the course
for free within one physical year if it has a seat available on that time.

The Student has the right to cancel the enrollment agreement and obtain a refund of charges paid through attendance at the first class session, or the seventh day after enrollment, whichever is later.

Published: December 1, 2016

Page 9 of 9



2090 Warm Springs Ct. Suite 100, Fremont CA 94539 (510) 259-9696, www. shintraining.com

SCHOOL PERFORMANCE FACT SHEET CALENDAR YEARS 2017 & 2018 Oracle Database Administration - 150 Hours

#### On-Time Completion Rates (Graduation Rates)

Includes data for the two calendar years prior to reporting.

Calendar Year	Number of Students Who Began the Program	Students Available for Graduation	Number of On- Time Graduates	On-Time Completion Rate
2017	0	0	0	0
2018	0	0	0	0

Student's Initials:	Date:	
Initial only after vo	ou have had sufficient time to	read and understand the information.

#### Job Placement Rates (includes data for the two calendar years prior to reporting)

Calendar	Number of	Number of	Graduates	Graduates	Placement Rate %
Year	Students	Graduates	Available for	Employed in the	Employed in the Field
	Who Began Program		Employment	Field	
2017	0	0	0	0	0
2018	0	0	0	0	0

You may obtain from the institution a list of the employment positions determined to be in the field for which a student received education and training. Student can requested through email.

Students who complete Business Intelligence Class at Shin Shin Training Center should be qualified for the following job positions:

- Oracle Database Administrator
- Development Database Administrator

Information can be found at Bureau of Labor Statistics (https://www.bls.gov/home.htm)

Published: December 1, 2016

Page 1 of 9



Published: December 1, 2016

Page 2 of 9



2090 Warm Springs Ct. Suite 100, Fremont CA 94539 (510) 259-9696, www.shintraining.com

#### Gainfully Employed Categories (includes data for the two calendar years prior to reporting)

#### Part-Time vs. Full-Time Employment

Calendar Year	Graduate Employed in the Field 20-29 Hours Per Week	Graduates Employed in the Field at Least 30 Hours Per Week	Total Graduates Employed in the Field
2017	0	5	5
2018	0	0	0

#### **Single Position vs. Concurrent Aggregated Position**

Calendar Year	Graduates Employed in the Field in a Single Position	Graduates Employed in the Field in Concurrent Aggregated Positions	Total Graduates Employed in the Field
2017	0	0	0
2018	0	0	0

Self-Employed of Employed of Employed of Employed of Employed on Employed on

#### <u>on</u>

Calendar Year	Graduates Employed who are Self- Employed or Working Freelance	Total Graduates Employed in the Field
2017	0	0
2018	0	0

Student's Initials: Date:

Initial only after you have had sufficient time to read and understand the information.

#### **Institutional Employment**

Published: December 1, 2016

Page 3 of 9



## Shin Shin Training Center 2090 Warm Springs Ct. Suite 100, Fremont CA 94539

(510) 259-9696, www. shintraining.com

Calendar Year	Graduates Employed in the Field who are Employed by the Institution, an Employer Owned by the Institution, or an Employer who Shares Ownership with the Institution.	Total Graduates Employed in the Field
2017	0	0
2018	0	0

Student's Initials:	Date: had sufficient time to read and understand the information.	
τhis program does	s not require state licensure.	
Student's Initials: Initial only after you have	Date:had sufficient time to read and understand the information.	

#### Salary and Wage Information (includes data for the two calendar years prior to reporting)

Annual salary and wages reported for graduates employed in the field.

Calendar Year	2017	2018
Graduates Available for Employment	0	0
Graduates Employed in Field	0	0
\$40,001 - \$45,000	0	0
\$45,001 - \$50,000	0	0
\$50,001 - \$55,000	0	0
\$55,001 - \$60,000	0	0
\$60,001 - \$65,000	0	0
\$65,001 - \$70,000	0	0
\$70,001 - \$75,000	0	0
\$75,001 - \$80,000	0	0
\$80,001 - \$85,000	0	0
\$85,001 - \$90,000	0	0
\$90,001 - \$95,000	0	0
\$95,001 - \$100,000	0	0
\$130,001 - \$135,000	0	0
No Salary Information Reported	0	0

Published: December 1, 2016

Page 4 of 9



	(510) 259-9696, www. shim	training.com	
A list of sources used to substantiate	salary disclosures is available from	the school. Student can requested through e	mail.
Student's Initials:Date:	icient time to read and understan	d the information.	

Published: December 1, 2016

Page 5 of 9



Published: December 1, 2016

Page 6 of 9



2090 Warm Springs Ct. Suite 100, Fremont CA 94539 (510) 259-9696, www. shintraining.com

#### **Definitions**

- "Number of Students Who Began the Program" means the number of students who began a program who were scheduled to complete the program within 100% of the published program length within the reporting calendar year and excludes all students who cancelled during the cancellation period.
- "Students Available for Graduation" is the number of students who began the program minus the number of students who have died, been incarcerated, or been called to active military duty.
- "Number of On-time Graduates" is the number of students who completed the program within 100% of the published program length within the reporting calendar year.
- "On-time Completion Rate" is the number of on-time graduates divided by the number of students available for graduation.
- "150% Graduates" is the number of students who completed the program within 150% of the program length (includes on-time graduates).
- "150% Completion Rate" is the number of students who completed the program in the reported calendar year within 150% of the published program length, including on-time graduates, divided by the number of students available for graduation.
- "Graduates Available for Employment" means the number of graduates minus the number of graduates unavailable for employment.
- "Graduates Unavailable for Employment" means the graduates who, after graduation, die, become incarcerated, are called to active military duty, are international students that leave the United States or do not have a visa allowing employment in the United States, or are continuing their education in an accredited or bureau-approved postsecondary institution.
- "Graduates Employed in the Field" means graduates who beginning within six months after a student completes the
  applicable educational program are gainfully employed, whose employment has been reported, and for whom the
  institution has documented verification of employment. For occupations for which the state requires passing an
  examination, the six months period begins after the announcement of the examination results for the first
  examination available after a student completes an applicable educational program.
- "Placement Rate Employed in the Field" is calculated by dividing the number of graduates gainfully employed in the field by the number of graduates available for employment.
- "Number of Graduates Taking Exam" is the number of graduates who took the first available exam in the reported calendar

Published: December 1, 2016

Page 7 of 9



2090 Warm Springs Ct. Suite 100, Fremont CA 94539 (510) 259-9696, www. shintraining.com

- "First Available Exam Date" is the date for the first available exam after a student completed a program.
- "Passage Rate" is calculated by dividing the number of graduates who passed the exam by the number of graduates who took the reported licensing exam.
- "Number Who Passed First Available Exam" is the number of graduates who took and passed the first available licensing exam after completing the program.
- "Salary" is as reported by graduate or graduate's employer.
- "No Salary Information Reported" is the number of graduates for whom, after making reasonable attempts, the school was not able to obtain salary information.

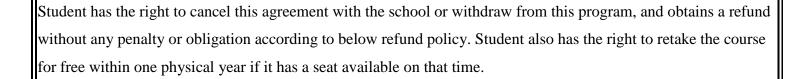
Published: December 1, 2016

Page 8 of 9



2090 Warm Springs Ct. Suite 100, Fremont CA 94539 (510) 259-9696, www.shintraining.com

#### STUDENT'S RIGHT TO CANCEL



The Student has the right to cancel the enrollment agreement and obtain a refund of charges paid through attendance at the first class session, or the seventh day after enrollment, whichever is later.

Published: December 1, 2016

Page 9 of 9



2090 Warm Springs Ct. Suite 100, Fremont CA 94539 (510) 259-9696, www. shintraining.com

SCHOOL PERFORMANCE FACT SHEET CALENDAR YEARS 2017 & 2018
Oracle EPM/Hyperion Application - 150 Hours

#### **On-Time Completion Rates (Graduation Rates)**

Includes data for the two calendar years prior to reporting.

Calendar Year	Number of Students Who Began the Program	Students Available for Graduation	Number of On- Time Graduates	On-Time Completion Rate
2017	0	0	0	0
2018	0	0	0	0

Student's Initials:	Date:
Initial only after you have	had sufficient time to read and understand the information.

#### Job Placement Rates (includes data for the two calendar years prior to reporting)

ĺ	Calendar	Number of	Number of	Graduates	Graduates Employed	Placement Rate %
	Year	Students Who	Graduates	Available for	in the Field	Employed in the Field
		Began		Employment		
		Program				
	2017	0	0	0	0	0
	2018	0	0	0	0	0

You may obtain from the institution a list of the employment positions determined to be in the field for which a student received education and training. Student can requested through email.

Students who complete Business Intelligence Class at Shin Shin Training Center should be qualified for the following job positions:

- Hyperion Planning Developer
- Data Integrator and EPM Developer
- Developer Analyst
- Hyperion Architect & Developer

- Hyperion Administrator
- Data Warehousing, Dashboard Development
- Associate Consultant EPM

Information can be found at Bureau of Labor Statistics (https://www.bls.gov/home.htm)

Published: December 1, 2016

Page 1 of 9



2090 Warm Springs Ct. Suite 100, Fremont CA 94539 (510) 259-9696, www.shintraining.com

#### Gainfully Employed Categories (includes data for the two calendar years prior to reporting)

#### Part-Time vs. Full-Time Employment

Calendar Year	Graduate Employed in the Field 20-29 Hours Per Week	Graduates Employed in the Field at Least 30 Hours Per Week	Total Graduates Employed in the Field
2017	0	0	0
2018	0	0	0

#### Single Position vs. Concurrent Aggregated Position

Calendar Year	Graduates Employed in the Field in a Single Position	Graduates Employed in the Field in Concurrent Aggregated Positions	Total Graduates Employed in the Field
2017	0	0	0
2018	0	0	0

#### **Self-Employed / Freelance Position**

Calendar Year	Graduates Employed who are Self- Employed or Working Freelance	Total Graduates Employed in the Field
2017	0	0
2018	0	0

Student's Initials: Date:
---------------------------

Initial only after you have had sufficient time to read and understand the information.

Published: December 1, 2016

Page 2 of 9



## Shin Shin Training Center 2090 Warm Springs Ct. Suite 100, Fremont CA 94539

(510) 259-9696, www. shintraining.com

#### **Institutional Employment**

Calendar Year	Graduates Employed in the Field who are Employed by the Institution, an Employer Owned by the Institution, or an Employer who Shares Ownership with the Institution.	Total Graduates Employed in the Field
2017	0	0
2018	0	0

Student's Initials:	Date:			
Only initial after you have	e had sufficient	t time to read and understand the information		
This program does not require state licensure.				
Student's Initials:	Date:			
Only initial after you have	e had sufficient	t time to read and understand the information		

#### Salary and Wage Information (includes data for the two calendar years prior to reporting)

Annual salary and wages reported for graduates employed in the field.

Calendar Year	2017	2018
Graduates Available for Employment	0	0
Graduates Employed in Field	0	0
\$40,001 - \$45,000	0	0
\$45,001 - \$50,000	0	0
\$50,001 - \$55,000	0	0
\$55,001 - \$60,000	0	0
\$60,001 - \$65,000	0	0
\$65,001 - \$70,000	0	0
\$70,001 - \$75,000	0	0
\$75,001 - \$80,000	0	0
\$80,001 - \$85,000	0	0
\$85,001 - \$90,000	0	0
\$90,001 - \$95,000	0	0
\$95,001 - \$100,000	0	0
Over \$100,000	0	0
No Salary Information Reported	0	0

Published: December 1, 2016

Page 3 of 9



A list of sources used to substantiate salary disclosure	es is available from the school. Student can requested through email.
Student's Initials:Date: Initial only after you have had sufficient time to re	
Cost of	Educational Program
Fotal charges for the program for students comple Fotal charges may be higher for students that do r Fotal charges for the program for students comple Fotal charges may be higher for students that do r	not complete on time. eting on time in 2018: \$4,950
Student's Initials:Date: Initial only after you have had sufficient time to re	
Students at Shin Shin Training Center are not eligib Department of Education criteria that would allow its sto	le for federal student loans. This institution does not meet the U.S. udents to participate in federal student aid programs.
Student's Initials:Date: Initial only after you have had sufficient time to re	
	ostsecondary Education. Regardless of any information you may have ng salaries, or license exam passage rates, this fact sheet contains the
, ,	act sheet that have not been satisfactorily answered by the institution ondary Education at 2535 Capitol Oaks Drive, Suite 400, Sacramento, mber (888) 370-7589 or by fax (916) 263-1897.
Student Name - Print	-
Student Signature	Date
School Official	Date

Published: December 1, 2016

Page 4 of 9



2090 Warm Springs Ct. Suite 100, Fremont CA 94539 (510) 259-9696, www. shintraining.com

#### **Definitions**

- "Number of Students Who Began the Program" means the number of students who began a program who were scheduled to complete the program within 100% of the published program length within the reporting calendar year and excludes all students who cancelled during the cancellation period.
- "Students Available for Graduation" is the number of students who began the program minus the number of students who have died, been incarcerated, or been called to active military duty.
- "Number of On-time Graduates" is the number of students who completed the program within 100% of the published program length within the reporting calendar year.
- "On-time Completion Rate" is the number of on-time graduates divided by the number of students available for graduation.
- "150% Graduates" is the number of students who completed the program within 150% of the program length (includes on-time graduates).
- "150% Completion Rate" is the number of students who completed the program in the reported calendar year within 150% of the published program length, including on-time graduates, divided by the number of students available for graduation.
- "Graduates Available for Employment" means the number of graduates minus the number of graduates unavailable for employment.
- "Graduates Unavailable for Employment" means the graduates who, after graduation, die, become incarcerated, are called to active military duty, are international students that leave the United States or do not have a visa allowing employment in the United States, or are continuing their education in an accredited or bureau-approved postsecondary institution.
- "Graduates Employed in the Field" means graduates who beginning within six months after a student completes the applicable educational program are gainfully employed, whose employment has been reported, and for whom the institution has documented verification of employment. For occupations for which the state requires passing an examination, the six months period begins after the announcement of the examination results for the first examination available after a student completes an applicable educational program.
- "Placement Rate Employed in the Field" is calculated by dividing the number of graduates gainfully employed in the field by the number of graduates available for employment.
- "Number of Graduates Taking Exam" is the number of graduates who took the first available exam in the reported calendar

Published: December 1, 2016

Page 5 of 9



2090 Warm Springs Ct. Suite 100, Fremont CA 94539 (510) 259-9696, www. shintraining.com

- "First Available Exam Date" is the date for the first available exam after a student completed a program.
- "Passage Rate" is calculated by dividing the number of graduates who passed the exam by the number of graduates who took the reported licensing exam.
- "Number Who Passed First Available Exam" is the number of graduates who took and passed the first available licensing exam after completing the program.
- "Salary" is as reported by graduate or graduate's employer.
- "No Salary Information Reported" is the number of graduates for whom, after making reasonable attempts, the school was not able to obtain salary information.

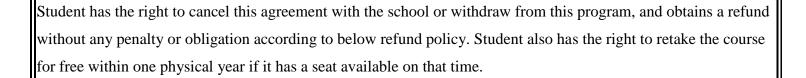
Published: December 1, 2016

Page 6 of 9



2090 Warm Springs Ct. Suite 100, Fremont CA 94539 (510) 259-9696, www.shintraining.com

#### **STUDENT'S RIGHT TO CANCEL**



The Student has the right to cancel the enrollment agreement and obtain a refund of charges paid through attendance at the first class session, or the seventh day after enrollment, whichever is later.

Published: December 1, 2016

Page 7 of 9



2090 Warm Springs Ct. Suite 100, Fremont CA 94539 (510) 259-9696, www. shintraining.com

SCHOOL PERFORMANCE FACT SHEET **CALENDAR YEARS 2017 & 2018 Oracle Financial Applications -**170 Hours

#### On-Time Completion Rates (Graduation Rates)

Includes data for the two calendar years prior to reporting.

Calendar Year	Number of Students Who Began the Program	Students Available for Graduation	Number of On- Time Graduates	On-Time Completion Rate
2017	3	3	3	100%
2018	1	1	1	100%

Student's Initials:	Date:			
Initial only after you	have had sufficient tir	me to read and u	inderstand the informati	on.

#### Job Placement Rates (includes data for the two calendar years prior to reporting)

Calendar Year	Number of Students Who Began Program	Number of Graduates	Graduates Available for Employment	Graduates Employed in the Field	Placement Rate % Employed in the Field
2017	3	3	3	3	100%
2018	1	1	1	1	100%

You may obtain from the institution a list of the employment positions determined to be in the field for which a student received education and training. Student can requested through email.

Students who complete Business Intelligence Class at Shin Shin Training Center should be qualified for the following job positions:

- Oracle Database Developer
- Oracle Reports Developer
- Enterprise Data Architect
- Oracle Cloud Financials Functional Consultant
- Oracle Financials Programmer

Information can be found at Bureau of Labor Statistics (https://www.bls.gov/home.htm)

Oracle Financial Techno Functional

Oracle Financials Business Analyst

**Data Architect** 

Published: December 1, 2016

Page 1 of 9



2090 Warm Springs Ct. Suite 100, Fremont CA 94539 (510) 259-9696, www.shintraining.com

#### Gainfully Employed Categories (includes data for the two calendar years prior to reporting)

#### Part-Time vs. Full-Time Employment

Calendar Year	Graduate Employed in the Field 20-29 Hours Per Week	Graduates Employed in the Field at Least 30 Hours Per Week	Total Graduates Employed in the Field
2017	0	3	3
2018	0	1	1

#### **Single Position vs. Concurrent Aggregated Position**

Calendar Year	Graduates Employed in the Field in a Single Position	Graduates Employed in the Field in Concurrent Aggregated Positions	Total Graduates Employed in the Field
2017	0	0	3
2018	1	0	1

#### Self-Employed / Freelance Position

Calendar Year	Graduates Employed who are Self- Employed or Working Freelance	Total Graduates Employed in the Field
2017	0	3
2018	0	1

Student's Initials: Date:	
---------------------------	--

Initial only after you have had sufficient time to read and understand the information.

Published: December 1, 2016

Page 2 of 9



#### **Institutional Employment**

Calendar Year	Graduates Employed in the Field who are Employed by the Institution, an Employer Owned by the Institution, or an Employer who Shares Ownership with the Institution.	Total Graduates Employed in the Field
2017	0	3
2018	0	1

2010		•	'
Student's Initials:	Date:		
		e to read and understand the	information.
This program do	oes not require	state licensure.	
Student's Initials: Initial only after you ha		 e to read and understand the	information.
Salary and Wag	ge Information <i>(inc</i>	cludes data for the two ca	lendar years prior to reporting)
Annual salary and	wages reported fo	or graduates employed in	the field.
alendar Year		2017	2018
raduates Available for Emplo	oyment	3	1
raduates Employed in Field		3	1
		O .	· ·

Graduates Employed in Field         3         1           \$40,001 - \$45,000         0         0           \$45,001 - \$50,000         0         0           \$50,001 - \$55,000         0         0           \$60,001 - \$65,000         0         0           \$65,001 - \$70,000         0         0           \$70,001 - \$75,000         0         0           \$75,001 - \$80,000         0         0           \$80,001 - \$85,000         1         0           \$85,001 - \$90,000         0         0           \$90,001 - \$95,000         1         1           \$95,001 - \$100,000         0         0	Calendar rear	2017	2010
\$40,001 - \$45,000  \$45,001 - \$50,000  \$50,001 - \$55,000  \$55,001 - \$60,000  \$60,001 - \$65,000  \$60,001 - \$70,000  \$70,001 - \$75,000  \$70,001 - \$80,000  \$75,001 - \$80	Graduates Available for Employment	3	1
\$45,001 - \$50,000 \$50,001 - \$55,000  \$55,001 - \$60,000  \$60,001 - \$65,000  \$60,001 - \$70,000  \$0  \$70,001 - \$75,000  \$75,001 - \$80,000  \$75,001 - \$80,000  \$80,001 - \$85,000  \$1  \$90,001 - \$95,000  \$0  \$0  \$0  \$0  \$0  \$0  \$0  \$0  \$0	Graduates Employed in Field	3	1
\$50,001 - \$55,000 0 0 0 0 0 0 0 0 0 0 0 0 0 0 0 0 0	\$40,001 - \$45,000	0	0
\$55,001 - \$60,000	\$45,001 - \$50,000	0	0
\$60,001 - \$65,000	\$50,001 - \$55,000	0	0
\$65,001 - \$70,000	\$55,001 - \$60,000	0	0
\$70,001 - \$75,000	\$60,001 - \$65,000	0	0
\$75,001 - \$80,000       0         \$80,001 - \$85,000       1         \$85,001 - \$90,000       0         \$90,001 - \$95,000       1         \$95,001 - \$100,000       0	\$65,001 - \$70,000	0	0
\$80,001 - \$85,000	\$70,001 - \$75,000	0	0
\$85,001 - \$90,000 0 0 \$90,001 - \$95,000 1 1 1 \$95,001 - \$100,000 0	\$75,001 - \$80,000	0	0
\$90,001 - \$95,000       1       1         \$95,001 - \$100,000       0       0	\$80,001 - \$85,000	1	0
<b>\$95,001 - \$100,000</b> 0	\$85,001 - \$90,000	0	0
	\$90,001 - \$95,000	1	1
Over \$100,000 1 0	\$95,001 - \$100,000	0	0
	Over \$100,000	1	0

Published: December 1, 2016

Page 3 of 9



## Shin Shin Training Center 2090 Warm Springs Ct. Suite 100, Fremont CA 94539

(510) 259-9696, www. shintraining.com

No Salary Information Reported	0	0
A list of sources used to substantiate salary	disclosures is available from the school	ol. Student can requested through email.
Student's Initials:Date: Initial only after you have had sufficient time to read and understand the information.		

Published: December 1, 2016

Page 4 of 9



Cost of Educational Progr	<u>ram</u>			
otal charges for the program for students completing on time in 2017: \$4,950 otal charges may be higher for students that do not complete on time. otal charges for the program for students completing on time in 2018: \$4,950 otal charges may be higher for students that do not complete on time.				
Student's Initials:Date:				
Initial only after you have had sufficient time to read and understand the	he information.			
Students at Shin Shin Training Center are not eligible for federal student Department of Education criteria that would allow its students to participate				
Student's Initials:Date: Initial only after you have had sufficient time to read and understand the	he information.			
This fact sheet is filed with the Bureau for Private Postsecondary Education relating to completion rates, placement rates, starting salaries, or license en information as calculated pursuant to state law.	• • • • • • • • • • • • • • • • • • • •			
Any questions a student may have regarding this fact sheet that have not been satisfactorily answered by the institution may be directed to the Bureau for Private Postsecondary Education at 2535 Capitol Oaks Drive, Suite 400, Sacramento, CA 95833, www.bppe.ca.gov, toll-free telephone number (888) 370-7589 or by fax (916) 263-1897.				
Student Name - Print				
Student Signature Da	ate			
School Official Da	ate			

Published: December 1, 2016

Page 5 of 9



2090 Warm Springs Ct. Suite 100, Fremont CA 94539 (510) 259-9696, www.shintraining.com

#### **Definitions**

- "Number of Students Who Began the Program" means the number of students who began a program who were scheduled to complete the program within 100% of the published program length within the reporting calendar year and excludes all students who cancelled during the cancellation period.
- "Students Available for Graduation" is the number of students who began the program minus the number of students who have died, been incarcerated, or been called to active military duty.
- "Number of On-time Graduates" is the number of students who completed the program within 100% of the published program length within the reporting calendar year.
- "On-time Completion Rate" is the number of on-time graduates divided by the number of students available for graduation.
- "150% Graduates" is the number of students who completed the program within 150% of the program length (includes on-time graduates).
- "150% Completion Rate" is the number of students who completed the program in the reported calendar year within 150% of the published program length, including on-time graduates, divided by the number of students available for graduation.
- "Graduates Available for Employment" means the number of graduates minus the number of graduates unavailable for employment.
- "Graduates Unavailable for Employment" means the graduates who, after graduation, die, become incarcerated, are called to active military duty, are international students that leave the United States or do not have a visa allowing employment in the United States, or are continuing their education in an accredited or bureau-approved postsecondary institution.
- "Graduates Employed in the Field" means graduates who beginning within six months after a student completes the applicable educational program are gainfully employed, whose employment has been reported, and for whom the institution has documented verification of employment. For occupations for which the state requires passing an examination, the six months period begins after the announcement of the examination results for the first examination available after a student completes an applicable educational program.
- "Placement Rate Employed in the Field" is calculated by dividing the number of graduates gainfully employed in the field by the number of graduates available for employment.
- "Number of Graduates Taking Exam" is the number of graduates who took the first available exam in the reported calendar

Published: December 1, 2016

Page 6 of 9



2090 Warm Springs Ct. Suite 100, Fremont CA 94539 (510) 259-9696, www. shintraining.com

- "First Available Exam Date" is the date for the first available exam after a student completed a program.
- "Passage Rate" is calculated by dividing the number of graduates who passed the exam by the number of graduates who took the reported licensing exam.
- "Number Who Passed First Available Exam" is the number of graduates who took and passed the first available licensing exam after completing the program.
- "Salary" is as reported by graduate or graduate's employer.
- "No Salary Information Reported" is the number of graduates for whom, after making reasonable attempts, the school was not able to obtain salary information.

Published: December 1, 2016

Page 7 of 9



2090 Warm Springs Ct. Suite 100, Fremont CA 94539 (510) 259-9696, www.shintraining.com

#### STUDENT'S RIGHT TO CANCEL

Student has the right to cancel this agreement with the school or withdraw from this program, and obtains a refund without any penalty or obligation according to below refund policy. Student also has the right to retake the course for free within one physical year if it has a seat available on that time.

The Student has the right to cancel the enrollment agreement and obtain a refund of charges paid through attendance at the first class session, or the seventh day after enrollment, whichever is later.

Published: December 1, 2016

Page 8 of 9



2090 Warm Springs Ct. Suite 100, Fremont CA 94539 (510) 259-9696, www.shintraining.com

# SCHOOL PERFORMANCE FACT SHEET CALENDAR YEARS 2017 & 2018 Oracle Supply Chain 150 Hours

#### On-Time Completion Rates (Graduation Rates)

Includes data for the two calendar years prior to reporting.

Calendar Year	Number of Students Who Began the Program	Students Available for Graduation	Number of On- Time Graduates	On-Time Completion Rate
2017	0	0	0	0
2018	0	0	0	0

Student's initials:	_Date:
1.40 1 1 60 1 1	

Initial only after you have had sufficient time to read and understand the information.

#### Job Placement Rates (includes data for the two calendar years prior to reporting)

Calendar Year	Number of Students Who Began Program	Number of Graduates	Graduates Available for Employment	Graduates Employed in the Field	Placement Rate % Employed in the Field
2017	0	0	0	0	0
2018	0	0	0	0	0

You may obtain from the institution a list of the employment positions determined to be in the field for which a student received education and training. Student can requested through email.

Students who complete Business Intelligence Class at Shin Shin Training Center should be qualified for the following job positions:

- Oracle Functional Supply Chain Consultant
- Oracle Supply Chain Management
- Oracle App Consultant
- Business Analyst
- Supply Chain Cloud Solutions Consultant

- Oracle Cloud Supply Chain Techno Functional Consultant
- Supply Chain Planning
- Implementation Consultant
- Programmer Analysts

Information can be found at Bureau of Labor Statistics (https://www.bls.gov/home.htm)

Published: December 1, 2016

Page 1 of 9



2090 Warm Springs Ct. Suite 100, Fremont CA 94539 (510) 259-9696, www.shintraining.com

#### Gainfully Employed Categories (includes data for the two calendar years prior to reporting)

#### Part-Time vs. Full-Time Employment

Calendar Year	Graduate Employed in the Field 20-29 Hours Per Week	Graduates Employed in the Field at Least 30 Hours Per Week	Total Graduates Employed in the Field
2017	0	0	0
2018	0	0	0

#### Single Position vs. Concurrent Aggregated Position

Calendar Year	Graduates Employed in the Field in a Single Position	Graduates Employed in the Field in Concurrent Aggregated Positions	Total Graduates Employed in the Field
2017	0	0	0
2018	0	0	0

#### **Self-Employed / Freelance Position**

Calendar Year	Graduates Employed who are Self- Employed or Working Freelance	Total Graduates Employed in the Field
2017	0	0
2018	0	0

Student's Initials:	Data:	

Initial only after you have had sufficient time to read and understand the information.

#### **Institutional Employment**

Published: December 1, 2016

Page 2 of 9



2090 Warm Springs Ct. Suite 100, Fremont CA 94539 (510) 259-9696, www. shintraining.com

Calendar Year	Graduates Employed in the Field who are Employed by the Institution, an Employer Owned by the Institution, or an Employer who Shares Ownership with the Institution.	Total Graduates Employed in the Field
2017	0	0
2018	0	0

Student's Initials:	Date:	
Initial only after you ha	ve had sufficient	time to read and understand the information.
This program do	es not requ	ire state licensure.
	•	
Student's Initials:	Date:	
		time to read and understand the information.
, , , , , , , , , , , , , , , , , , , ,		

#### Salary and Wage Information (includes data for the two calendar years prior to reporting)

Annual salary and wages reported for graduates employed in the field.

Calendar Year	2017	2018
Graduates Available for Employment	0	0
Graduates Employed in Field	0	0
\$40,001 - \$45,000	0	0
\$45,001 - \$50,000	0	0
\$50,001 - \$55,000	0	0
\$55,001 - \$60,000	0	0
\$60,001 - \$65,000	0	0
\$65,001 - \$70,000	0	0
\$70,001 - \$75,000	0	0
\$75,001 - \$80,000	0	0
\$80,001 - \$85,000	0	0
\$85,001 - \$90,000	0	0
\$90,001 - \$95,000	0	0
\$95,001 - \$100,000	0	0
Over \$100,000	0	0
No Salary Information Reported	0	0

A list of sources used to substantiate salary disclosures is available from the school. Student can requested through email.

Published: December 1, 2016

Page 3 of 9



## Shin Shin Training Center 2090 Warm Springs Ct. Suite 100, Fremont CA 94539 (540) 950 9600 person thirty in the control of the

(510) 259-9696, www. shintraining.com

Student's Initials:Date: Initial only after you have had sufficient time to read and understand the information.		

Published: December 1, 2016

Page 4 of 9



Cost of	Educational Program			
otal charges for the program for students completing on time in 2017: \$4,950 otal charges may be higher for students that do not complete on time. otal charges for the program for students completing on time in 2018: \$4,950 otal charges may be higher for students that do not complete on time.				
Student's Initials:Date:				
Initial only after you have had sufficient time to r	ead and understand the information.			
-	ible for federal student loans. This institution does not meet the U.S. students to participate in federal student aid programs.			
Student's Initials:Date:				
Initial only after you have had sufficient time to r	ead and understand the information.			
	ostsecondary Education. Regardless of any information you may have ag salaries, or license exam passage rates, this fact sheet contains the			
	act sheet that have not been satisfactorily answered by the institution ondary Education at 2535 Capitol Oaks Drive, Suite 400, Sacramento, mber (888) 370-7589 or by fax (916) 263-1897.			
Student Name - Print	-			
Student Signature	Date			
School Official	Date			

Published: December 1, 2016

Page 5 of 9



2090 Warm Springs Ct. Suite 100, Fremont CA 94539 (510) 259-9696, www.shintraining.com

#### **Definitions**

- "Number of Students Who Began the Program" means the number of students who began a program who were scheduled to complete the program within 100% of the published program length within the reporting calendar year and excludes all students who cancelled during the cancellation period.
- "Students Available for Graduation" is the number of students who began the program minus the number of students who have died, been incarcerated, or been called to active military duty.
- "Number of On-time Graduates" is the number of students who completed the program within 100% of the published program length within the reporting calendar year.
- "On-time Completion Rate" is the number of on-time graduates divided by the number of students available for graduation.
- "150% Graduates" is the number of students who completed the program within 150% of the program length (includes on-time graduates).
- "150% Completion Rate" is the number of students who completed the program in the reported calendar year within 150% of the published program length, including on-time graduates, divided by the number of students available for graduation.
- "Graduates Available for Employment" means the number of graduates minus the number of graduates unavailable for employment.
- "Graduates Unavailable for Employment" means the graduates who, after graduation, die, become incarcerated, are called to active military duty, are international students that leave the United States or do not have a visa allowing employment in the United States, or are continuing their education in an accredited or bureau-approved postsecondary institution.
- "Graduates Employed in the Field" means graduates who beginning within six months after a student completes the applicable educational program are gainfully employed, whose employment has been reported, and for whom the institution has documented verification of employment. For occupations for which the state requires passing an examination, the six months period begins after the announcement of the examination results for the first examination available after a student completes an applicable educational program.
- "Placement Rate Employed in the Field" is calculated by dividing the number of graduates gainfully employed in the field by the number of graduates available for employment.
- "Number of Graduates Taking Exam" is the number of graduates who took the first available exam in the reported calendar

Published: December 1, 2016

Page 6 of 9



2090 Warm Springs Ct. Suite 100, Fremont CA 94539 (510) 259-9696, www. shintraining.com

- "First Available Exam Date" is the date for the first available exam after a student completed a program.
- "Passage Rate" is calculated by dividing the number of graduates who passed the exam by the number of graduates who took the reported licensing exam.
- "Number Who Passed First Available Exam" is the number of graduates who took and passed the first available licensing exam after completing the program.
- "Salary" is as reported by graduate or graduate's employer.
- "No Salary Information Reported" is the number of graduates for whom, after making reasonable attempts, the school was not able to obtain salary information.

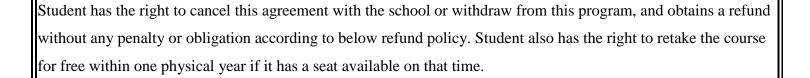
Published: December 1, 2016

Page 7 of 9



2090 Warm Springs Ct. Suite 100, Fremont CA 94539 (510) 259-9696, www.shintraining.com

#### STUDENT'S RIGHT TO CANCEL



The Student has the right to cancel the enrollment agreement and obtain a refund of charges paid through attendance at the first class session, or the seventh day after enrollment, whichever is later.

Published: December 1, 2016

Page 8 of 9



2090 Warm Springs Ct. Suite 100, Fremont CA 94539 (510) 259-9696, www. shintraining.com

# SCHOOL PERFORMANCE FACT SHEET CALENDAR YEARS 2017 & 2018 Residential Design 220 Hours

#### On-Time Completion Rates (Graduation Rates)

Includes data for the two calendar years prior to reporting.

Calendar Year	Number of Students Who Began the Program	Students Available for Graduation	Number of On- Time Graduates	On-Time Completion Rate
2017	18	18	18	100%
2018	26	26	26	100%

Student's Initials	:Date:		
Initial only after v	ou have had suffici	ent time to read and un	derstand the information.

#### Job Placement Rates (includes data for the two calendar years prior to reporting)

Ca	alendar Year	Number of Students Who Began Program	Number of Graduates	Graduates Available for Employment	Graduates Employed in the Field	Placement Rate % Employed in the Field
	2017	18	18	18	14	77%
	2018	26	26	26	19	73%

You may obtain from the institution a list of the employment positions determined to be in the field for which a student received education and training. Student can requested through email.

Students who complete Business Intelligence Class at Shin Shin Training Center should be qualified for the following job positions:

- Residential Overnight Professionals
- Architect Residential Remodel
- Case Assistant
- Product Coordinator

- Graphic Design
- Residential CAD Drafter/Designer
- Residential Interior Designer
- Design Coordinator

Information can be found at Bureau of Labor Statistics (https://www.bls.gov/home.htm)

Published: December 1, 2016

Page 1 of 9



2090 Warm Springs Ct. Suite 100, Fremont CA 94539 (510) 259-9696, www.shintraining.com

#### Gainfully Employed Categories (includes data for the two calendar years prior to reporting)

#### Part-Time vs. Full-Time Employment

Calendar Year	Graduate Employed in the Field 20-29 Hours Per Week	Graduates Employed in the Field at Least 30 Hours Per Week	Total Graduates Employed in the Field
2017	6	8	14
2018	11	8	19

#### **Single Position vs. Concurrent Aggregated Position**

Calendar Year	Graduates Employed in the Field in a Single Position	Graduates Employed in the Field in Concurrent Aggregated Positions	Total Graduates Employed in the Field
2017	10	4	14
2018	3	16	19

#### **Self-Employed / Freelance Position**

Calendar Year	Graduates Employed who are Self- Employed or Working Freelance	Total Graduates Employed in the Field
2017	7	14
2018	14	19

Student's Initials: \_\_\_\_\_ Date: \_\_\_\_

Initial only after you have had sufficient time to read and understand the information.

#### **Institutional Employment**

Published: December 1, 2016

Page 2 of 9



2090 Warm Springs Ct. Suite 100, Fremont CA 94539 (510) 259-9696, www. shintraining.com

Calendar Year	Graduates Employed in the Field who are Employed by the Institution, an Employer Owned by the Institution, or an Employer who Shares Ownership with the Institution.	Total Graduates Employed in the Field
2017	0	14
2018	0	19

Student's Initials:	Date:	
Initial only after you ha	ve had sufficient	time to read and understand the information.
This program do	es not requ	ire state licensure.
. •	•	
Student's Initials:	Date:	
Initial only after you ha	ve had sufficient	time to read and understand the information.

#### Salary and Wage Information (includes data for the two calendar years prior to reporting)

#### Annual salary and wages reported for graduates employed in the field.

Calendar Year	2017	2018
Graduates Available for Employment	18	26
Graduates Employed in Field	14	19
\$40,001 - \$45,000	2	3
\$45,001 - \$50,000	1	0
\$50,001 - \$55,000	3	2
\$55,001 - \$60,000	0	0
\$60,001 - \$65,000	1	4
\$65,001 - \$70,000	0	2
\$70,001 - \$75,000	0	1
\$75,001 - \$80,000	1	0
\$70,001 - \$75,000	1	0
\$85,001 - \$90,000	1	0
\$90,001 - \$95,000	0	0
\$95,001 - \$100,000	0	0
Over \$100,000	0	0
No Salary Information Reported	4	7
A 1' ( C ) 1 ( ' ( ) 1	P 1 2 2 1 1 C (I I	1.0( 1.1) 1. "

A list of sources used to substantiate salary disclosures is available from the school. Student can requested through email.

Published: December 1, 2016

Page 3 of 9



udent's Initials:	Date: e had sufficient time to			
itial only after you hav	e had sufficient time to	read and understan	d the information.	

Published: December 1, 2016

Page 4 of 9



<u>m</u>
6,000 6,000
e information.
pans. This institution does not meet the U.S. federal student aid programs.
e information.
Regardless of any information you may have am passage rates, this fact sheet contains the
peen satisfactorily answered by the institution 5 Capitol Oaks Drive, Suite 400, Sacramento, by fax (916) 263-1897.
e
e

Published: December 1, 2016

Page 5 of 9



2090 Warm Springs Ct. Suite 100, Fremont CA 94539 (510) 259-9696, www.shintraining.com

#### **Definitions**

- "Number of Students Who Began the Program" means the number of students who began a program who were scheduled to complete the program within 100% of the published program length within the reporting calendar year and excludes all students who cancelled during the cancellation period.
- "Students Available for Graduation" is the number of students who began the program minus the number of students who have died, been incarcerated, or been called to active military duty.
- "Number of On-time Graduates" is the number of students who completed the program within 100% of the published program length within the reporting calendar year.
- "On-time Completion Rate" is the number of on-time graduates divided by the number of students available for graduation.
- "150% Graduates" is the number of students who completed the program within 150% of the program length (includes on-time graduates).
- "150% Completion Rate" is the number of students who completed the program in the reported calendar year within 150% of the published program length, including on-time graduates, divided by the number of students available for graduation.
- "Graduates Available for Employment" means the number of graduates minus the number of graduates unavailable for employment.
- "Graduates Unavailable for Employment" means the graduates who, after graduation, die, become incarcerated, are called to active military duty, are international students that leave the United States or do not have a visa allowing employment in the United States, or are continuing their education in an accredited or bureau-approved postsecondary institution.
- "Graduates Employed in the Field" means graduates who beginning within six months after a student completes the applicable educational program are gainfully employed, whose employment has been reported, and for whom the institution has documented verification of employment. For occupations for which the state requires passing an examination, the six months period begins after the announcement of the examination results for the first examination available after a student completes an applicable educational program.
- "Placement Rate Employed in the Field" is calculated by dividing the number of graduates gainfully employed in the field by the number of graduates available for employment.
- "Number of Graduates Taking Exam" is the number of graduates who took the first available exam in the reported calendar

Published: December 1, 2016

Page 6 of 9



2090 Warm Springs Ct. Suite 100, Fremont CA 94539 (510) 259-9696, www. shintraining.com

- "First Available Exam Date" is the date for the first available exam after a student completed a program.
- "Passage Rate" is calculated by dividing the number of graduates who passed the exam by the number of graduates who took the reported licensing exam.
- "Number Who Passed First Available Exam" is the number of graduates who took and passed the first available licensing exam after completing the program.
- "Salary" is as reported by graduate or graduate's employer.
- "No Salary Information Reported" is the number of graduates for whom, after making reasonable attempts, the school was not able to obtain salary information.

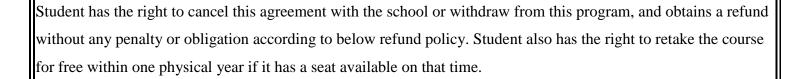
Published: December 1, 2016

Page 7 of 9



2090 Warm Springs Ct. Suite 100, Fremont CA 94539 (510) 259-9696, www. shintraining.com

#### **STUDENT'S RIGHT TO CANCEL**



The Student has the right to car	ncel the enrollment	agreement and obtain	a refund of charges	paid through
attendance at the first class sess	sion, or the seventh	day after enrollment.	whichever is later.	

Published: December 1, 2016

Page 8 of 9



2090 Warm Springs Ct. Suite 100, Fremont CA 94539 (510) 259-9696, www. shintraining.com

# SCHOOL PERFORMANCE FACT SHEET CALENDAR YEARS 2017 & 2018 SAS Certified Clinical Trial Programmer and Real Case Analyze Projects 120 Hours

#### On-Time Completion Rates (Graduation Rates)

Includes data for the two calendar years prior to reporting.

Calendar Year	Number of Students Who Began the Program	Students Available for Graduation	Number of On- Time Graduates	On-Time Completion Rate
2017	0	0	0	0
2018	0	0	0	0

Student's Initials:	_Date:
Initial only after you have ha	ad sufficient time to read and understand the information.

#### Job Placement Rates (includes data for the two calendar years prior to reporting)

Calendar Year	Number of Students Who Began Program	Number of Graduates	Graduates Available for Employment	Graduates Employed in the Field	Placement Rate % Employed in the Field
2017	0	0	0	0	0
2018	0	0	0	0	0

You may obtain from the institution a list of the employment positions determined to be in the field for which a student received education and training. Student can requested through email.

Students who complete Business Intelligence Class at Shin Shin Training Center should be qualified for the following job positions:

- Clinical Programmer
- Clinical Developer
- Statistical Programmer
- Biostatistical Programmer

- Mathematical Statistician
- Clinical Data Scientist
- Clinical Data Manager
- Clinical Database Programmer

Information can be found at Bureau of Labor Statistics (https://www.bls.gov/home.htm)

Published: December 1, 2016

Page 1 of 9



2090 Warm Springs Ct. Suite 100, Fremont CA 94539 (510) 259-9696, www. shintraining.com

#### Gainfully Employed Categories (includes data for the two calendar years prior to reporting)

#### Part-Time vs. Full-Time Employment

Calendar Year	Graduate Employed in the Field 20-29 Hours Per Week	Graduates Employed in the Field at Least 30 Hours Per Week	Total Graduates Employed in the Field
2017	0	0	0
2018	0	0	0

#### **Single Position vs. Concurrent Aggregated Position**

Calendar Year	Graduates Employed in the Field in a Single Position	Graduates Employed in the Field in Concurrent Aggregated Positions	Total Graduates Employed in the Field
2017	0	0	0
2018	0	0	0

#### **Self-Employed / Freelance Position**

Calendar Year	Graduates Employed who are Self- Employed or Working Freelance	Total Graduates Employed in the Field
2017	0	0
2018	0	0

Student's Initials:	Data:	

Initial only after you have had sufficient time to read and understand the information.

Published: December 1, 2016

Page 2 of 9



## Shin Shin Training Center 2090 Warm Springs Ct. Suite 100, Fremont CA 94539

(510) 259-9696, www. shintraining.com

#### **Institutional Employment**

Calendar Year	Graduates Employed in the Field who are Employed by the Institution, an Employer Owned by the Institution, or an Employer who Shares Ownership with the Institution.	Total Graduates Employed in the Field
2017	0	0
2018	0	0

Student's Initials:	Date:	
Initial only after you hav	e had sufficient t	ime to read and understand the information.
This program do	es not requi	re state licensure.
	•	
Student's Initials:	Date:	
	e had sufficient t	ime to read and understand the information.
, ,		

#### Salary and Wage Information (includes data for the two calendar years prior to reporting)

Annual salary and wages reported for graduates employed in the field.

2017	2018
0	0
0	0
0	0
0	0
0	0
0	0
0	0
0	0
0	0
0	0
0	0
0	0
0	0
0	0
0	0
0	0
	0 0 0 0 0 0 0 0

Published: December 1, 2016

Page 3 of 9



	(510) 259-3696, www. snintraining.com
A list of sources used to substantiate salary of	disclosures is available from the school. Student can requested through email.
Student's Initials:Date: Initial only after you have had sufficient t	time to read and understand the information.

Published: December 1, 2016

Page 4 of 9



Cost of Educational Program					
otal charges for the program for students completing on time in 2017: \$2,950 otal charges may be higher for students that do not complete on time. otal charges for the program for students completing on time in 2018: \$2,950 otal charges may be higher for students that do not complete on time.					
Student's Initials:Date: Initial only after you have had sufficient time to read and understand to	the information.				
Students at Shin Shin Training Center are not eligible for federal studen Department of Education criteria that would allow its students to participate					
Student's Initials:Date: Initial only after you have had sufficient time to read and understand to	the information.				
This fact sheet is filed with the Bureau for Private Postsecondary Education. Regardless of any information you may have relating to completion rates, placement rates, starting salaries, or license exam passage rates, this fact sheet contains the information as calculated pursuant to state law.					
Any questions a student may have regarding this fact sheet that have not been satisfactorily answered by the institution may be directed to the Bureau for Private Postsecondary Education at 2535 Capitol Oaks Drive, Suite 400, Sacramento, CA 95833, www.bppe.ca.gov, toll-free telephone number (888) 370-7589 or by fax (916) 263-1897.					
Student Name - Print					
Student Signature	Date				
School Official E	Date				

Published: December 1, 2016

Page 5 of 9



2090 Warm Springs Ct. Suite 100, Fremont CA 94539 (510) 259-9696, www.shintraining.com

#### **Definitions**

- "Number of Students Who Began the Program" means the number of students who began a program who were scheduled to complete the program within 100% of the published program length within the reporting calendar year and excludes all students who cancelled during the cancellation period.
- "Students Available for Graduation" is the number of students who began the program minus the number of students who have died, been incarcerated, or been called to active military duty.
- "Number of On-time Graduates" is the number of students who completed the program within 100% of the published program length within the reporting calendar year.
- "On-time Completion Rate" is the number of on-time graduates divided by the number of students available for graduation.
- "150% Graduates" is the number of students who completed the program within 150% of the program length (includes on-time graduates).
- "150% Completion Rate" is the number of students who completed the program in the reported calendar year within 150% of the published program length, including on-time graduates, divided by the number of students available for graduation.
- "Graduates Available for Employment" means the number of graduates minus the number of graduates unavailable for employment.
- "Graduates Unavailable for Employment" means the graduates who, after graduation, die, become incarcerated, are called to active military duty, are international students that leave the United States or do not have a visa allowing employment in the United States, or are continuing their education in an accredited or bureau-approved postsecondary institution.
- "Graduates Employed in the Field" means graduates who beginning within six months after a student completes the applicable educational program are gainfully employed, whose employment has been reported, and for whom the institution has documented verification of employment. For occupations for which the state requires passing an examination, the six months period begins after the announcement of the examination results for the first examination available after a student completes an applicable educational program.
- "Placement Rate Employed in the Field" is calculated by dividing the number of graduates gainfully employed in the field by the number of graduates available for employment.
- "Number of Graduates Taking Exam" is the number of graduates who took the first available exam in the reported calendar

Published: December 1, 2016

Page 6 of 9



2090 Warm Springs Ct. Suite 100, Fremont CA 94539 (510) 259-9696, www. shintraining.com

- "First Available Exam Date" is the date for the first available exam after a student completed a program.
- "Passage Rate" is calculated by dividing the number of graduates who passed the exam by the number of graduates who took the reported licensing exam.
- "Number Who Passed First Available Exam" is the number of graduates who took and passed the first available licensing exam after completing the program.
- "Salary" is as reported by graduate or graduate's employer.
- "No Salary Information Reported" is the number of graduates for whom, after making reasonable attempts, the school was not able to obtain salary information.

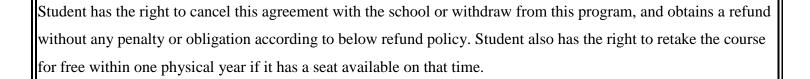
Published: December 1, 2016

Page 7 of 9



2090 Warm Springs Ct. Suite 100, Fremont CA 94539 (510) 259-9696, www.shintraining.com

#### STUDENT'S RIGHT TO CANCEL



The Student has the right to cancel the enrollment agreement and obtain a refund of charges paid through attendance at the first class session, or the seventh day after enrollment, whichever is later.

Published: December 1, 2016

Page 8 of 9



2090 Warm Springs Ct. Suite 100, Fremont CA 94539 (510) 259-9696, www. shintraining.com

# SCHOOL PERFORMANCE FACT SHEET CALENDAR YEARS 2017 & 2018 SAS Programming and Real Case Analyze 150 Hours

#### On-Time Completion Rates (Graduation Rates)

Includes data for the two calendar years prior to reporting.

Calendar Year	Number of Students Who Began the Program	Students Available for Graduation	Number of On- Time Graduates	On-Time Completion Rate
2017	15	15	15	100%
2018	7	7	7	100%

Student's Initials:	Date:	
_		

Initial only after you have had sufficient time to read and understand the information.

#### Job Placement Rates (includes data for the two calendar years prior to reporting)

Calendar	Number of	Number of	Graduates	Graduates Employed	Placement Rate %
Year	Students Who	Graduates	Available for	in the Field	Employed in the Field
	Began		Employment		
	Program				
2017	15	15	15	11	73%
2018	7	7	7	5	71%

You may obtain from the institution a list of the employment positions determined to be in the field for which a student received education and training. Student can requested through email.

Students who complete Business Intelligence Class at Shin Shin Training Center should be qualified for the following job positions:

- SAS Programmer
- Statistical Programmer
- Bio statistical Programmer
- SAS Programmer Analyst
- SAS Advanced Programmer

- SAS Administrator
- SAS Clinical Programmer
- Data Warehouse Associate Programmer Analyst
- Mathematical Statistician
- Research Support Programmer

Published: December 1, 2016

Page 1 of 9



2090 Warm Springs Ct. Suite 100, Fremont CA 94539 (510) 259-9696, www. shintraining.com

Information can be found at Bureau of Labor Statistics (https://www.bls.gov/home.htm)

#### Gainfully Employed Categories (includes data for the two calendar years prior to reporting)

#### Part-Time vs. Full-Time Employment

Calendar Year	Graduate Employed in the Field 20-29 Hours Per Week	Graduates Employed in the Field at Least 30 Hours Per Week	Total Graduates Employed in the Field
2017	0	11	11
2018	0	5	5

#### Single Position vs. Concurrent Aggregated Position

Calendar Year	Graduates Employed in the Field in a Single Position	Graduates Employed in the Field in Concurrent Aggregated Positions	Total Graduates Employed in the Field
2017	11	0	11
2018	5	0	5

#### Self-Employed / Freelance Position

Calendar Year	Graduates Employed who are Self- Employed or Working Freelance	Total Graduates Employed in the Field
2017	0	11
2018	0	5

Student's Initials:	Date:	

Initial only after you have had sufficient time to read and understand the information.

Published: December 1, 2016

Page 2 of 9



2090 Warm Springs Ct. Suite 100, Fremont CA 94539 (510) 259-9696, www. shintraining.com

#### **Institutional Employment**

Calendar Year	Graduates Employed in the Field who are Employed by the Institution, an Employer Owned by the Institution, or an Employer who Shares Ownership with the Institution.	Total Graduates Employed in the Field
2017	0	11
2018	0	5

Student's Initials:	Date:			
Initial only after you have	e had sufficient t	ime to read and understand the information.		
This program does not require state licensure.				
Student's Initials:	Date:			
Initial only after you have had sufficient time to read and understand the information.				
-				

#### Salary and Wage Information (includes data for the two calendar years prior to reporting)

Annual salary and wages reported for graduates employed in the field.

Calendar Year	2017	2018
Graduates Available for Employment	15	7
Graduates Employed in Field	11	5
\$70,001 - \$75,000	0	0
\$75,001 - \$80,000	1	0
\$80,001 - \$85,000	3	0
\$85,001 - \$90,000	0	0
\$90,001 - \$95,000	0	0
\$95,001 - \$100,000	0	2
\$105,001 - \$110,000	1	0
\$115,001 - \$120,000	1	0
\$120,001 - \$125,000	1	1
\$135,001 - \$140,000	1	1
No Salary Information Reported	3	1

A list of sources used to substantiate salary disclosures is available from the school. Student can requested through email.

Published: December 1, 2016

Page 3 of 9



Student's Initials:Date: Initial only after you have had sufficient time to read and understand the information.
Initial only after you have had sufficient time to read and understand the information.

Published: December 1, 2016

Page 4 of 9



Cost of	FEducational Program			
otal charges for the program for students completing on time in 2017: \$4,950 otal charges may be higher for students that do not complete on time. otal charges for the program for students completing on time in 2018: \$4,950 otal charges may be higher for students that do not complete on time.				
Student's Initials:Date: Initial only after you have had sufficient time to r				
	gible for federal student loans. This institution does not meet the U.S. is students to participate in federal student aid programs.			
Student's Initials:Date: Initial only after you have had sufficient time to read and understand the information.				
	Postsecondary Education. Regardless of any information you may have ng salaries, or license exam passage rates, this fact sheet contains the			
	fact sheet that have not been satisfactorily answered by the institution ondary Education at 2535 Capitol Oaks Drive, Suite 400, Sacramento, mber (888) 370-7589 or by fax (916) 263-1897.			
Student Name - Print	_			
Student Signature Date				
School Official	Date			

Published: December 1, 2016

Page 5 of 9



2090 Warm Springs Ct. Suite 100, Fremont CA 94539 (510) 259-9696, www.shintraining.com

#### **Definitions**

- "Number of Students Who Began the Program" means the number of students who began a program who were scheduled to complete the program within 100% of the published program length within the reporting calendar year and excludes all students who cancelled during the cancellation period.
- "Students Available for Graduation" is the number of students who began the program minus the number of students who have died, been incarcerated, or been called to active military duty.
- "Number of On-time Graduates" is the number of students who completed the program within 100% of the published program length within the reporting calendar year.
- "On-time Completion Rate" is the number of on-time graduates divided by the number of students available for graduation.
- "150% Graduates" is the number of students who completed the program within 150% of the program length (includes on-time graduates).
- "150% Completion Rate" is the number of students who completed the program in the reported calendar year within 150% of the published program length, including on-time graduates, divided by the number of students available for graduation.
- "Graduates Available for Employment" means the number of graduates minus the number of graduates unavailable for employment.
- "Graduates Unavailable for Employment" means the graduates who, after graduation, die, become incarcerated, are called to active military duty, are international students that leave the United States or do not have a visa allowing employment in the United States, or are continuing their education in an accredited or bureau-approved postsecondary institution.
- "Graduates Employed in the Field" means graduates who beginning within six months after a student completes the applicable educational program are gainfully employed, whose employment has been reported, and for whom the institution has documented verification of employment. For occupations for which the state requires passing an examination, the six months period begins after the announcement of the examination results for the first examination available after a student completes an applicable educational program.
- "Placement Rate Employed in the Field" is calculated by dividing the number of graduates gainfully employed in the field by the number of graduates available for employment.
- "Number of Graduates Taking Exam" is the number of graduates who took the first available exam in the reported calendar

Published: December 1, 2016

Page 6 of 9



2090 Warm Springs Ct. Suite 100, Fremont CA 94539 (510) 259-9696, www. shintraining.com

- "First Available Exam Date" is the date for the first available exam after a student completed a program.
- "Passage Rate" is calculated by dividing the number of graduates who passed the exam by the number of graduates who took the reported licensing exam.
- "Number Who Passed First Available Exam" is the number of graduates who took and passed the first available licensing exam after completing the program.
- "Salary" is as reported by graduate or graduate's employer.
- "No Salary Information Reported" is the number of graduates for whom, after making reasonable attempts, the school was not able to obtain salary information.

Published: December 1, 2016

Page 7 of 9



## Shin Shin Training Center 2090 Warm Springs Ct. Suite 100, Fremont CA 94539

(510) 259-9696, www. shintraining.com

#### **STUDENT'S RIGHT TO CANCEL**

Student has the right to cancel this agreement with the school or withdraw from this program, and obtains a refund
without any penalty or obligation according to below refund policy. Student also has the right to retake the course
for free within one physical year if it has a seat available on that time.

The	Student	has the	right t	o cancel	the enr	ollment	agree	ement	and o	obtain	a re	fund	of c	harges	paid	through
atte	ndance a	t the fir	st class	s session,	or the	seventh	day a	after e	enroll	ment,	whi	cheve	r is	later.		

Published: December 1, 2016

Page 8 of 9