

#### **School Performance Fact Sheet**

2016 & 2017 Calendar Years \*
Basic Life Support CPR (BLS CPR)
(Program Length: 4 hours)

#### **On-Time Completion Rates**

\* Includes data for the two calendar years prior to reporting.

Calendar Year	Number of Students Who Began the Program	Students Available for Graduation	Number of On-Time Graduates	On-Time Completion Rate
2016	0	0	0	0
2017	0	0	0	0

Student's Initials:	_ Date:	
Initial only after you have	sufficient time to read and understand the information	۱.

### **Job Placement Rates**

\* Includes data for the two calendar years prior to reporting.

Calendar Year	Number of Students Who Began Program	Number of Graduates	Graduates Available for Employment	Graduates Employed in the Field	Placement Rate% Employed in the Field
2016	0	0	0	0	0
2017	0	0	0	0	0

You may obtain from the institution a list of the employment positions determined to be in the field for which a student received education and training. To obtain a list of employment positions contact our information department at info@socal-emt-fire-training.com.

### **Gainfully Employed Categories**

\* Includes data for the two calendar years prior to reporting.

### Part-Time vs. Full-Time Employment

Calendar Year	Graduate Employed in the Field 20-29 Hours Per Week	Graduates Employed in the Field at Least 30 Hours Per Week	Total Graduates Employed in the Field
2016	0	0	0
2017	0	0	0

### **Single Position vs. Concurrent Aggregated Position**

Calendar Year	Graduates Employed in the Field in a Single Position	Graduates Employed in the Field in Concurrent Aggregated Positions	Total Graduates Employed in the Field
2016	0	0	0
2017	0	0	0

## **Self-Employed/Freelance Positions**

Calendar Year	Graduates Employed who are Self-Employed or Working Freelance	Total Graduates Employed in the Field
2016	0	0
2017	0	0

## **Institutional Employment**

Calendar Year	Graduates Employed in the Field who are Employed by the Institution, an Employer Owned by the Institution, or an Employer who Shares Ownership with the Institution	Total Graduates Employed in the Field
2016	0	0
2017	0	0

Student's Initials: _	Date:		
Initial only after voi	u have sufficient time f	to read and understand	d the information.

## **License Examination Passage Rates**

\* Includes data for the two calendar years prior to reporting.

Calendar Year	Number of Graduates in Calendar Year	Number of Graduates Taking Exam	Number Who Passed First Available Exam	Number Who Failed First Available Exam	Passage Rate
2016	0	0	0	0	0
2017	0	0	0	0	0

Licensure examination passage data is not available from the state agency administering the examination. We are unable to collect date from 0 graduates.

Student's Initials: _	Date:	
Initial only after yo	u have sufficient time t	to read and understand the information.

#### **Salary and Wage Information**

\* Includes data for the two calendar years prior to reporting.

Calendar Year	Graduates Available for Employment	Graduates Employed in Field	\$20,001 to \$25,000	\$35,001 to \$40,000	\$40,001 to \$45,000	\$45,001 to \$50,000	
2016	0	0	0	0	0	0	0
2017	0	0	0	0	0	0	0

A list of sources used to substantiate salary disclosures is available from the school. To obtain salary and wage information contact our information department at info@socal-emt-fire-training.com.

Student's Initials: _	Date:	
Initial only after you	u have sufficient time	to read and understand the information.

# **Cost of Education Program**

Total charges for the program for students completing on-time in 2017: \$50.00. Additional charges may be incurred if the program is not completed on-time.

Student's Initials: Date:	
nitial only after you have sufficient time	e to read and understand the information.
<u>Federa</u>	al Student Loan Debt
_	not eligible for federal student loans. This institution does n criteria that would allow its students to participate in
Student's Initials: Date: nitial only after you have sufficient time	e to read and understand the information.
nformation you may have relating to comp	Private Postsecondary Education. Regardless of any pletion rates, placement rates, starting salaries, or license ins the information as calculated pursuant to state law.
answered by the institution may be directe	ing this fact sheet that have not been satisfactorily do to the Bureau for Private Postsecondary Education at: 95798-0818, <a href="https://www.bppe.ca.gov">www.bppe.ca.gov</a> , P: 888.370.7589 or
	erformance Fact Sheet. The School Performance Fact school official prior to signing an enrollment agreement.
Student Name - Print	_
Student Signature	Date
School Official	 Date

\* = This program is new. Therefore, the number of students who graduate, the number of students who are placed, or the starting salary you can earn after finishing the educational program are unknown at this time. Information regarding general salary and placement statistics may be available from government sources or from the institution, but is not equivalent to actual performance data. This program was approved by the Bureau on 10/11/2017. As of 01/01/2020, two full years of data for this program will be available.

#### **Definitions**

- "Number of Students Who Began the Program" means the number of students who began a
  program who were scheduled to complete the program within 100% of the published program
  length within the reporting calendar year and excludes all students who cancelled during the
  cancellation period.
- "Students Available for Graduation" is the number of students who began the program minus the number of students who have died, been incarcerated, or been called to active military duty.
- "Number of On-time Graduates" is the number of students who completed the program within 100% of the published program length within the reporting calendar year.
- "On-time Completion Rate" is the number of on-time graduates divided by the number of students available for graduation.
- "150% Graduates" is the number of students who completed the program within 150% of the program length (includes on-time graduates).
- "150% Completion Rate" is the number of students who completed the program in the reported calendar year within 150% of the published program length, including on-time graduates, divided by the number of students available for graduation.
- "Graduates Available for Employment" means the number of graduates minus the number of graduates unavailable for employment.
- "Graduates Unavailable for Employment" means the graduates who, after graduation, die, become incarcerated, are called to active military duty, are international students that leave the United States or do not have a visa allowing employment in the United States, or are continuing their education in an accredited or bureau-approved postsecondary institution.
- "Graduates Employed in the Field" means graduates who beginning within six months after a student completes the applicable educational program are gainfully employed, whose employment has been reported, and for whom the institution has documented verification of employment. For occupations for which the state requires passing an examination, the six months period begins after the announcement of the examination results for the first examination available after a student completes an applicable educational program.
- "Placement Rate Employed in the Field" is calculated by dividing the number of graduates gainfully employed in the field by the number of graduates available for employment.
- "Number of Graduates Taking Exam" is the number of graduates who took the first available exam in the reported calendar year.

- "First Available Exam Date" is the date for the first available exam after a student completed a program.
- "Passage Rate" is calculated by dividing the number of graduates who passed the exam by the number of graduates who took the reported licensing exam.
- "Number Who Passed First Available Exam" is the number of graduates who took and passed the first available licensing exam after completing the program.
- "Salary" is as reported by graduate or graduate's employer.
- "No Salary Information Reported" is the number of graduates for whom, after making reasonable attempts, the school was not able to obtain salary information.

#### STUDENT'S RIGHT TO CANCEL

Student has the right to cancel and obtain a refund of charges paid through attendance at the first class session, or the seventh day after enrollment, whichever is later.

**Refund policy:** Students who have completed 60% or less of the period of attendance shall be issued a pro rata refund as follows: Students who cancel after the first day of class will be refunded 75% of tuition. Students who have completed more than 60% of class (After Class Day 2) will not receive a refund.

Notice of cancellation must be in writing. Withdrawal may be effectuated by the student's written notice or by the student's conduct, including, but not necessarily limited to, a student's lack of attendance.

If student has received federal student financial aid funds, the student is entitled to a refund of moneys not paid from federal student financial aid program funds.

To request a refund, please contact the following:

Sales Department

Email: <a href="mailto:sales@socal-emt-fire-training.com">sales@socal-emt-fire-training.com</a> (emails are responded to within 24 hours)

Please include in your email students name, date of enrollment and reason for requesting a refund. Refunds will be submitted within 45 days of receipt of refund request.



#### **School Performance Fact Sheet**

2016 & 2017 Calendar Years \*

Emergency Medical Technician – Basic (EMT-B) Classroom Version (Program Length: 146 hours of classroom training plus 24 hour internship)

#### **On-Time Completion Rates**

\* Includes data for the two calendar years prior to reporting.

Calendar Year	Number of Students Who Began the Program	Students Available for Graduation	Number of On-Time Graduates	On-Time Completion Rate
2016	0	0	0	0
2017	0	0	0	0

Student's Ini	tials:	Date:
Initial only at	fter you have ຣເ	ifficient time to read and understand the information.

#### **Job Placement Rates**

\* Includes data for the two calendar years prior to reporting.

Calendar Year	Number of Students Who Began Program	Number of Graduates	Graduates Available for Employment	Graduates Employed in the Field	Placement Rate% Employed in the Field
2016	0	0	0	0	0
2017	0	0	0	0	0

You may obtain from the institution a list of the employment positions determined to be in the field for which a student received education and training. To obtain a list of employment positions contact our information department at info@socal-emt-fire-training.com.

### **Gainfully Employed Categories**

\* Includes data for the two calendar years prior to reporting.

### Part-Time vs. Full-Time Employment

Calendar Year	Graduate Employed in the Field 20-29 Hours Per Week	Graduates Employed in the Field at Least 30 Hours Per Week	Total Graduates Employed in the Field
2016	0	0	0
2017	0	0	0

### **Single Position vs. Concurrent Aggregated Position**

Calendar Year	Graduates Employed in the Field in a Single Position	Graduates Employed in the Field in Concurrent Aggregated Positions	Total Graduates Employed in the Field
2016	0	0	0
2017	0	0	0

## **Self-Employed/Freelance Positions**

Calendar Year	Graduates Employed who are Self-Employed or Working Freelance	Total Graduates Employed in the Field
2016	0	0
2017	0	0

## **Institutional Employment**

Calendar Year	Graduates Employed in the Field who are Employed by the Institution, an Employer Owned by the Institution, or an Employer who Shares Ownership with the Institution	Total Graduates Employed in the Field
2016	0	0
2017	0	0

Student's Initials: _	Date:		
Initial only after you	u have sufficient time	to read and understand	d the information.

## **License Examination Passage Rates**

\* Includes data for the two calendar years prior to reporting.

Calendar Year	Number of Graduates in Calendar Year	Number of Graduates Taking Exam	Number Who Passed First Available Exam	Number Who Failed First Available Exam	Passage Rate
2016	0	0	0	0	0
2017	0	0	0	0	0

Licensure examination passage data is not available from the state agency administering the examination. We are unable to collect date from 0 graduates.

Student's Initials: _	Date:	
Initial only after yo	u have sufficient time	to read and understand the information.

#### **Salary and Wage Information**

\* Includes data for the two calendar years prior to reporting.

Calendar Year	Graduates Available for Employment	Employed	\$20,001 to \$25,000	\$35,001 to \$40,000	\$40,001 t \$45,000	, ,	,
2016	0	0	0	0	0	0	0
2017	0	0	0	0	0	0	0

A list of sources used to substantiate salary disclosures is available from the school. To obtain salary and wage information contact our information department at info@socal-emt-fire-training.com.

Student's Initials:	Date:		
Initial only after you	have sufficient time	ne to read and understand the informati	on.

## **Cost of Education Program**

Total charges for the program for students completing on-time in 2017: \$750.00. Additional charges may be incurred if the program is not completed on-time.

Student's Initials: Date: nitial only after you have sufficient time	to read and understand the information.			
Federal Student Loan Debt				
	ot eligible for federal student loans. This institution does criteria that would allow its students to participate in			
Student's Initials: Date: nitial only after you have sufficient time	to read and understand the information.			
nformation you may have relating to compl	Private Postsecondary Education. Regardless of any letion rates, placement rates, starting salaries, or license as the information as calculated pursuant to state law.			
answered by the institution may be directed	ng this fact sheet that have not been satisfactorily to the Bureau for Private Postsecondary Education at: 5798-0818, <a href="www.bppe.ca.gov">www.bppe.ca.gov</a> , P: 888.370.7589 or			
	rformance Fact Sheet. The School Performance Fact school official prior to signing an enrollment agreement.			
Student Name - Print				
Student Signature	Date			
School Official				

\* = This program is new. Therefore, the number of students who graduate, the number of students who are placed, or the starting salary you can earn after finishing the educational program are unknown at this time. Information regarding general salary and placement statistics may be available from government sources or from the institution, but is not equivalent to actual performance data. This program was approved by the Bureau on 10/11/2017. As of 01/01/2020, two full years of data for this program will be available.

#### **Definitions**

- "Number of Students Who Began the Program" means the number of students who began a
  program who were scheduled to complete the program within 100% of the published program
  length within the reporting calendar year and excludes all students who cancelled during the
  cancellation period.
- "Students Available for Graduation" is the number of students who began the program minus the number of students who have died, been incarcerated, or been called to active military duty.
- "Number of On-time Graduates" is the number of students who completed the program within 100% of the published program length within the reporting calendar year.
- "On-time Completion Rate" is the number of on-time graduates divided by the number of students available for graduation.
- "150% Graduates" is the number of students who completed the program within 150% of the program length (includes on-time graduates).
- "150% Completion Rate" is the number of students who completed the program in the reported calendar year within 150% of the published program length, including on-time graduates, divided by the number of students available for graduation.
- "Graduates Available for Employment" means the number of graduates minus the number of graduates unavailable for employment.
- "Graduates Unavailable for Employment" means the graduates who, after graduation, die, become incarcerated, are called to active military duty, are international students that leave the United States or do not have a visa allowing employment in the United States, or are continuing their education in an accredited or bureau-approved postsecondary institution.
- "Graduates Employed in the Field" means graduates who beginning within six months after a
  student completes the applicable educational program are gainfully employed, whose
  employment has been reported, and for whom the institution has documented verification of
  employment. For occupations for which the state requires passing an examination, the six
  months period begins after the announcement of the examination results for the first
  examination available after a student completes an applicable educational program.
- "Placement Rate Employed in the Field" is calculated by dividing the number of graduates gainfully employed in the field by the number of graduates available for employment.
- "Number of Graduates Taking Exam" is the number of graduates who took the first available exam in the reported calendar year.

- "First Available Exam Date" is the date for the first available exam after a student completed a program.
- "Passage Rate" is calculated by dividing the number of graduates who passed the exam by the number of graduates who took the reported licensing exam.
- "Number Who Passed First Available Exam" is the number of graduates who took and passed the first available licensing exam after completing the program.
- "Salary" is as reported by graduate or graduate's employer.
- "No Salary Information Reported" is the number of graduates for whom, after making reasonable attempts, the school was not able to obtain salary information.

#### STUDENT'S RIGHT TO CANCEL

Student has the right to cancel and obtain a refund of charges paid through attendance at the first class session, or the seventh day after enrollment, whichever is later.

\$250.00 registration fee is non-refundable. Students who have completed 60% or less of the period of attendance shall be issued a pro rata refund as follows: Students who cancel prior to attending class time will be issued a full tuition refund less non-refundable registration fee. Students who attend class time will have completed 60% of the course and will not receive a refund.

Notice of cancellation must be in writing. Withdrawal may be effectuated by the student's written notice or by the student's conduct, including, but not necessarily limited to, a student's lack of attendance.

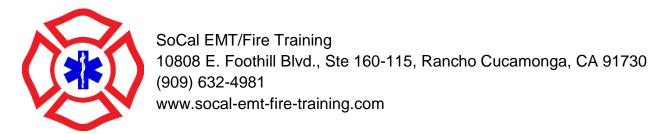
If student has received federal student financial aid funds, the student is entitled to a refund of moneys not paid from federal student financial aid program funds.

To request a refund, please contact the following:

Sales Department

Email: <a href="mailto:sales@socal-emt-fire-training.com">sales@socal-emt-fire-training.com</a> (emails are responded to within 24 hours)

Please include in your email students name, date of enrollment and reason for requesting a refund. Refunds will be submitted within 45 days of receipt of refund request.



### **School Performance Fact Sheet**

2016 & 2017 Calendar Years \*

Emergency Medical Technician – Basic (EMT-B) Hybrid Online Version (Program Length: 146 hours of classroom training plus 24 hour internship)

#### **On-Time Completion Rates**

\* Includes data for the two calendar years prior to reporting.

Calendar Year	Number of Students Who Began the Program	Students Available for Graduation	Number of On-Time Graduates	On-Time Completion Rate
2016	0	0	0	0
2017	0	0	0	0

Student's Initials:	Date:
Initial only after you have su	ufficient time to read and understand the information.

#### **Job Placement Rates**

\* Includes data for the two calendar years prior to reporting.

Calendar Year	Number of Students Who Began Program	Number of Graduates	Graduates Available for Employment	Graduates Employed in the Field	Placement Rate% Employed in the Field
2016	0	0	0	0	0
2017	0	0	0	0	0

You may obtain from the institution a list of the employment positions determined to be in the field for which a student received education and training. To obtain a list of employment positions contact our information department at info@socal-emt-fire-training.com.

### **Gainfully Employed Categories**

\* Includes data for the two calendar years prior to reporting.

### Part-Time vs. Full-Time Employment

Calendar Year	Graduate Employed in the Field 20-29 Hours Per Week	Graduates Employed in the Field at Least 30 Hours Per Week	Total Graduates Employed in the Field
2016	0	0	0
2017	0	0	0

## **Single Position vs. Concurrent Aggregated Position**

Calendar Year	Graduates Employed in the Field in a Single Position	Graduates Employed in the Field in Concurrent Aggregated Positions	Total Graduates Employed in the Field
2016	0	0	0
2017	0	0	0

## **Self-Employed/Freelance Positions**

Calendar Year	Graduates Employed who are Self-Employed or Working Freelance	Total Graduates Employed in the Field
2016	0	0
2017	0	0

## **Institutional Employment**

Calendar Year	Graduates Employed in the Field who are Employed by the Institution, an Employer Owned by the Institution, or an Employer who Shares Ownership with the Institution	Total Graduates Employed in the Field
2016	0	0
2017	0	0

Student's Initials:	Date:		
Initial only after you	have sufficient time	e to read and understa	and the information.

## **License Examination Passage Rates**

\* Includes data for the two calendar years prior to reporting.

Calendar Year	Number of Graduates in Calendar Year	Number of Graduates Taking Exam	Number Who Passed First Available Exam	Number Who Failed First Available Exam	Passage Rate
2016	0	0	0	0	0
2017	0	0	0	0	0

Licensure examination passage data is not available from the state agency administering the examination. We are unable to collect date from 0 graduates.

Student's Initials: _	Date:	
Initial only after yo	u have sufficient time	to read and understand the information.

#### **Salary and Wage Information**

\* Includes data for the two calendar years prior to reporting.

Calendar Year	Graduates Available for Employment	, ,	\$20,001 to \$25,000	\$35,001 to \$40,000	\$40,001 to \$45,000	\$45,001 t \$50,000	
2016	0	0	0	0	0	0	0
2017	0	0	0	0	0	0	0

A list of sources used to substantiate salary disclosures is available from the school. To obtain salary and wage information contact our information department at info@socal-emt-fire-training.com.

Student's Initials:	Date:		
Initial only after yo	ou have sufficient time	to read and understa	and the information.

## **Cost of Education Program**

Total charges for the program for students completing on-time in 2017: \$650.00. Additional charges may be incurred if the program is not completed on-time.

Student's Initials: Date:	to read and understand the information.
	I Student Loan Debt
Students at SoCal EMT/Fire Training are n	ot eligible for federal student loans. This institution does a criteria that would allow its students to participate in
Student's Initials: Date: nitial only after you have sufficient time	e to read and understand the information.
nformation you may have relating to compl	Private Postsecondary Education. Regardless of any letion rates, placement rates, starting salaries, or license as the information as calculated pursuant to state law.
answered by the institution may be directed	ng this fact sheet that have not been satisfactorily d to the Bureau for Private Postsecondary Education at: 5798-0818, <a href="https://www.bppe.ca.gov">www.bppe.ca.gov</a> , P: 888.370.7589 or
	rformance Fact Sheet. The School Performance Fact school official prior to signing an enrollment agreement.
Student Name - Print	
Student Signature	 Date
School Official	

\* = This program is new. Therefore, the number of students who graduate, the number of students who are placed, or the starting salary you can earn after finishing the educational program are unknown at this time. Information regarding general salary and placement statistics may be available from government sources or from the institution, but is not equivalent to actual performance data. This program was approved by the Bureau on 10/11/2017. As of 01/01/2020, two full years of data for this program will be available.

#### **Definitions**

- "Number of Students Who Began the Program" means the number of students who began a
  program who were scheduled to complete the program within 100% of the published program
  length within the reporting calendar year and excludes all students who cancelled during the
  cancellation period.
- "Students Available for Graduation" is the number of students who began the program minus the number of students who have died, been incarcerated, or been called to active military duty.
- "Number of On-time Graduates" is the number of students who completed the program within 100% of the published program length within the reporting calendar year.
- "On-time Completion Rate" is the number of on-time graduates divided by the number of students available for graduation.
- "150% Graduates" is the number of students who completed the program within 150% of the program length (includes on-time graduates).
- "150% Completion Rate" is the number of students who completed the program in the reported calendar year within 150% of the published program length, including on-time graduates, divided by the number of students available for graduation.
- "Graduates Available for Employment" means the number of graduates minus the number of graduates unavailable for employment.
- "Graduates Unavailable for Employment" means the graduates who, after graduation, die, become incarcerated, are called to active military duty, are international students that leave the United States or do not have a visa allowing employment in the United States, or are continuing their education in an accredited or bureau-approved postsecondary institution.
- "Graduates Employed in the Field" means graduates who beginning within six months after a
  student completes the applicable educational program are gainfully employed, whose
  employment has been reported, and for whom the institution has documented verification of
  employment. For occupations for which the state requires passing an examination, the six
  months period begins after the announcement of the examination results for the first
  examination available after a student completes an applicable educational program.
- "Placement Rate Employed in the Field" is calculated by dividing the number of graduates gainfully employed in the field by the number of graduates available for employment.
- "Number of Graduates Taking Exam" is the number of graduates who took the first available exam in the reported calendar year.

- "First Available Exam Date" is the date for the first available exam after a student completed a program.
- "Passage Rate" is calculated by dividing the number of graduates who passed the exam by the number of graduates who took the reported licensing exam.
- "Number Who Passed First Available Exam" is the number of graduates who took and passed the first available licensing exam after completing the program.
- "Salary" is as reported by graduate or graduate's employer.
- "No Salary Information Reported" is the number of graduates for whom, after making reasonable attempts, the school was not able to obtain salary information.

#### STUDENT'S RIGHT TO CANCEL

Student has the right to cancel and obtain a refund of charges paid through attendance at the first class session, or the seventh day after enrollment, whichever is later.

\$250.00 registration fee is non-refundable. Students who have completed 60% or less of the period of attendance shall be issued a pro rata refund as follows: Students who cancel within 30% of class (Class Days 1-6) will be refunded 75% of tuition less non-refundable registration fee, students who cancel within 60% of class (Class Days 7-12) will be refunded 50% of tuition less non-refundable registration fee. Students who have completed more than 60% of class (After Class Day 12) will not receive a refund.

Notice of cancellation must be in writing. Withdrawal may be effectuated by the student's written notice or by the student's conduct, including, but not necessarily limited to, a student's lack of attendance.

If student has received federal student financial aid funds, the student is entitled to a refund of moneys not paid from federal student financial aid program funds.

To request a refund, please contact the following:

Sales Department

Email: <a href="mailto:sales@socal-emt-fire-training.com">sales@socal-emt-fire-training.com</a> (emails are responded to within 24 hours)

Please include in your email students name, date of enrollment and reason for requesting a refund. Refunds will be submitted within 45 days of receipt of cancellation or withdrawal.



#### **School Performance Fact Sheet**

2016 & 2017 Calendar Years \*
Emergency Medical Technician – Refresher
(Program Length: 3 days, 8:00 am to 5:00 pm)

#### **On-Time Completion Rates**

\* Includes data for the two calendar years prior to reporting.

Calendar Year	Number of Students Who Began the Program	Students Available for Graduation	Number of On-Time Graduates	On-Time Completion Rate
2016	0	0	0	0
2017	0	0	0	0

Student's Initials:	Date:	
Initial only after you have	ve sufficient ti	me to read and understand the information.

#### **Job Placement Rates**

\* Includes data for the two calendar years prior to reporting.

Calendar Year	Number of Students Who Began Program	Number of Graduates	Graduates Available for Employment	Graduates Employed in the Field	Placement Rate% Employed in the Field
2016	0	0	0	0	0
2017	0	0	0	0	0

You may obtain from the institution a list of the employment positions determined to be in the field for which a student received education and training. To obtain a list of employment positions contact our information department at info@socal-emt-fire-training.com.

### **Gainfully Employed Categories**

\* Includes data for the two calendar years prior to reporting.

### Part-Time vs. Full-Time Employment

Calendar Year	Graduate Employed in the Field 20-29 Hours Per Week	Graduates Employed in the Field at Least 30 Hours Per Week	Total Graduates Employed in the Field
2016	0	0	0
2017	0	0	0

### **Single Position vs. Concurrent Aggregated Position**

Calendar Year	Graduates Employed in the Field in a Single Position	Graduates Employed in the Field in Concurrent Aggregated Positions	Total Graduates Employed in the Field
2016	0	0	0
2017	0	0	0

## **Self-Employed/Freelance Positions**

Calendar Year	Graduates Employed who are Self-Employed or Working Freelance	Total Graduates Employed in the Field
2016	0	0
2017	0	0

## **Institutional Employment**

Calendar Year	Graduates Employed in the Field who are Employed by the Institution, an Employer Owned by the Institution, or an Employer who Shares Ownership with the Institution	Total Graduates Employed in the Field
2016	0	0
2017	0	0

Student's Initials:	_ Date:
Initial only after you have s	sufficient time to read and understand the information.

## **License Examination Passage Rates**

\* Includes data for the two calendar years prior to reporting.

Calendar Year	Number of Graduates in Calendar Year	Number of Graduates Taking Exam	Number Who Passed First Available Exam	Number Who Failed First Available Exam	Passage Rate
2016	0	0	0	0	0
2017	0	0	0	0	0

Licensure examination passage data is not available from the state agency administering the examination. We are unable to collect date from 0 graduates.

Student's Initials: _	Date:	
Initial only after you	u have sufficient time to	read and understand the information.

#### **Salary and Wage Information**

\* Includes data for the two calendar years prior to reporting.

Calendar Year	Graduates Available for Employment	Graduates Employed in Field	\$20,001 to \$25,000	\$35,001 to \$40,000	\$40,001 to \$45,000		,
2016	0	0	0	0	0	0	0
2017	0	0	0	0	0	0	0

A list of sources used to substantiate salary disclosures is available from the school. To obtain salary and wage information contact our information department at info@socal-emt-fire-training.com.

Student's Initials:	Date:		
Initial only after yo	ou have sufficient time	to read and understa	nd the information.

## **Cost of Education Program**

Total charges for the program for students completing on-time in 2017: \$150.00. Additional charges may be incurred if the program is not completed on-time.

Student's Initials: Date:	
nitial only after you have sufficient time	e to read and understand the information.
<u>Federa</u>	ll Student Loan Debt
_	not eligible for federal student loans. This institution does n criteria that would allow its students to participate in
Student's Initials: Date: nitial only after you have sufficient time	e to read and understand the information.
nformation you may have relating to comp	Private Postsecondary Education. Regardless of any pletion rates, placement rates, starting salaries, or license his the information as calculated pursuant to state law.
answered by the institution may be directed	ng this fact sheet that have not been satisfactorily d to the Bureau for Private Postsecondary Education at: 95798-0818, <a href="https://www.bppe.ca.gov">www.bppe.ca.gov</a> , P: 888.370.7589 or
	erformance Fact Sheet. The School Performance Fact school official prior to signing an enrollment agreement.
Student Name - Print	<del>-</del>
Student Signature	Date
School Official	Date

\* = This program is new. Therefore, the number of students who graduate, the number of students who are placed, or the starting salary you can earn after finishing the educational program are unknown at this time. Information regarding general salary and placement statistics may be available from government sources or from the institution, but is not equivalent to actual performance data. This program was approved by the Bureau on 10/11/2017. As of 01/01/2020, two full years of data for this program will be available.

#### **Definitions**

- "Number of Students Who Began the Program" means the number of students who began a
  program who were scheduled to complete the program within 100% of the published program
  length within the reporting calendar year and excludes all students who cancelled during the
  cancellation period.
- "Students Available for Graduation" is the number of students who began the program minus the number of students who have died, been incarcerated, or been called to active military duty.
- "Number of On-time Graduates" is the number of students who completed the program within 100% of the published program length within the reporting calendar year.
- "On-time Completion Rate" is the number of on-time graduates divided by the number of students available for graduation.
- "150% Graduates" is the number of students who completed the program within 150% of the program length (includes on-time graduates).
- "150% Completion Rate" is the number of students who completed the program in the reported calendar year within 150% of the published program length, including on-time graduates, divided by the number of students available for graduation.
- "Graduates Available for Employment" means the number of graduates minus the number of graduates unavailable for employment.
- "Graduates Unavailable for Employment" means the graduates who, after graduation, die, become incarcerated, are called to active military duty, are international students that leave the United States or do not have a visa allowing employment in the United States, or are continuing their education in an accredited or bureau-approved postsecondary institution.
- "Graduates Employed in the Field" means graduates who beginning within six months after a
  student completes the applicable educational program are gainfully employed, whose
  employment has been reported, and for whom the institution has documented verification of
  employment. For occupations for which the state requires passing an examination, the six
  months period begins after the announcement of the examination results for the first
  examination available after a student completes an applicable educational program.
- "Placement Rate Employed in the Field" is calculated by dividing the number of graduates gainfully employed in the field by the number of graduates available for employment.
- "Number of Graduates Taking Exam" is the number of graduates who took the first available exam in the reported calendar year.

- "First Available Exam Date" is the date for the first available exam after a student completed a program.
- "Passage Rate" is calculated by dividing the number of graduates who passed the exam by the number of graduates who took the reported licensing exam.
- "Number Who Passed First Available Exam" is the number of graduates who took and passed the first available licensing exam after completing the program.
- "Salary" is as reported by graduate or graduate's employer.
- "No Salary Information Reported" is the number of graduates for whom, after making reasonable attempts, the school was not able to obtain salary information.

#### STUDENT'S RIGHT TO CANCEL

Student has the right to cancel and obtain a refund of charges paid through attendance at the first class session, or the seventh day after enrollment, whichever is later.

**Refund policy:** Students who have completed 60% or less of the period of attendance shall be issued a pro rata refund as follows: Students who cancel after the first day of class will be refunded 75% of tuition. Students who have completed more than 60% of class (After Class Day 2) will not receive a refund.

Notice of cancellation must be in writing. Withdrawal may be effectuated by the student's written notice or by the student's conduct, including, but not necessarily limited to, a student's lack of attendance.

If student has received federal student financial aid funds, the student is entitled to a refund of moneys not paid from federal student financial aid program funds.

To request a refund, please contact the following:

Sales Department

Email: <a href="mailto:sales@socal-emt-fire-training.com">sales@socal-emt-fire-training.com</a> (emails are responded to within 24 hours)

Please include in your email students name, date of enrollment and reason for requesting a refund. Refunds will be submitted within 45 days of receipt of refund request.



#### **School Performance Fact Sheet**

2016 & 2017 Calendar Years \*
24 Hours of EMT Continuing Education
(Program Length: 24 hours)

#### **On-Time Completion Rates**

\* Includes data for the two calendar years prior to reporting.

Calendar Year	Number of Students Who Began the Program	Students Available for Graduation	Number of On-Time Graduates	On-Time Completion Rate
2016	0	0	0	0
2017	0	0	0	0

Student's Initials:	Date:	
Initial only after you have	ve sufficient ti	me to read and understand the information.

### **Job Placement Rates**

\* Includes data for the two calendar years prior to reporting.

Calendar Year	Number of Students Who Began Program	Number of Graduates	Graduates Available for Employment	Graduates Employed in the Field	Placement Rate% Employed in the Field
2016	0	0	0	0	0
2017	0	0	0	0	0

You may obtain from the institution a list of the employment positions determined to be in the field for which a student received education and training. To obtain a list of employment positions contact our information department at info@socal-emt-fire-training.com.

### **Gainfully Employed Categories**

\* Includes data for the two calendar years prior to reporting.

### Part-Time vs. Full-Time Employment

Calendar Year	Graduate Employed in the Field 20-29 Hours Per Week	Graduates Employed in the Field at Least 30 Hours Per Week	Total Graduates Employed in the Field
2016	0	0	0
2017	0	0	0

### **Single Position vs. Concurrent Aggregated Position**

Calendar Year	Graduates Employed in the Field in a Single Position	Graduates Employed in the Field in Concurrent Aggregated Positions	Total Graduates Employed in the Field
2016	0	0	0
2017	0	0	0

## **Self-Employed/Freelance Positions**

Calendar Year	Graduates Employed who are Self-Employed or Working Freelance	Total Graduates Employed in the Field
2016	0	0
2017	0	0

## **Institutional Employment**

Calendar Year	Graduates Employed in the Field who are Employed by the Institution, an Employer Owned by the Institution, or an Employer who Shares Ownership with the Institution	Total Graduates Employed in the Field
2016	0	0
2017	0	0

Student's Initials:	_ Date:
Initial only after you have s	sufficient time to read and understand the information.

## **License Examination Passage Rates**

\* Includes data for the two calendar years prior to reporting.

Calendar Year	Number of Graduates in Calendar Year	Number of Graduates Taking Exam	Number Who Passed First Available Exam	Number Who Failed First Available Exam	Passage Rate
2016	0	0	0	0	0
2017	0	0	0	0	0

Licensure examination passage data is not available from the state agency administering the examination. We are unable to collect date from 0 graduates.

Student's Initials: _	Date:		
Initial only after you	u have sufficient time	to read and understand	the information.

#### **Salary and Wage Information**

\* Includes data for the two calendar years prior to reporting.

Calendar Year	Graduates Available for Employment	, ,	\$20,001 to \$25,000	\$35,001 to \$40,000	\$40,001 to \$45,000	\$45,001 t \$50,000	
2016	0	0	0	0	0	0	0
2017	0	0	0	0	0	0	0

A list of sources used to substantiate salary disclosures is available from the school. To obtain salary and wage information contact our information department at info@socal-emt-fire-training.com.

Student's Initials	: Date:	
Initial only after y	ou have sufficient time	to read and understand the information.

# **Cost of Education Program**

Total charges for the program for students completing on-time in 2017: \$50.00. Additional charges may be incurred if the program is not completed on-time.

Student's Initials: Date: nitial only after you have sufficient time to	
<u>Federal S</u>	Student Loan Debt
	eligible for federal student loans. This institution does criteria that would allow its students to participate in
Student's Initials: Date: nitial only after you have sufficient time to	
nformation you may have relating to complet	vate Postsecondary Education. Regardless of any tion rates, placement rates, starting salaries, or license the information as calculated pursuant to state law.
answered by the institution may be directed t	this fact sheet that have not been satisfactorily to the Bureau for Private Postsecondary Education at: 798-0818, <a href="https://www.bppe.ca.gov">www.bppe.ca.gov</a> , P: 888.370.7589 or
	ormance Fact Sheet. The School Performance Fact shool official prior to signing an enrollment agreement.
Student Name - Print	
Student Signature	Date
School Official	Date

\* = This program is new. Therefore, the number of students who graduate, the number of students who are placed, or the starting salary you can earn after finishing the educational program are unknown at this time. Information regarding general salary and placement statistics may be available from government sources or from the institution, but is not equivalent to actual performance data. This program was approved by the Bureau on 10/11/2017. As of 01/01/2020, two full years of data for this program will be available.

#### **Definitions**

- "Number of Students Who Began the Program" means the number of students who began a
  program who were scheduled to complete the program within 100% of the published program
  length within the reporting calendar year and excludes all students who cancelled during the
  cancellation period.
- "Students Available for Graduation" is the number of students who began the program minus the number of students who have died, been incarcerated, or been called to active military duty.
- "Number of On-time Graduates" is the number of students who completed the program within 100% of the published program length within the reporting calendar year.
- "On-time Completion Rate" is the number of on-time graduates divided by the number of students available for graduation.
- "150% Graduates" is the number of students who completed the program within 150% of the program length (includes on-time graduates).
- "150% Completion Rate" is the number of students who completed the program in the reported calendar year within 150% of the published program length, including on-time graduates, divided by the number of students available for graduation.
- "Graduates Available for Employment" means the number of graduates minus the number of graduates unavailable for employment.
- "Graduates Unavailable for Employment" means the graduates who, after graduation, die, become incarcerated, are called to active military duty, are international students that leave the United States or do not have a visa allowing employment in the United States, or are continuing their education in an accredited or bureau-approved postsecondary institution.
- "Graduates Employed in the Field" means graduates who beginning within six months after a student completes the applicable educational program are gainfully employed, whose employment has been reported, and for whom the institution has documented verification of employment. For occupations for which the state requires passing an examination, the six months period begins after the announcement of the examination results for the first examination available after a student completes an applicable educational program.
- "Placement Rate Employed in the Field" is calculated by dividing the number of graduates gainfully employed in the field by the number of graduates available for employment.
- "Number of Graduates Taking Exam" is the number of graduates who took the first available exam in the reported calendar year.

- "First Available Exam Date" is the date for the first available exam after a student completed a program.
- "Passage Rate" is calculated by dividing the number of graduates who passed the exam by the number of graduates who took the reported licensing exam.
- "Number Who Passed First Available Exam" is the number of graduates who took and passed the first available licensing exam after completing the program.
- "Salary" is as reported by graduate or graduate's employer.
- "No Salary Information Reported" is the number of graduates for whom, after making reasonable attempts, the school was not able to obtain salary information.

#### STUDENT'S RIGHT TO CANCEL

Student has the right to cancel and obtain a refund of charges paid through attendance at the first class session, or the seventh day after enrollment, whichever is later.

**Refund policy:** Students who have completed 60% or less of the period of attendance shall be issued a pro rata refund as follows: Students who cancel after the first day of class will be refunded 75% of tuition. Students who have completed more than 60% of class (After Class Day 2) will not receive a refund.

Notice of cancellation must be in writing. Withdrawal may be effectuated by the student's written notice or by the student's conduct, including, but not necessarily limited to, a student's lack of attendance.

If student has received federal student financial aid funds, the student is entitled to a refund of moneys not paid from federal student financial aid program funds.

To request a refund, please contact the following:

Sales Department

Email: <a href="mailto:sales@socal-emt-fire-training.com">sales@socal-emt-fire-training.com</a> (emails are responded to within 24 hours)

Please include in your email students name, date of enrollment and reason for requesting a refund. Refunds will be submitted within 45 days of receipt of refund request.



#### **School Performance Fact Sheet**

2016 & 2017 Calendar Years \*
48 Hours of EMT Continuing Education
(Program Length: 48 hours)

#### **On-Time Completion Rates**

\* Includes data for the two calendar years prior to reporting.

Calendar Year	Number of Students Who Began the Program	Students Available for Graduation	Number of On-Time Graduates	On-Time Completion Rate
2016	0	0	0	0
2017	0	0	0	0

Student's Initials:	Date:
Initial only after you have	sufficient time to read and understand the information.

### **Job Placement Rates**

\* Includes data for the two calendar years prior to reporting.

Calendar Year	Number of Students Who Began Program	Number of Graduates	Graduates Available for Employment	Graduates Employed in the Field	Placement Rate% Employed in the Field
2016	0	0	0	0	0
2017	0	0	0	0	0

You may obtain from the institution a list of the employment positions determined to be in the field for which a student received education and training. To obtain a list of employment positions contact our information department at info@socal-emt-fire-training.com.

### **Gainfully Employed Categories**

\* Includes data for the two calendar years prior to reporting.

### Part-Time vs. Full-Time Employment

Calendar Year	Graduate Employed in the Field 20-29 Hours Per Week	Graduates Employed in the Field at Least 30 Hours Per Week	Total Graduates Employed in the Field
2016	0	0	0
2017	0	0	0

### **Single Position vs. Concurrent Aggregated Position**

Calendar Year	Graduates Employed in the Field in a Single Position	Graduates Employed in the Field in Concurrent Aggregated Positions	Total Graduates Employed in the Field
2016	0	0	0
2017	0	0	0

## **Self-Employed/Freelance Positions**

Calendar Year	Graduates Employed who are Self-Employed or Working Freelance	Total Graduates Employed in the Field
2016	0	0
2017	0	0

## **Institutional Employment**

Calendar Year	Graduates Employed in the Field who are Employed by the Institution, an Employer Owned by the Institution, or an Employer who Shares Ownership with the Institution	Total Graduates Employed in the Field
2016	0	0
2017	0	0

Student's Initials:	Date:		
Initial only after you	have sufficient time	e to read and understa	and the information.

## **License Examination Passage Rates**

\* Includes data for the two calendar years prior to reporting.

Calendar Year	Number of Graduates in Calendar Year	Number of Graduates Taking Exam	Number Who Passed First Available Exam	Number Who Failed First Available Exam	Passage Rate
2016	0	0	0	0	0
2017	0	0	0	0	0

Licensure examination passage data is not available from the state agency administering the examination. We are unable to collect date from 0 graduates.

Student's Initials: _	Date:		
Initial only after you	u have sufficient time	to read and understand	the information.

### **Salary and Wage Information**

\* Includes data for the two calendar years prior to reporting.

Calendar Year	Graduates Available for Employment	, ,	\$20,001 to \$25,000	\$35,001 to \$40,000	\$40,001 to \$45,000	\$45,001 t \$50,000	
2016	0	0	0	0	0	0	0
2017	0	0	0	0	0	0	0

A list of sources used to substantiate salary disclosures is available from the school. To obtain salary and wage information contact our information department at info@socal-emt-fire-training.com.

Student's Initials	: Date:	
Initial only after y	ou have sufficient time	to read and understand the information.

# **Cost of Education Program**

Total charges for the program for students completing on-time in 2017: \$75.00. Additional charges may be incurred if the program is not completed on-time.

Student's Initials: Date:	
nitial only after you have sufficient time	e to read and understand the information.
<u>Federa</u>	l Student Loan Debt
_	ot eligible for federal student loans. This institution does a criteria that would allow its students to participate in
Student's Initials: Date: nitial only after you have sufficient time	to read and understand the information.
nformation you may have relating to comp	Private Postsecondary Education. Regardless of any letion rates, placement rates, starting salaries, or licensens the information as calculated pursuant to state law.
answered by the institution may be directed	ng this fact sheet that have not been satisfactorily d to the Bureau for Private Postsecondary Education at: 5798-0818, <a href="www.bppe.ca.gov">www.bppe.ca.gov</a> , P: 888.370.7589 or
	rformance Fact Sheet. The School Performance Fact school official prior to signing an enrollment agreement.
Student Name - Print	
Student Signature	Date
School Official	Date

\* = This program is new. Therefore, the number of students who graduate, the number of students who are placed, or the starting salary you can earn after finishing the educational program are unknown at this time. Information regarding general salary and placement statistics may be available from government sources or from the institution, but is not equivalent to actual performance data. This program was approved by the Bureau on 10/11/2017. As of 01/01/2020, two full years of data for this program will be available.

#### **Definitions**

- "Number of Students Who Began the Program" means the number of students who began a
  program who were scheduled to complete the program within 100% of the published program
  length within the reporting calendar year and excludes all students who cancelled during the
  cancellation period.
- "Students Available for Graduation" is the number of students who began the program minus the number of students who have died, been incarcerated, or been called to active military duty.
- "Number of On-time Graduates" is the number of students who completed the program within 100% of the published program length within the reporting calendar year.
- "On-time Completion Rate" is the number of on-time graduates divided by the number of students available for graduation.
- "150% Graduates" is the number of students who completed the program within 150% of the program length (includes on-time graduates).
- "150% Completion Rate" is the number of students who completed the program in the reported calendar year within 150% of the published program length, including on-time graduates, divided by the number of students available for graduation.
- "Graduates Available for Employment" means the number of graduates minus the number of graduates unavailable for employment.
- "Graduates Unavailable for Employment" means the graduates who, after graduation, die, become incarcerated, are called to active military duty, are international students that leave the United States or do not have a visa allowing employment in the United States, or are continuing their education in an accredited or bureau-approved postsecondary institution.
- "Graduates Employed in the Field" means graduates who beginning within six months after a student completes the applicable educational program are gainfully employed, whose employment has been reported, and for whom the institution has documented verification of employment. For occupations for which the state requires passing an examination, the six months period begins after the announcement of the examination results for the first examination available after a student completes an applicable educational program.
- "Placement Rate Employed in the Field" is calculated by dividing the number of graduates gainfully employed in the field by the number of graduates available for employment.
- "Number of Graduates Taking Exam" is the number of graduates who took the first available exam in the reported calendar year.

- "First Available Exam Date" is the date for the first available exam after a student completed a program.
- "Passage Rate" is calculated by dividing the number of graduates who passed the exam by the number of graduates who took the reported licensing exam.
- "Number Who Passed First Available Exam" is the number of graduates who took and passed the first available licensing exam after completing the program.
- "Salary" is as reported by graduate or graduate's employer.
- "No Salary Information Reported" is the number of graduates for whom, after making reasonable attempts, the school was not able to obtain salary information.

#### STUDENT'S RIGHT TO CANCEL

Student has the right to cancel and obtain a refund of charges paid through attendance at the first class session, or the seventh day after enrollment, whichever is later.

**Refund policy:** Students who have completed 60% or less of the period of attendance shall be issued a pro rata refund as follows: Students who cancel after the first day of class will be refunded 75% of tuition. Students who have completed more than 60% of class (After Class Day 2) will not receive a refund.

Notice of cancellation must be in writing. Withdrawal may be effectuated by the student's written notice or by the student's conduct, including, but not necessarily limited to, a student's lack of attendance.

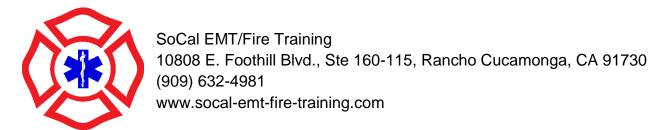
If student has received federal student financial aid funds, the student is entitled to a refund of moneys not paid from federal student financial aid program funds.

To request a refund, please contact the following:

Sales Department

Email: <a href="mailto:sales@socal-emt-fire-training.com">sales@socal-emt-fire-training.com</a> (emails are responded to within 24 hours)

Please include in your email students name, date of enrollment and reason for requesting a refund. Refunds will be submitted within 45 days of receipt of refund request.



### **School Performance Fact Sheet**

2016 & 2017 Calendar Years \*
72 Hours of EMT Continuing Education
(Program Length: 72 hours)

#### **On-Time Completion Rates**

\* Includes data for the two calendar years prior to reporting.

Calendar Year	Number of Students Who Began the Program	Students Available for Graduation	Number of On-Time Graduates	On-Time Completion Rate
2016	0	0	0	0
2017	0	0	0	0

Student's Ini	tials:	Date:
Initial only at	fter you have su	ifficient time to read and understand the information.

### **Job Placement Rates**

\* Includes data for the two calendar years prior to reporting.

Calendar Year	Number of Students Who Began Program	Number of Graduates	Graduates Available for Employment	Graduates Employed in the Field	Placement Rate% Employed in the Field
2016	0	0	0	0	0
2017	0	0	0	0	0

You may obtain from the institution a list of the employment positions determined to be in the field for which a student received education and training. To obtain a list of employment positions contact our information department at info@socal-emt-fire-training.com.

### **Gainfully Employed Categories**

\* Includes data for the two calendar years prior to reporting.

### Part-Time vs. Full-Time Employment

Calendar Year	Graduate Employed in the Field 20-29 Hours Per Week	Graduates Employed in the Field at Least 30 Hours Per Week	Total Graduates Employed in the Field
2016	0	0	0
2017	0	0	0

### **Single Position vs. Concurrent Aggregated Position**

Calendar Year	Graduates Employed in the Field in a Single Position	Graduates Employed in the Field in Concurrent Aggregated Positions	Total Graduates Employed in the Field
2016	0	0	0
2017	0	0	0

## **Self-Employed/Freelance Positions**

Calendar Year	Graduates Employed who are Self-Employed or Working Freelance	Total Graduates Employed in the Field
2016	0	0
2017	0	0

## **Institutional Employment**

Calendar Year	Graduates Employed in the Field who are Employed by the Institution, an Employer Owned by the Institution, or an Employer who Shares Ownership with the Institution	Total Graduates Employed in the Field
2016	0	0
2017	0	0

Student's Initials:	Date:		
Initial only after you	have sufficient time	e to read and understa	and the information.

## **License Examination Passage Rates**

\* Includes data for the two calendar years prior to reporting.

Calendar Year	Number of Graduates in Calendar Year	Number of Graduates Taking Exam	Number Who Passed First Available Exam	Number Who Failed First Available Exam	Passage Rate
2016	0	0	0	0	0
2017	0	0	0	0	0

Licensure examination passage data is not available from the state agency administering the examination. We are unable to collect date from 0 graduates.

Student's Initials: _	Date:		
Initial only after you	u have sufficient time	to read and understand	the information.

### **Salary and Wage Information**

\* Includes data for the two calendar years prior to reporting.

Calendar Year	Graduates Available for Employment	, ,	\$20,001 to \$25,000	\$35,001 to \$40,000	\$40,001 to \$45,000	\$45,001 t \$50,000	
2016	0	0	0	0	0	0	0
2017	0	0	0	0	0	0	0

A list of sources used to substantiate salary disclosures is available from the school. To obtain salary and wage information contact our information department at info@socal-emt-fire-training.com.

Student's Initials	: Date:	
Initial only after y	ou have sufficient time	to read and understand the information.

## **Cost of Education Program**

Total charges for the program for students completing on-time in 2017: \$100.00. Additional charges may be incurred if the program is not completed on-time.

Student's Initials: Date: _	
nitial only after you have sufficient	time to read and understand the information.
Fee	deral Student Loan Debt
_	are not eligible for federal student loans. This institution does cation criteria that would allow its students to participate in
Student's Initials: Date: _ nitial only after you have sufficient	time to read and understand the information.
nformation you may have relating to o	of for Private Postsecondary Education. Regardless of any completion rates, placement rates, starting salaries, or license contains the information as calculated pursuant to state law.
answered by the institution may be dir	garding this fact sheet that have not been satisfactorily rected to the Bureau for Private Postsecondary Education at: CA 95798-0818, <a href="https://www.bppe.ca.gov">www.bppe.ca.gov</a> , P: 888.370.7589 or
	ol Performance Fact Sheet. The School Performance Fact ith a school official prior to signing an enrollment agreement.
Student Name - Print	
Student Signature	Date
School Official	 Date

\* = This program is new. Therefore, the number of students who graduate, the number of students who are placed, or the starting salary you can earn after finishing the educational program are unknown at this time. Information regarding general salary and placement statistics may be available from government sources or from the institution, but is not equivalent to actual performance data. This program was approved by the Bureau on 10/11/2017. As of 01/01/2020, two full years of data for this program will be available.

#### **Definitions**

- "Number of Students Who Began the Program" means the number of students who began a
  program who were scheduled to complete the program within 100% of the published program
  length within the reporting calendar year and excludes all students who cancelled during the
  cancellation period.
- "Students Available for Graduation" is the number of students who began the program minus the number of students who have died, been incarcerated, or been called to active military duty.
- "Number of On-time Graduates" is the number of students who completed the program within 100% of the published program length within the reporting calendar year.
- "On-time Completion Rate" is the number of on-time graduates divided by the number of students available for graduation.
- "150% Graduates" is the number of students who completed the program within 150% of the program length (includes on-time graduates).
- "150% Completion Rate" is the number of students who completed the program in the reported calendar year within 150% of the published program length, including on-time graduates, divided by the number of students available for graduation.
- "Graduates Available for Employment" means the number of graduates minus the number of graduates unavailable for employment.
- "Graduates Unavailable for Employment" means the graduates who, after graduation, die, become incarcerated, are called to active military duty, are international students that leave the United States or do not have a visa allowing employment in the United States, or are continuing their education in an accredited or bureau-approved postsecondary institution.
- "Graduates Employed in the Field" means graduates who beginning within six months after a student completes the applicable educational program are gainfully employed, whose employment has been reported, and for whom the institution has documented verification of employment. For occupations for which the state requires passing an examination, the six months period begins after the announcement of the examination results for the first examination available after a student completes an applicable educational program.
- "Placement Rate Employed in the Field" is calculated by dividing the number of graduates gainfully employed in the field by the number of graduates available for employment.
- "Number of Graduates Taking Exam" is the number of graduates who took the first available exam in the reported calendar year.

- "First Available Exam Date" is the date for the first available exam after a student completed a program.
- "Passage Rate" is calculated by dividing the number of graduates who passed the exam by the number of graduates who took the reported licensing exam.
- "Number Who Passed First Available Exam" is the number of graduates who took and passed the first available licensing exam after completing the program.
- "Salary" is as reported by graduate or graduate's employer.
- "No Salary Information Reported" is the number of graduates for whom, after making reasonable attempts, the school was not able to obtain salary information.

#### STUDENT'S RIGHT TO CANCEL

Student has the right to cancel and obtain a refund of charges paid through attendance at the first class session, or the seventh day after enrollment, whichever is later.

**Refund policy:** Students who have completed 60% or less of the period of attendance shall be issued a pro rata refund as follows: Students who cancel after the first day of class will be refunded 75% of tuition. Students who have completed more than 60% of class (After Class Day 2) will not receive a refund.

Notice of cancellation must be in writing. Withdrawal may be effectuated by the student's written notice or by the student's conduct, including, but not necessarily limited to, a student's lack of attendance.


If student has received federal student financial aid funds, the student is entitled to a refund of moneys not paid from federal student financial aid program funds.

To request a refund, please contact the following:

Sales Department

Email: <a href="mailto:sales@socal-emt-fire-training.com">sales@socal-emt-fire-training.com</a> (emails are responded to within 24 hours)

Please include in your email students name, date of enrollment and reason for requesting a refund. Refunds will be submitted within 45 days of receipt



### **School Performance Fact Sheet**

2016 & 2017 Calendar Years \*

Medical Unit Leader S-359
(Program Length: 3 days, 8:00 am to 5:00 pm)

#### **On-Time Completion Rates**

\* Includes data for the two calendar years prior to reporting.

Calendar Year	Number of Students Who Began the Program	Students Available for Graduation	Number of On-Time Graduates	On-Time Completion Rate
2016	0	0	0	0
2017	0	0	0	0

Student's Initia	als:	Date:
Initial only after	er you have su	ufficient time to read and understand the information.

#### **Job Placement Rates**

\* Includes data for the two calendar years prior to reporting.

Calendar Year	Number of Students Who Began Program	Number of Graduates	Graduates Available for Employment	Graduates Employed in the Field	Placement Rate% Employed in the Field
2016	0	0	0	0	0
2017	0	0	0	0	0

You may obtain from the institution a list of the employment positions determined to be in the field for which a student received education and training. To obtain a list of employment positions contact our information department at info@socal-emt-fire-training.com.

### **Gainfully Employed Categories**

\* Includes data for the two calendar years prior to reporting.

### Part-Time vs. Full-Time Employment

Calendar Year	Graduate Employed in the Field 20-29 Hours Per Week	Graduates Employed in the Field at Least 30 Hours Per Week	Total Graduates Employed in the Field
2016	0	0	0
2017	0	0	0

#### **Single Position vs. Concurrent Aggregated Position**

Calendar Year	Graduates Employed in the Field in a Single Position	Graduates Employed in the Field in Concurrent Aggregated Positions	Total Graduates Employed in the Field
2016	0	0	0
2017	0	0	0

## **Self-Employed/Freelance Positions**

Calendar Year	Graduates Employed who are Self-Employed or Working Freelance	Total Graduates Employed in the Field
2016	0	0
2017	0	0

## **Institutional Employment**

Calendar Year	Graduates Employed in the Field who are Employed by the Institution, an Employer Owned by the Institution, or an Employer who Shares Ownership with the Institution	Total Graduates Employed in the Field
2016	0	0
2017	0	0

Student's Initials:	Date:		
Initial only after you	have sufficient time	e to read and understa	and the information.

## **License Examination Passage Rates**

\* Includes data for the two calendar years prior to reporting.

Calendar Year	Number of Graduates in Calendar Year	Number of Graduates Taking Exam	Number Who Passed First Available Exam	Number Who Failed First Available Exam	Passage Rate
2016	0	0	0	0	0
2017	0	0	0	0	0

Licensure examination passage data is not available from the state agency administering the examination. We are unable to collect date from 0 graduates.

Student's Initials: _	Date:	
Initial only after you	u have sufficient time to	o read and understand the information.

## **Salary and Wage Information**

\* Includes data for the two calendar years prior to reporting.

Calendar Year	Graduates Available for Employment	Graduates Employed in Field	\$20,001 to \$25,000	\$35,001 to \$40,000	\$40,001 to \$45,000		,
2016	0	0	0	0	0	0	0
2017	0	0	0	0	0	0	0

A list of sources used to substantiate salary disclosures is available from the school. To obtain salary and wage information contact our information department at info@socal-emt-fire-training.com.

Student's Initials:	Date:			
Initial only after you ha	ave sufficient tim	e to read and ເ	inderstand th	e information.

## **Cost of Education Program**

Total charges for the program for students completing on-time in 2017: \$350.00. Additional charges may be incurred if the program is not completed on-time.

Student's Initials: Date:	e to read and understand the information.
	al Student Loan Debt
	not eligible for federal student loans. This institution does n criteria that would allow its students to participate in
Student's Initials: Date: nitial only after you have sufficient time	e to read and understand the information.
nformation you may have relating to comp	Private Postsecondary Education. Regardless of any eletion rates, placement rates, starting salaries, or license his the information as calculated pursuant to state law.
answered by the institution may be directed	ng this fact sheet that have not been satisfactorily d to the Bureau for Private Postsecondary Education at: 95798-0818, <a href="https://www.bppe.ca.gov">www.bppe.ca.gov</a> , P: 888.370.7589 or
	erformance Fact Sheet. The School Performance Fact school official prior to signing an enrollment agreement.
	_
Student Name - Print	
Student Signature	Date
School Official	

\* = This program is new. Therefore, the number of students who graduate, the number of students who are placed, or the starting salary you can earn after finishing the educational program are unknown at this time. Information regarding general salary and placement statistics may be available from government sources or from the institution, but is not equivalent to actual performance data. This program was approved by the Bureau on 10/11/2017. As of 01/01/2020, two full years of data for this program will be available.

#### **Definitions**

- "Number of Students Who Began the Program" means the number of students who began a
  program who were scheduled to complete the program within 100% of the published program
  length within the reporting calendar year and excludes all students who cancelled during the
  cancellation period.
- "Students Available for Graduation" is the number of students who began the program minus the number of students who have died, been incarcerated, or been called to active military duty.
- "Number of On-time Graduates" is the number of students who completed the program within 100% of the published program length within the reporting calendar year.
- "On-time Completion Rate" is the number of on-time graduates divided by the number of students available for graduation.
- "150% Graduates" is the number of students who completed the program within 150% of the program length (includes on-time graduates).
- "150% Completion Rate" is the number of students who completed the program in the reported calendar year within 150% of the published program length, including on-time graduates, divided by the number of students available for graduation.
- "Graduates Available for Employment" means the number of graduates minus the number of graduates unavailable for employment.
- "Graduates Unavailable for Employment" means the graduates who, after graduation, die, become incarcerated, are called to active military duty, are international students that leave the United States or do not have a visa allowing employment in the United States, or are continuing their education in an accredited or bureau-approved postsecondary institution.
- "Graduates Employed in the Field" means graduates who beginning within six months after a
  student completes the applicable educational program are gainfully employed, whose
  employment has been reported, and for whom the institution has documented verification of
  employment. For occupations for which the state requires passing an examination, the six
  months period begins after the announcement of the examination results for the first
  examination available after a student completes an applicable educational program.
- "Placement Rate Employed in the Field" is calculated by dividing the number of graduates gainfully employed in the field by the number of graduates available for employment.
- "Number of Graduates Taking Exam" is the number of graduates who took the first available exam in the reported calendar year.

- "First Available Exam Date" is the date for the first available exam after a student completed a program.
- "Passage Rate" is calculated by dividing the number of graduates who passed the exam by the number of graduates who took the reported licensing exam.
- "Number Who Passed First Available Exam" is the number of graduates who took and passed the first available licensing exam after completing the program.
- "Salary" is as reported by graduate or graduate's employer.
- "No Salary Information Reported" is the number of graduates for whom, after making reasonable attempts, the school was not able to obtain salary information.

### STUDENT'S RIGHT TO CANCEL

Student has the right to cancel and obtain a refund of charges paid through attendance at the first class session, or the seventh day after enrollment, whichever is later.

Students who have completed 60% or less of the period of attendance shall be issued a pro rata refund as follows: Students who cancel after the first day of class will be refunded 75% of tuition. Students who have completed more than 60% of class (After Class Day 2) will not receive a refund.

Notice of cancellation must be in writing. Withdrawal may be effectuated by the student's written notice or by the student's conduct, including, but not necessarily limited to, a student's lack of attendance.

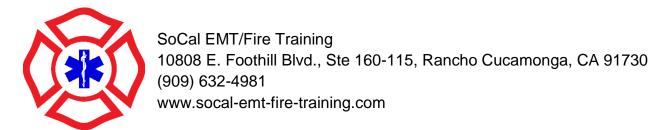
If student has received federal student financial aid funds, the student is entitled to a refund of moneys not paid from federal student financial aid program funds.

To request a refund, please contact the following:

Sales Department

Email: <a href="mailto:sales@socal-emt-fire-training.com">sales@socal-emt-fire-training.com</a> (emails are responded to within 24 hours)

Please include in your email students name, date of enrollment and reason for requesting a refund. Refunds will be submitted within 45 days of receipt of refund request.



### **School Performance Fact Sheet**

2016 & 2017 Calendar Years \*
Psychomotor Exam Only
(Program Length: approximately 1 hour)

#### **On-Time Completion Rates**

\* Includes data for the two calendar years prior to reporting.

Calendar Year	Number of Students Who Began the Program	Students Available for Graduation	Number of On-Time Graduates	On-Time Completion Rate
2016	0	0	0	0
2017	0	0	0	0

Student's In	itials:	Date:
Initial only a	ıfter you have sı	Ifficient time to read and understand the information.

### **Job Placement Rates**

\* Includes data for the two calendar years prior to reporting.

Calendar Year	Number of Students Who Began Program	Number of Graduates	Graduates Available for Employment	Graduates Employed in the Field	Placement Rate% Employed in the Field
2016	0	0	0	0	0
2017	0	0	0	0	0

You may obtain from the institution a list of the employment positions determined to be in the field for which a student received education and training. To obtain a list of employment positions contact our information department at info@socal-emt-fire-training.com.

### **Gainfully Employed Categories**

\* Includes data for the two calendar years prior to reporting.

### Part-Time vs. Full-Time Employment

Calendar Year	Graduate Employed in the Field 20-29 Hours Per Week	Graduates Employed in the Field at Least 30 Hours Per Week	Total Graduates Employed in the Field
2016	0	0	0
2017	0	0	0

### **Single Position vs. Concurrent Aggregated Position**

Calendar Year	Graduates Employed in the Field in a Single Position	Graduates Employed in the Field in Concurrent Aggregated Positions	Total Graduates Employed in the Field
2016	0	0	0
2017	0	0	0

## **Self-Employed/Freelance Positions**

Calendar Year	Graduates Employed who are Self-Employed or Working Freelance	Total Graduates Employed in the Field
2016	0	0
2017	0	0

## **Institutional Employment**

Calendar Year	Graduates Employed in the Field who are Employed by the Institution, an Employer Owned by the Institution, or an Employer who Shares Ownership with the Institution	Total Graduates Employed in the Field
2016	0	0
2017	0	0

Student's Initials:	_ Date:
Initial only after you have s	sufficient time to read and understand the information.

## **License Examination Passage Rates**

\* Includes data for the two calendar years prior to reporting.

Calendar Year	Number of Graduates in Calendar Year	Number of Graduates Taking Exam	Number Who Passed First Available Exam	Number Who Failed First Available Exam	Passage Rate
2016	0	0	0	0	0
2017	0	0	0	0	0

Licensure examination passage data is not available from the state agency administering the examination. We are unable to collect date from 0 graduates.

Student's Initials: _	Date:		
Initial only after you	u have sufficient time	to read and understand	the information.

### **Salary and Wage Information**

\* Includes data for the two calendar years prior to reporting.

Calendar Year	Graduates Available for Employment	, ,	\$20,001 to \$25,000	\$35,001 to \$40,000	\$40,001 to \$45,000	\$45,001 t \$50,000	
2016	0	0	0	0	0	0	0
2017	0	0	0	0	0	0	0

A list of sources used to substantiate salary disclosures is available from the school. To obtain salary and wage information contact our information department at info@socal-emt-fire-training.com.

Student's Initials	: Date:	
Initial only after y	ou have sufficient time	to read and understand the information.

# **Cost of Education Program**

Total charges for the program for students completing on-time in 2017: \$75.00. Additional charges may be incurred if the program is not completed on-time.

Student's Initials: Date: nitial only after you have sufficient time to	
Federal Student Loan Debt	
	eligible for federal student loans. This institution does criteria that would allow its students to participate in
Student's Initials: Date: nitial only after you have sufficient time to	
nformation you may have relating to complet	vate Postsecondary Education. Regardless of any tion rates, placement rates, starting salaries, or license the information as calculated pursuant to state law.
answered by the institution may be directed t	this fact sheet that have not been satisfactorily to the Bureau for Private Postsecondary Education at: 798-0818, <a href="https://www.bppe.ca.gov">www.bppe.ca.gov</a> , P: 888.370.7589 or
	ormance Fact Sheet. The School Performance Fact shool official prior to signing an enrollment agreement.
Student Name - Print	
Student Signature	Date
School Official	Date

\* = This program is new. Therefore, the number of students who graduate, the number of students who are placed, or the starting salary you can earn after finishing the educational program are unknown at this time. Information regarding general salary and placement statistics may be available from government sources or from the institution, but is not equivalent to actual performance data. This program was approved by the Bureau on 10/11/2017. As of 01/01/2020, two full years of data for this program will be available.

#### **Definitions**

- "Number of Students Who Began the Program" means the number of students who began a
  program who were scheduled to complete the program within 100% of the published program
  length within the reporting calendar year and excludes all students who cancelled during the
  cancellation period.
- "Students Available for Graduation" is the number of students who began the program minus the number of students who have died, been incarcerated, or been called to active military duty.
- "Number of On-time Graduates" is the number of students who completed the program within 100% of the published program length within the reporting calendar year.
- "On-time Completion Rate" is the number of on-time graduates divided by the number of students available for graduation.
- "150% Graduates" is the number of students who completed the program within 150% of the program length (includes on-time graduates).
- "150% Completion Rate" is the number of students who completed the program in the reported calendar year within 150% of the published program length, including on-time graduates, divided by the number of students available for graduation.
- "Graduates Available for Employment" means the number of graduates minus the number of graduates unavailable for employment.
- "Graduates Unavailable for Employment" means the graduates who, after graduation, die, become incarcerated, are called to active military duty, are international students that leave the United States or do not have a visa allowing employment in the United States, or are continuing their education in an accredited or bureau-approved postsecondary institution.
- "Graduates Employed in the Field" means graduates who beginning within six months after a
  student completes the applicable educational program are gainfully employed, whose
  employment has been reported, and for whom the institution has documented verification of
  employment. For occupations for which the state requires passing an examination, the six
  months period begins after the announcement of the examination results for the first
  examination available after a student completes an applicable educational program.
- "Placement Rate Employed in the Field" is calculated by dividing the number of graduates gainfully employed in the field by the number of graduates available for employment.
- "Number of Graduates Taking Exam" is the number of graduates who took the first available exam in the reported calendar year.

- "First Available Exam Date" is the date for the first available exam after a student completed a program.
- "Passage Rate" is calculated by dividing the number of graduates who passed the exam by the number of graduates who took the reported licensing exam.
- "Number Who Passed First Available Exam" is the number of graduates who took and passed the first available licensing exam after completing the program.
- "Salary" is as reported by graduate or graduate's employer.
- "No Salary Information Reported" is the number of graduates for whom, after making reasonable attempts, the school was not able to obtain salary information.

#### STUDENT'S RIGHT TO CANCEL

Student has the right to cancel and obtain a refund of charges paid through attendance at the first class session, or the seventh day after enrollment, whichever is later.

**Refund policy:** Students who have completed 60% or less of the period of attendance shall be issued a pro rata refund. Students who attend first day of class will not receive a refund.

Notice of cancellation must be in writing. Withdrawal may be effectuated by the student's written notice or by the student's conduct, including, but not necessarily limited to, a student's lack of attendance.

If student has received federal student financial aid funds, the student is entitled to a refund of moneys not paid from federal student financial aid program funds.

To request a refund, please contact the following:

Sales Department

Email: sales@socal-emt-fire-training.com (emails are responded to within 24 hours)

Please include in your email students name, date of enrollment and reason for requesting a refund. Refunds will be submitted within 45 days of receipt of refund request.